

In North Dakota, postsecondary learning builds the talent that helps us rise

# **North Dakota**

he need to increase postsecondary attainment — the number of Americans who hold degrees and other high-quality credentials — has never been clearer. State leaders are responding to the growing global demand for talent by setting goals and enacting policies to increase attainment. Like Lumina Foundation, states have come to understand the scope of the effort required. Much is left to be done, but real progress is being made through the efforts of those who are committed to assuring that millions more Americans benefit from postsecondary education.

Lumina began reporting the attainment rate (associate degree and higher) in 2008. That year, the rate in North Dakota stood at 45.2 percent. In 2014, the most recent year for which data are available, the rate was again 45.2 percent.

However, the degree attainment rate doesn't tell the whole story. Lumina has always said that other postsecondary credentials — including certificates and certifications — should count toward national and state goals for attainment, with one important caveat. To count, non-degree credentials should be of high quality, which we define as having clear and transparent learning outcomes leading to further education and employment.

This year, for the first time, we have nationally representative data on the number of Americans who hold high-quality postsecondary certificates; we now feel confident we can count these credentials toward attainment goals. In states, we are able to use estimates from the Georgetown University Center on Education and the Workforce on the number of residents who hold high-quality certificates as their highest earned credential. In North Dakota, 2 percent of residents between the ages of 25 and 64 hold a high-quality certificate. This brings the state's overall postsecondary attainment rate to 47.2 percent.

As the data in this report make clear, increasing overall attainment is not the only challenge North Dakota faces. There are also significant gaps in attainment that must be closed. While current systems work very well for many students, more postsecondary credentials must be earned by Americans who, by definition, are *post-traditional* learners. Compared with current students, they will be older; more will be African-American, Hispanic and Native American; and they will have lower incomes. Most will be first-generation students. The data in this report show the extent of the attainment gaps in North Dakota by race and ethnicity.

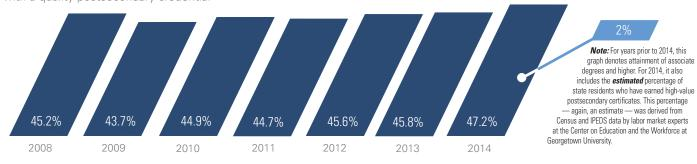
To date, 26 states have responded to the need to increase attainment by setting state attainment goals that meet Lumina's criteria for rigor and efficacy (i.e., the goal is quantifiable, challenging, long term, addresses gaps, and is in statute and/or a strategic plan). Our analysis shows that North Dakota has not set a goal that meets Lumina's criteria; we urge state leaders to do so.

There is much more that states can do to increase attainment. It begins with assuring that all prospective students, including working adults, have access to affordable programs that lead to quality credentials. State policies such as outcomes-based funding can encourage colleges and universities to direct resources to approaches that increase student success. States can also help assure that students get full recognition for *all* of their learning — whether it was obtained in an institution, in the military or on the job — and can apply it to further education and credentials.

Lumina is working with state leaders from around the nation to expand postsecondary opportunity and success. More information on that work, including our full state policy agenda and additional data, is available on Lumina's Strategy Labs website (http://strategylabs.luminafoundation.org/).

### Tracking the trend

Percentage of the state's working-age population (25-64) with a quality postsecondary credential



#### Levels of education for North Dakota residents, ages 25-64

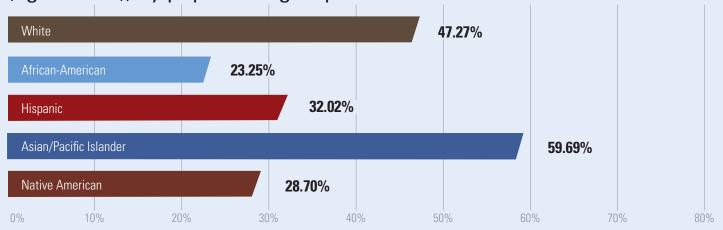


Source: U.S. Census Bureau, 2014 American Community Survey

Estimated attainment of certificates:

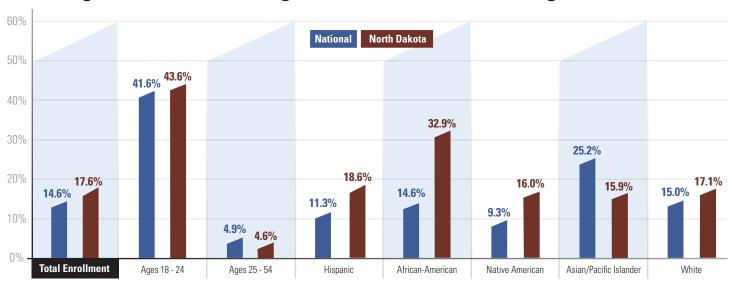
Note: The accompanying pie chart does not account for residents who have earned high-value postsecondary certificates. The percentage above – admittedly, an estimate – aims to fill that gap. To calculate this percentage, labor market experts at the Georgetown University Center on Education and the Workforce used Survey of Income Program Participation 2008 Wave 12 data (2012) and data from the Integrated Postsecondary Education Data System (IPEDS) 2014.

### Degree-attainment rates among North Dakota residents (ages 25-64), by population group



Source: U.S. Census Bureau, 2012, 2013, and 2014 American Community Survey One-Year PUMS Files

### College enrollment among North Dakota residents, ages 18-54



**Source:** U.S. Census Bureau, 2014 American Community Survey One-Year Public Use Microdata Sample **Note:** These percentages reflect the enrollment of non-degree-holding students, ages 18-54, at public and private, two-year and four-year postsecondary institutions

## Percentage of North Dakota residents (ages 25-64) with at least an associate degree, by county

Adams	36.78	Cavalier	46.09	Grant	36.92	McLean	38.35	Ransom	35.91	Steele	37.34
Barnes	41.18	Dickey	44.58	Griggs	36.02	Mercer	43.19	Renville	36.07	Stutsman	35.87
Benson	31.16	Divide	43.30	Hettinger	32.14	Morton	44.75	Richland	45.54	Towner	40.07
Billings	37.60	Dunn	33.76	Kidder	39.13	Mountrail	34.29	Rolette	37.95	Traill	48.02
Bottineau	35.76	Eddy	42.46	LaMoure	43.83	Nelson	46.24	Sargent	42.79	Walsh	35.23
Bowman	39.50	Emmons	36.55	Logan	32.01	Oliver	37.81	Sheridan	36.04	Ward	40.01
Burke	32.19	Foster	40.22	McHenry	27.54	Pembina	33.46	Sioux	32.94	Wells	38.85
Burleigh	53.22	Golden Valley	40.14	McIntosh	40.65	Pierce	35.84	Slope	42.38	Williams	37.31
Cass	54.98	Grand Forks	48.48	McKenzie	34.76	Ramsey	43.35	Stark	40.31		

**Source:** U.S. Census Bureau, 2010-14 American Community Survey 5-Year Estimates



Lumina Foundation is an independent, private foundation committed to increasing the proportion of Americans with degrees, certificates and other high-quality credentials to 60 percent by 2025. Lumina's outcomes-based approach focuses on helping to design and build an equitable, accessible, responsive and accountable higher education system while fostering a national sense of urgency for action to achieve Goal 2025.