# HIGH STAKES FOR HIGH SCHOOLERS: STATE ACCOUNTABILITY IN THE AGE OF ESSA

By Michael J. Petrilli, David Griffith, and Brandon L. Wright

> Foreword by Chester E. Finn, Jr.





The Thomas B. Fordham Institute promotes educational excellence for every child in America via quality research, analysis, and commentary, as well as advocacy and exemplary charter school authorizing in Ohio. It is affiliated with the Thomas B. Fordham Foundation, and this publication is a joint project of the Foundation and the Institute. For further information, please visit our website at www.edexcellence.net. The Institute is neither connected with nor sponsored by Fordham University.

# CONTENTS

Foreword	4
Executive Summary	7
INTRODUCTION	10
Метнодя	12
Results	14
CLOSING THOUGHTS	21
Endnotes	22
INDEX OF PROFILES	23

## Foreword

#### By Chester E. Finn, Jr.

Eleven weeks back, those of us at the Fordham Institute reported that current accountability systems in most states give primary and middle school educators scant reason to attend to the learning of high-achieving youngsters—which is to say, those systems generally fail to create incentives, rewards, or even transparency regarding the learning gains that schools are producing for students who have already crossed the proficiency threshold.

We coupled that bleak finding with a reminder that the new federal Every Student Succeeds Act (ESSA) creates a rare opportunity for state leaders to rethink their accountability systems and thereby set matters right.

Now we're back with a similar appraisal of state accountability regimes as they affect high schools. This one isn't quite as gloomy, as we find more states paying attention to high achievers in the upper grades—and the structure of high school is more amenable to such attention, given the scope it affords for acceleration of various kinds.

Not as gloomy, no, but not exactly rosy, as we can identify just four states that are doing it well today (Georgia, Ohio, Pennsylvania, and Texas) and four more (Alabama, Idaho, Louisiana, and New York) that are clearly moving in the right direction based on their recently released plans for holding schools accountable under ESSA.

As we found in the earlier grades, most states' accountability systems for high schools lean heavily on proficiency rates measuring the proportion of students who reach the proficient level on state tests. That's not a great metric for school quality in the first place, considering how closely it correlates to student demographics and prior achievement rather than illumining the school's true effectiveness as a learning engine. But it's doubly lacking with respect to high achievers, as it signals to schools that those kids—who were already proficient on the first day of the school year—"aren't your problem." Why sweat teaching them more when the school gets no credit for doing so? (Fortunately for the kids, many rightthinking educators do pay attention to their students' needs and opportunities, not just to state-level ratings and policy machinations.)

Accountability schemes for high schools have also focused heavily on boosting graduation rates. That's an important thing to do but, again, does little for high achievers, nearly all of whom were already on track to graduate. Along the way, we must also note, the push to raise graduation rates has fostered such dubious practices as ersatz "credit-recovery" options for those who didn't take or pass the requisite courses the first time around and who may therefore not get truly equivalent learning, even if they wind up with a diploma.

Nevertheless, we're pleased to report some positive developments. For example, we found twenty-two states giving (or planning to give) high schools some accountability points for helping students earn college credits before graduation via Advanced Placement (AP), dual enrollment, early college, and the International Baccalaureate (IB). Note that we only laud states that focus on the actual attainment of college credit during high school—for instance, rewarding schools where lots of kids pass AP tests (i.e., performance), not where they get a lot more kids simply to enroll in AP courses (i.e., access).

The impulse to get more students, especially poor and minority youngsters, into such advanced options is entirely commendable, but here, too, a worthy goal can have unintended side effects—in this case, by leading to the inclusion of students who aren't actually prepared to succeed in more challenging academic settings. It's not clear from the research literature that sitting in an advanced classroom but not succeeding in the course itself does a student much good. And one must also ask whether such an approach is good for the high-ability kids in those classrooms who truly are prepared to get the most from them. All too often, we sense, those who forfeit some of the benefit of such learning opportunities are themselves from disadvantaged backgrounds, as it is their schools—not the fancy high schools in posh suburbs—that tug hardest to open those classroom doors wider and push kids through them who may (through no fault of their own) not be up to the challenges within.

Again on the mostly positive side, we find thirty-two states that calculate—or intend to calculate—academic growth at the high school level using models that include high achievers. That does not, however, mean that they necessarily give sufficient emphasis to growth versus proficiency.

As is evident from the to-ing and fro-ing in the paragraphs above, the dark clouds we spotted on the high school horizon often have silver linings, just as the fluffy ones carry some threat of gloom. That's simply the state of school accountability in the U.S. today. So yes, we see a positive overall trend, as a number of states begin to upgrade their accountability systems in ways favorable to high achievers. But—as demonstrated by the blunt fact that we can only confer overall high marks on eight states at this time—there is a long way to go.

It's important for America's future that we persevere in that journey, because our track record at the high end of academic achievement at the high school level has been seriously disappointing for far too long. Whatever modest gains we wrought in the early grades in the NCLB era, as gauged by measures such as the National Assessment of Educational Progress (NAEP), twelfth-grade scores have been flatlining for decades, especially at what NAEP terms an advanced level. The same is true of SAT and ACT scores. As for international metrics such as PISA and TIMSS, we're being sorely outclassed by far too many other countries, both in the fraction of our young people who reach the upper ranks on those metrics and in the representation of lower-SES and minority youngsters (save for Asian Americans) among those who do make it.

Getting the accountability system right for high achievers will not, in and of itself, propel us into the top tier of high achievement on a global scale, but it's a key component of such propulsion.

Fortunately, states now have an opportunity to put America's schools on the right path. It will take leadership and courage, however, as naysayers will always insist that any attention given to high achievers is inherently elitist, if not classist or racist. These nattering nabobs of negativity are simply wrong. There are hundreds of thousands of American teenagers ready to work harder, reach higher, and go further, if only we give them the chance. Many are kids of color and come from poor families. They deserve our attention. State accountability systems can send strong signals about who matters. The right answer is everyone—including high achievers.

A word of caution for those who read this report alongside <u>our earlier look at accountability for elementary and middle</u> <u>schools</u>: the ratings we assign to states in the two reports aren't directly comparable because our metric has changed. And both reports arise from surveys of a changing landscape. ESSA is already triggering revisions in some state accountability systems, and the elapsed time between our two surveys has brought some changes. For example, in the eleven weeks since the first report, Idaho, Louisiana, and New York have released new accountability plans that dramatically impact their scores. We hope this new analysis helps to usher in many more such gains.

### ACKNOWLEDGMENTS

This report was made possible through the generous support of Bloomberg Philanthropies, the Lynde and Harry Bradley Foundation, and our sister organization, the Thomas B. Fordham Foundation. We are grateful to interns Daniel Cohen, Kirsten Hinck, Yalanda Lawson, and Andrew Scanlan for their research assistance, to Alyssa Schwenk for her role in disseminating the final product, to Clara Allen for keeping funders abreast of our progress, to Jonathan Lutton for designing our report as well as its graphic accompaniments, and to Pamela Tatz for copy editing. We also thank the many individuals who helped ensure that the information contained in this report was as timely and accurate as possible, including our local respondents and reviewers. We are particularly appreciative of the officials in state departments of education who took the time to review drafts and ensure that we were examining at the most current version of their accountability systems. Any errors are ours alone.

## **EXECUTIVE SUMMARY**

In this report, we examine the extent to which states' current (or planned) accountability systems for high schools attend to the needs of high-achieving students and how these systems might be redesigned under the Every Student Succeeds Act (ESSA) to better serve all students. (<u>Part I</u> of this report examined rating systems for elementary and middle schools.)

In our view, states can and should take four steps to ensure that the needs of high achievers are prioritized under ESSA:

- 1. For the first academic indicator required by ESSA (academic achievement), give high schools incentives for getting more students to an advanced level.
- 2. Use the flexibility provided by ESSA to rate high schools using a true growth model—that is, one that includes the progress of individual students at all achievement levels and not just those who are low-performing or below the "proficient" line.
- 3. When determining summative high school ratings, make growth—across the achievement spectrum—count at least as much as achievement.
- 4. Include an indicator that gives high schools an incentive to help able students earn college credit before they graduate.

Based on these four design features, we rate states' current (or planned) accountability systems using the rubric below and the most recent publicly available information. (See Table ES-1.)

IND	ICATOR	RATING
1.	Does the state rate high schools' academic achievement using a model that gives additional credit for students achieving at an advanced level?	Yes
2.	Does the state rate high schools' growth using a model that includes the progress of all individual students, not just those below the "proficient" line?	Yes
3.	When calculating summative high school ratings, does the state assign at least as much weight to "growth for all students" as it does to achievement?	
4.	Does the state rate high schools' success in helping students earn college credit before graduating via AP, IB, and/or dual-enrollment programs?	Yes No
Tota	l number of stars possible	A maximum of 3 or 4 stars

### TABLE ES-1: RUBRIC FOR RATING HIGH SCHOOL ACCOUNTABILITY SYSTEMS

\* State doesn't calculate summative school ratings

This rubric is the basis for two sets of ratings: one for the thirty-nine states (plus the District of Columbia) that calculate (or intend to calculate) summative school ratings and one for the eleven states that don't (or don't plan to) take this step. (See Tables ES-2 and ES-3.)

#### TABLE ES-2: RESULTS FOR STATES WITHOUT SUMMATIVE SCHOOL RATINGS

***	Idaho, New York, Ohio
★★☆	(None)
****	California, Kansas, New Jersey, Tennessee
***	Maryland, Montana, North Dakota, South Carolina

#### TABLE ES-3: RESULTS FOR STATES WITH SUMMATIVE SCHOOL RATINGS

$\star\star\star\star$	Alabama, Georgia, Louisiana, Pennsylvania, Texas
★★★☆	Arkansas, Colorado, Delaware, Florida, Indiana, Kentucky, Massachusetts, Mississippi, New Mexico
★★☆☆	Alaska, Connecticut, Hawaii, Iowa, Michigan, Minnesota, Missouri, Nevada, Oregon, Washington, West Virginia, Wyoming
****	Arizona, District of Columbia, Nebraska, North Carolina, Oklahoma, Rhode Island, Utah, Wisconsin
**	Illinois, Maine, New Hampshire, South Dakota, Vermont, Virginia

As these ratings suggest, most current (and planned) state accountability systems provide high schools with few incentives to focus on their high-achieving students. In fact, our analysis indicates that just five states with summative school ratings— **Alabama, Georgia, Louisiana, Pennsylvania, and Texas**—and three that lack such ratings—**Idaho, New York, and Ohio** have established (or have plans to create) truly praiseworthy systems.<sup>1</sup>

Our results also highlight the specific areas where states need to improve:

- » Thirty-two states estimate academic growth at the high school level using a model that includes high achievers. Of the eighteen states that fail to do this, eleven don't estimate growth at the high school level and five don't estimate growth at any grade level. The others either fail to rate the schools' growth (Virginia) or use a growth-to-proficiency model that doesn't include high achievers (Oklahoma). Given that student growth is the best way to evaluate schools' impact on student achievement—and the best way to signal that all kids matter—this finding is extremely alarming.
- » Only twenty-one states assign (or plan to assign) at least as much weight to "growth for all students" as they do to achievement when calculating summative high school ratings. Seven states assign some weight to "growth for all students" but not as much as they assign to achievement. And eleven states and the District of Columbia assign no

weight to this measure. (Eleven states don't calculate summative school ratings.) Again, given the importance of growth measures, this finding is very disappointing.

- » Twenty-two states rate (or plan to rate) high schools' success in helping students earn college credit before graduation via AP, IB, and/or dual-enrollment programs. However, at least five of these states (Idaho, Louisiana, New Mexico, New York, and Texas) also rate schools on their participation in advanced coursework, which may create incentives for schools to enroll students who are unprepared for those classes. And two states (Hawaii and Illinois) rate (or plan to rate) schools solely on the number of students who participate in (or pass) advanced classes, which we believe is a mistake.
- » Sixteen states and the District of Columbia rate (or plan to rate) high schools' achievement using an indicator that gives additional credit for students who achieve at an advanced level, such as a performance index.

Unfortunately, regarding this last point, it is unclear from the draft regulations published by the federal Department of Education if such indices will be allowed under ESSA, meaning those seventeen jurisdictions may be required to resume measuring academic achievement via proficiency rates alone. That's a shame, as research suggests that measuring school quality via proficiency rates is a deeply flawed approach that encourages principals and teachers to narrowly focus attention on students performing just above or below the proficiency line.<sup>2</sup>

For this reason, we have one major recommendation for the Department of Education:

#### ALLOW STATES TO RATE ACADEMIC ACHIEVEMENT USING A PERFORMANCE INDEX.

Such an allowance is both consistent with ESSA and in the best interests of students. Rather than once again encouraging schools to focus on "bubble kids" as they did under NCLB, the department's final regulations should allow—or, better yet, encourage—performance metrics that account for the achievement of all students.

### INTRODUCTION

The Every Student Succeeds Act (ESSA) grants states more authority over their school accountability systems than did its predecessor, No Child Left Behind (NCLB). Consequently, states have an opportunity to design school rating systems that improve upon the NCLB model. One of the most important improvements they can make is to ensure that their accountability systems encourage schools to pay attention to all students.

NCLB meant well (as did many state accountability systems put in place before it), but it had a pernicious flaw. Namely, it created strong incentives for schools to focus all their energy on helping low-performing students achieve proficiency and graduate from high school, ignoring the educational needs of high achievers, who were likely to pass state reading and math tests and earn a diploma regardless of what happened in the classroom. This may be why the United States has seen significant achievement growth and much higher graduation rates for its lowest-performing students over the last twenty years but smaller gains for its top students.

Starting in 2011, former secretary of education Arne Duncan offered waivers to states that wanted the flexibility to redesign their accountability systems. In particular, states were allowed to incorporate the use of real student growth measures into their school determinations. Doing so is important for a variety of reasons. First, it's a much fairer way of evaluating schools' impact on student achievement than looking only at proficiency rates, which are strongly correlated with student demographics, family circumstance, and prior achievement. But just as significantly, well-designed growth measures can eliminate the temptation for schools to ignore their high achievers.

ESSA maintains NCLB's requirement that states assess students annually in grades 3–8 and once in high school, as well as the mandate that states adopt accountability systems that lead to ratings for schools. Such systems must include four types of indicators: academic achievement (which can include student growth); high school graduation rates; growth toward English proficiency for English language learners; and at least one other valid, reliable indicator of school quality or student success. Each of the first three academic indicators must carry "substantial" weight and, in the aggregate, count "much more" than the fourth.

Here we examine whether each state's high school accountability system prioritizes high achievers. We do not examine the quality of states' standards, tests, or sanctions for low performance. (See "Important Issues Beyond the Scope of This Analysis.")

Our analysis also illustrates how states can seize the opportunity under ESSA to redesign their high school accountability systems and make high achievers a bigger priority in determining school ratings.

This last point is especially important because many state accountability systems are currently in flux due to recent changes allowed by Elementary and Secondary Education Act (ESEA) waivers, the coming changes driven by ESSA implementation, and the ongoing transition to new, tougher assessments linked to new, tougher standards. States may think we're being premature in evaluating their systems during this time of massive change.

Please understand that our primary objective is to identify the design features of an accountability system that does right by high achievers—which we hope will become the prevailing model now that ESEA is reauthorized and states' testing regimes are becoming stable once again.

### **IMPORTANT ISSUES BEYOND THE SCOPE OF THIS ANALYSIS**

In addition to browsing through this report, we encourage readers to spend time with the Jack Kent Cooke Foundation's annual fifty-state report card on closing the excellence gap, which paints a comprehensive picture of the variety of state policies that can support high-achieving students. After all, the four design features examined here do not encompass everything that states could be doing to encourage schools to serve their high-achieving students well, nor does our analysis capture all of the critical elements of a state accountability system as they pertain to high achievers. Most notably, we do not consider the content standards and tests that states have adopted, both of which are worth some discussion.

The foundation of any well-designed accountability system is a set of clear, demanding academic standards such as the Common Core State Standards for English and math, which are still in place in more than forty states (despite the political backlash against them). As readers likely know, the Fordham Institute has been a staunch defender of these standards, which we've found to be stronger—in substance, in rigor, and in clarity—than what three-quarters of the states had in place before their adoption and on par with the rest. Yet we've also warned that they should not be used as an excuse to eliminate services for the nation's academic superstars. (See our white paper, written by Jonathan Plucker, <u>Common Core and America's High-Achieving Students</u>.) Though the Common Core standards aim higher than most of the expectations that came before them, they still don't aim high enough for the country's top students. No standards could. Consequently, we've excluded an evaluation of state content standards from this analysis.

The quality of state assessments matters enormously too, and here we wish we could collect data, especially about the capacity of state tests to accurately measure the performance and growth of students who are well above grade level (that is, whether the assessments contain enough cognitively difficult questions to capture growth at the high end). Unfortunately, a provision of NCLB requiring that all students take the "same tests" was interpreted by both the George W. Bush and Barack Obama administrations as requiring "on-grade-level" testing, effectively prohibiting states from building tests that were accurate for students well above (or below) grade level.

Though the intent of that decision was pure—it prevents states from setting lower expectations for and administering easier tests to low-performing kids—it has curtailed the use of computer-adaptive testing and other strategies for accurately measuring performance at the top of the achievement distribution. Consequently, even the new Smarter Balanced assessments, which are computer adaptive, have been unable to precisely measure the achievement of students well above grade level.

Thankfully, ESSA eliminates this federal hurdle by giving explicit congressional approval to truly adaptive testing (both above and below grade level) as long as students are tested on grade-level items as well.

# **METHODS**

In our view, states should take four steps to ensure that the needs of high achievers are prioritized under ESSA:

- 1. For the first academic indicator required by ESSA (academic achievement), give high schools incentives for getting more students to an advanced level. Under ESSA, states will continue to track the percentage of students who attain proficiency on state tests. They should also give high schools incentives for getting students to an advanced level (such as level four on Smarter Balanced or level five on PARCC). For example, they might create an achievement index that gives schools partial credit for getting students to a basic level, full credit for getting students to a proficient level, and additional credit for getting students to an advanced level. (It's not entirely clear from the Department of Education's proposed regulations whether this will be allowed, though we don't see anything in the law prohibiting it.)
- 2. Use the flexibility provided by ESSA to rate high schools using a true growth model—that is, one that includes the progress of individual students at all achievement levels and not just those who are low-performing or below the "proficient" line. Regrettably, some states still don't consider individual student growth, don't use it at the high school level, or use a growth-to-proficiency system that continues to encourage schools to ignore the needs of students above (or far above) the proficient level. Using true growth models—such as those that estimate a school's value added or median growth percentile—is preferable.
- 3. When determining summative high school ratings, make growth—across the achievement spectrum count at least as much as achievement. The Department of Education's proposed regulations under ESSA require states to combine multiple factors into summative school ratings, probably through an index. Each of the first three indicators (achievement, graduation rate, and progress toward English proficiency) must carry "substantial" weight. In our view, states should (and, under ESSA, are free to) make growth count at least as much as achievement does. Otherwise, schools will continue to face an incentive to ignore their high performers. (States that don't yet roll their indicators up to a summative rating for the school receive a "not applicable" designation here.)
- 4. Include an indicator that gives high schools an incentive to help able students earn college credit before they graduate. One "indicator of school quality or student success" should be the percentage of students who earn college credit via AP, IB, and/or dual-enrollment programs, which are among the best ways to challenge high performers. It's important that states focus on actual attainment of college credit or the equivalent, not just participation in these programs, lest the incentives encourage the wrong behavior by schools: shoving students into AP, IB, and/or dual enrollment even if they are not prepared to succeed, leading to frustration on their part and potentially harming the experience of their higher-achieving peers. Let us also acknowledge the questionable value of many of today's dual-enrollment programs. Students are often taught not by college professors but by high school teachers, and the "college credit" earned doesn't always transfer to bona fide colleges. States should therefore encourage more high schools to offer AP and IB courses because those come with external exams, which ensure program quality and rigor.

#### SCORING

Based on the four design features listed above, we rated the school accountability systems in the fifty states and the District of Columbia using the rubric shown below and the most recent publicly available information. (See Table 1 and "Data Collection"). In particular, we reviewed report cards for high schools, as well as state documents explaining the nitty-gritty of how school ratings are (or will be) calculated.

#### TABLE 1: RUBRIC FOR RATING STATE ACCOUNTABILITY SYSTEMS FOR HIGH SCHOOLS

IND	ICATOR	RATING
1.	Does the state rate schools' academic achievement using a model that gives additional credit for students achieving at an advanced level?	Yes Zoo
2.	Does the state rate high schools' growth using a model that includes the progress of all individual students, not just those below the "proficient" line?	Yes
3.	When calculating summative high school ratings, does the state assign at least as much weight to "growth for all students" as it does to achievement?	
4.	Does the state rate high schools' success in helping students earn college credit before graduating via AP, IB, and/or dual-enrollment programs?	Yes No
Total	number of stars possible	A maximum of 3 or 4 stars

\* State doesn't calculate summative school ratings

### DATA COLLECTION

The data in this report reflect information that was publicly available as of October 5, 2016.<sup>3</sup> To collect this information, we scanned state department of education websites for accountability-related documents (such as guides to school rating systems) and inspected school report cards to see what information states reported. For the sake of transparency, we include screenshots of some these documents in the exhibits of the state profiles. To ensure that the information was as up-to-date as possible, we gave state officials the opportunity to review their state's profile before publication (though not every state responded).

The task of evaluating state accountability systems is complicated by the fact that so many of them are in flux. Consequently, throughout this report we take the following approach: When a state has publicly committed to changes that satisfy the requirements of one of our indicators, we acknowledge that fact by giving it credit for those changes. However, when a state's intent is ambiguous or unclear, we do not give credit. Thus, because the process of revising a state's accountability system is often a lengthy and iterative one, our scores sometimes reflect a mix of states' current and intended systems.

# RESULTS

Our analysis suggests that most current (or planned) state accountability systems provide high schools with few incentives to focus on their high-achieving students. However, there is a great deal of variation between states.

For a more nuanced view, it is helpful to distinguish between states that produce summative ratings of school quality and those that do not. As mentioned in previous sections, states could earn a maximum of either three or four stars depending on whether they combined the indicators by which schools are judged into single grades or ratings. Thus, the thirty-nine states (plus the District of Columbia) that assign such ratings for high schools could earn a maximum of four stars, while the eleven states that don't assign them could earn a maximum of three.

We present the results for both groups of states below, as well as the results for each individual indicator.

### STATES WITHOUT SUMMATIVE SCHOOL RATINGS (MAXIMUM OF THREE STARS)

As shown in Table 2, the states that lack summative school ratings do little to encourage high schools to focus on their high achievers, with three exceptions: Ohio, which is the only state whose extant accountability system earns three out of three stars, and Idaho and New York, whose planned systems also earn full marks.

### TABLE 2: RESULTS FOR STATES WITHOUT SUMMATIVE SCHOOL RATINGS

$\star\star\star$	Idaho, New York, Ohio
★★☆	(None)
****	California, Kansas, New Jersey, Tennessee
***	Maryland, Montana, North Dakota, South Carolina

We view Ohio's high school accountability system as the best in the country for high achievers: it gives schools additional credit for students achieving at an advanced level and rates both their growth (using a model that includes the progress of all students) and their success in helping students earn college credit (via AP, IB, or dual enrollment) before graduating. The systems Idaho and New York have proposed will also do these things.

Less impressive are the four states in this group that earn only one of three possible stars—California, Kansas, New Jersey, and Tennessee—which do little to incentivize schools to focus on their brightest students. And even worse are the four states that earn zero stars—Maryland, Montana, North Dakota, and South Carolina—which do virtually nothing to encourage schools on this front. None of these states reward high schools where students achieve at an advanced level or earn college credit before graduating, and none rate (or report) growth at the high school level.

### STATES WITH SUMMATIVE SCHOOL RATINGS (MAXIMUM OF FOUR STARS)

As shown in Table 3, of the thirty-nine states (plus the District of Columbia) that assign summative school ratings, five (Alabama, Georgia, Louisiana, Pennsylvania, and Texas) earn the maximum of four stars and might be considered leaders when it comes to encouraging high schools to focus on their high achievers. All of these states use (or plan to use) growth models that include high achievers at the high school level and make "growth for all students" count for at least as much as achievement when calculating summative high school ratings. Furthermore, all five states give high schools additional credit for students achieving at an advanced level and rate their success in helping students earn college credit before graduating.

#### TABLE 3: RESULTS FOR STATES WITH SUMMATIVE SCHOOL RATINGS

$\star\star\star\star$	Alabama, Georgia, Louisiana, Pennsylvania, Texas
★★★☆	Arkansas, Colorado, Delaware, Florida, Indiana, Kentucky, Massachusetts, Mississippi, New Mexico
★★☆☆	Alaska, Connecticut, Hawaii, Iowa, Michigan, Minnesota, Missouri, Nevada, Oregon, Washington, West Virginia, Wyoming
****	Arizona, District of Columbia, Nebraska, North Carolina, Oklahoma, Rhode Island, Utah, Wisconsin
***	Illinois, Maine, New Hampshire, South Dakota, Vermont, Virginia

Like the states that earn four stars, the nine states that earn three stars out of four include high-achieving students in their growth model and assign at least as much weight to "growth for all students" as they do to achievement. However, three states in this group don't rate high schools' success in helping students earn college credit before graduating, and four don't give additional credit for students who achieve at an advanced level on state tests.

Twelve states earn two stars out of four, meaning they do little to encourage a focus on high achievers. Most of these states include high-achieving students in their growth model and assign at least as much weight to growth as achievement. However, only six rate high schools' success in helping students earn college credit before graduating, and just two (Connecticut and Missouri) give additional credit for students achieving at an advanced level.

Similarly, seven states (plus the District of Columbia) earn one star out of four, meaning they do very little to encourage a focus on high-achieving students. Of these states, only Oklahoma currently rewards schools that help students earn college credit before graduating. And only Nebraska, Rhode Island, Wisconsin, and the District of Columbia give additional credit for students achieving at an advanced level on state tests. The other three states in this group—Arizona, North Carolina, and Utah—include high achievers in their growth model but inexplicably assign less weight to "growth for all students" than they do to proficiency rates.

Finally, six states earn zero stars—Illinois, Maine, New Hampshire, South Dakota, Vermont, and Virginia—meaning that they discourage high schools from focusing on their brightest students (usually because they rely heavily on proficiency rates with no additional credit for advanced achievement).

In short, although high school accountability systems do a somewhat better job of drawing attention to high achievers than their elementary and middle school counterparts, there is still much room for improvement. Despite ample opportunity to do so over the past few years, most states have largely failed to move beyond the flawed approach to accountability embodied in No Child Left Behind, which placed undue emphasis on proficiency (and graduation) at the expense of students who will easily exceed those minimal standards.

### **RESULTS FOR INDIVIDUAL INDICATORS**

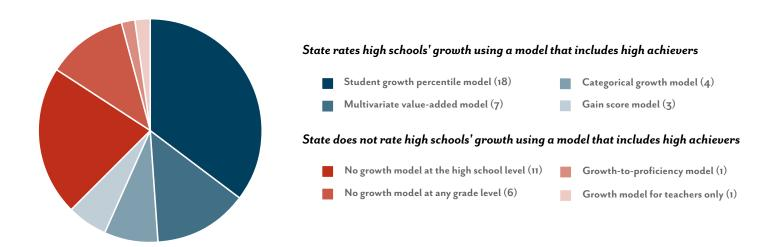
Disaggregating our results by indicator largely confirms our central finding that most state accountability systems do little to encourage high schools to focus on their high achievers, though our analysis does identify a few bright spots.

#### Most states rate high schools' growth using a model that includes high-achieving students

Encouragingly, thirty-two states now rate (or plan to rate) student growth at the high school level using a model that includes high achievers, meaning they reward growth beyond the threshold for proficiency. (See Table 4, page 19.) That number represents real progress from a few years ago, when such an approach was considered unlawful under NCLB. Of the states in this group, eighteen use a student growth percentile model, seven use a multivariate value-added model, four use a categorical-growth model, and three use a gain-score model.<sup>4</sup>

Of the eighteen states (plus the District of Columbia) that don't rate high schools' growth using a model that includes high achievers, eleven rate elementary and middle schools' growth but have yet to develop a growth model for high schools, and five (plus the District of Columbia) have yet to develop a growth model for any grade. (See Figure 1.) Oklahoma is the only state that rates high schools' growth using a growth-to-proficiency model, which does nothing to encourage schools to pay attention to students who are already proficient. Meanwhile, Virginia has developed a growth model but, as far as we can tell, doesn't use it to rate schools' growth.<sup>5</sup>

#### FIGURE 1: MOST STATES RATE HIGH SCHOOLS' GROWTH USING A MODEL THAT INCLUDES HIGH ACHIEVERS



Most states don't give schools additional credit for students achieving at an advanced level

Sixteen states and the District of Columbia rate (or plan to rate) high schools' achievement using a model that gives additional credit for students achieving at an advanced level. (See Table 4, page 19.) In most of these cases, states have created an achievement index that gives schools partial credit for getting students to a basic level, full credit for getting them to a proficient level, and additional credit for getting them to an advanced level (or something along those lines).<sup>6</sup> Unfortunately, it's unclear from the Department of Education's proposed regulations whether states will be allowed to use such indices as one of their academic indicators (see sidebar). Obviously, we believe that they should be allowed to do so—and that the statute provides plenty of room for such an interpretation.<sup>7</sup>

### Most states don't assign as much weight to "growth for all students" as they do to achievement

Just twenty-one states assign as much weight to "growth for all students" as they do to achievement (in English language arts and math), and eleven states (plus the District of Columbia) assign no weight to this measure. (See Figure 2.)

Some states base a significant proportion of their summative school ratings on growth but base some or all of their growth ratings on growth for low-performing students or other subgroups, as opposed to "growth for all students."

Similarly, some states assign significant weight to other growth measures (such as growth to proficiency) that exclude progress for high achievers and thus do not count as "growth for all students." For example, Oklahoma bases 50 percent of high schools' grades on growth-to-proficiency measures.

### RECOMMENDATION FOR THE U.S. DEPARTMENT OF EDUCATION

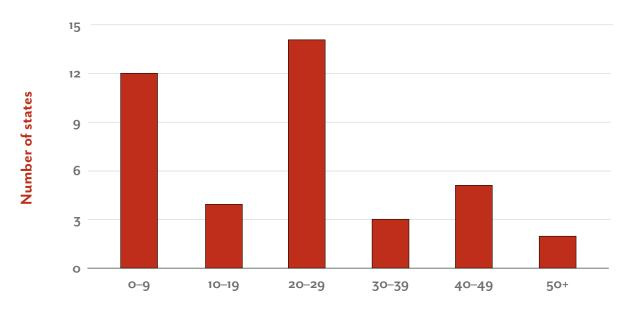
As state officials repeatedly reminded us during the drafting of this report, state accountability systems must abide by Uncle Sam's requirements. Thus, the degree to which states can improve these systems in the coming years depends greatly on how the U.S. Department of Education views its role under the new law.

In light of these circumstances, we have one major recommendation for the Department of Education:

### Allow states to rate achievement using a performance index.

ESSA requires the use of an academic-achievement indicator that "measures proficiency on the statewide assessments in reading/language arts and mathematics." But there are multiple ways to interpret this. Unfortunately, the department's proposed regulations seem to expect states to use proficiency rates to measure school performance. This is a mistake that will encourage schools to focus on "bubble kids"—those just above or below the proficiency cutoff—exactly as they did under NCLB.

Instead, the department's final regulations should allow or even encourage performance metrics that account for the achievement of all students, using practices such as proficiency indices or average scale scores. Such a regulation would be consistent with ESSA and would encourage schools to focus on all kids—as they should. Though no doubt well intentioned, both of these approaches give schools an incentive to ignore their high-achieving students, especially in high-poverty settings where many kids are below grade level. Why not use a growth model that includes all students instead? And why not weight all students' growth equally, or at least make "growth for all students" count for more of a school's summative rating?



#### FIGURE 2: STATES ASSIGN LITTLE WEIGHT TO "GROWTH FOR ALL STUDENTS" AT THE HIGH SCHOOL LEVEL

Percentage of a high school's rating based on "growth for all students"

#### Most states don't rate high schools' success in helping students earn college credit before graduating

Twenty-two states rate high schools' success in helping students earn college credit before graduation via AP, IB, and/ or dual-enrollment programs. (See Table 4.) However, five of these states (Idaho, Louisiana, New Mexico, New York, and Texas) also rate schools on students' participation in advanced coursework—which, if not done carefully, may create incentives for schools to enroll students who are unprepared for those classes. And Hawaii and Illinois rate (or plan to rate) schools solely on the number of students who participate in (or pass) advanced classes, which we believe is a mistake.

Rating schools based on the number of students who participate in advanced courses gives them a dangerous incentive to enroll unprepared students in these courses, so it is far better to rate schools based on the number of students who succeed in these courses. For AP, the easiest way to do this is to reward schools where students score a three or higher on the exam. For IB, schools should earn points for students who score a four or higher. For dual enrollment, states might set external quality standards (for example, by giving points only for students whose dual-enrollment credits are accepted by the state's four-year universities). Admittedly, we are more comfortable with states granting credit for students passing AP or IB tests than for students earning dual-enrollment credit, as the latter rarely comes with external quality controls.

### TABLE 4: SUMMATIVE RATINGS FOR EACH STATE BY INDICATOR

STATE	GIVE EXTRA CREDIT FOR ADVANCED ACHIEVEMENT	INCLUDE HIGH ACHIEVERS IN GROWTH MODEL	Make "GROWTH FOR ALL STUDENTS" COUNT AT LEAST AS MUCH AS ACHIEVEMENT	RATE SCHOOLS' SUCCESS IN HELPING STUDENTS EARN COLLEGE CREDIT	RATING
Alabama	$\star$	$\star$	*	$\star$	$\star\star\star\star$
Alaska	$\sim$	$\star$	$\star$	$\sim$	★★☆☆
Arizona	$\overset{\wedge}{\searrow}$	$\star$		×	****
Arkansas	$\star$	$\star$	$\star$	×	★★★☆
California		$\overset{\wedge}{\sim}$	NA	$\star$	★☆☆
Colorado	$\star$	$\star$	$\star$	$\sim$	★★★☆
Connecticut	$\star$	$\overset{\wedge}{\sim}$	$\sim$	$\star$	★★☆☆
Delaware		$\star$	*	$\star$	★★★☆
District of Columbia	$\star$	$\overset{\wedge}{\searrow}$		<u></u>	****
Florida	$\stackrel{\wedge}{\rightarrowtail}$	$\star$	$\star$	$\star$	★★★☆
Georgia	$\star$	$\star$	$\star$	$\star$	****
Hawaii	$\sim$	$\star$	$\star$	$\sim$	★★☆☆
ldaho	$\star$	$\star$	NA	$\star$	***
Illinois	$\sim$		$\overrightarrow{\mathbf{x}}$	$\sim$	$\bigstar \bigstar \bigstar \bigstar \bigstar$
Indiana	$\sim$	$\star$	$\star$	$\star$	★★★☆
lowa	$\sim$	$\star$	$\star$	$\sim$	★★☆☆
Kansas	$\overset{\wedge}{\searrow}$	$\star$	NA	$\sim$	★☆☆
Kentucky	$\star$	$\star$	$\star$	$\swarrow$	★★★☆
Louisiana	$\star$	$\star$	$\star$	$\star$	****
Maine	$\sum_{i=1}^{n}$		$\overrightarrow{\mathbf{x}}$	$\sim$	$\bigstar \bigstar \bigstar \bigstar \bigstar$
Maryland	$\sim$		NA	$\swarrow$	$\bigstar \bigstar \bigstar$
Massachusetts	$\star$	$\star$	$\star$	$\sim$	★★★☆
Michigan	$\sim$	$\star$	$\star$	$\sim$	★★☆☆
Minnesota	$\overrightarrow{\mathbf{X}}$	*	$\star$	$\sim$	★★☆☆
Mississippi	$\overrightarrow{\mathbf{x}}$	$\star$	$\star$	$\star$	$\star\star\star\star$
Missouri	$\star$	$\overrightarrow{\mathbf{x}}$	$\overrightarrow{\mathbf{x}}$	$\star$	★★☆☆
Montana	$\overrightarrow{\mathbf{x}}$	$\overrightarrow{\mathbf{x}}$	NA	$\sim$	$\bigstar \bigstar \bigstar$
Nebraska	$\star$	$\overrightarrow{\mathbf{x}}$		$\swarrow$	****
Nevada	$\sim$	$\star$		$\star$	★★☆☆
New Hampshire	$\overrightarrow{\mathbf{X}}$	$\sim$		$\swarrow$	$\bigstar \bigstar \bigstar \bigstar \bigstar$

HIGH STAKES FOR HIGH SCHOOLERS: STATE ACCOUNTABILITY IN THE AGE OF ESSA, PART II

STATE	GIVE EXTRA CREDIT FOR ADVANCED ACHIEVEMENT	INCLUDE HIGH ACHIEVERS IN GROWTH MODEL	Make "GROWTH FOR ALL STUDENTS" COUNT AT LEAST AS MUCH AS ACHIEVEMENT	RATE SCHOOLS' SUCCESS IN HELPING STUDENTS EARN COLLEGE CREDIT	RATING
New Jersey	$\overset{\wedge}{\backsim}$	$\overset{\wedge}{\sim}$	NA	$\star$	★☆☆
New Mexico		$\star$	$\star$	$\star$	★★★☆
New York	$\star$	$\star$	NA	$\star$	***
North Carolina	$\stackrel{\wedge}{\searrow}$	$\star$	$\swarrow$	$\swarrow$	****
North Dakota	$\overset{\wedge}{\sim}$	$\sim$	NA	$\sim$	$\Delta \Delta \Delta$
Ohio	$\star$	$\star$	NA	$\star$	***
Oklahoma	$\overset{\wedge}{\searrow}$	×	$\mathbf{x}$	$\star$	****
Oregon	$\overset{\wedge}{\searrow}$	$\star$	$\star$	$\sim$	★★☆☆
Pennsylvania	$\star$	$\star$	$\star$	$\star$	$\star \star \star \star$
Rhode Island	$\overset{\wedge}{\sim}$	$\sim$		$\star$	****
South Carolina	$\overset{\wedge}{\sim}$	<i>∱</i>	NA	$\sim$	2222
South Dakota	$\overset{\wedge}{\sim}$	<i>∱</i>		$\sim$	****
Tennessee	$\overset{\wedge}{\swarrow}$	$\star$	NA	$\sim$	★☆☆
Texas	$\star$	$\star$	$\star$	$\star$	****
Utah	$\sim$	$\star$	$\overrightarrow{\mathbf{x}}$	$\sim$	****
Vermont	$\sim$	$\overset{\wedge}{\searrow}$	$\sim$	$\sim$	***
Virginia	$\sim$	$\sim$		$\sim$	****
Washington	${\swarrow}$	*	$\overrightarrow{\mathbf{x}}$	*	*****
West Virginia	$\overset{\wedge}{\swarrow}$	$\star$		$\star$	$\star \star \div \checkmark$
Wisconsin	$\star$		${\overleftarrow{}}$	$\sim$	****
Wyoming		$\star$	*	$\sim$	****

# **CLOSING THOUGHTS**

Since the advent of ESEA waivers, and certainly now under ESSA, states have had greater power to fix the flaws inherent in NCLB and signal to schools that all students—including high achievers—matter.

Admirably, most states have taken advantage of their additional flexibility to adopt robust growth models. But inexplicably, most have failed to put these growth models at the center of their school accountability systems. As a result, they have maintained one of NCLB's biggest problems—a focus on getting kids to proficiency and to graduation.

States now have a chance to do better. Although there may be a temptation for officials to simply tweak the systems that were developed under federal waivers, that would be an enormous mistake and a lost opportunity. Instead, almost every state in the land could dramatically upgrade its high school accountability system by putting more emphasis on student growth, giving schools additional credit for getting kids to advanced levels of achievement, and giving high schools an incentive to help able students earn college credit before they graduate.

High-achieving students—especially those growing up in poverty—need all the attention they can get. They were an afterthought when NCLB was crafted fifteen years ago. Let's not make the same mistake again.

# **ENDNOTES**

- 1. New York's rating is based on "high level concepts" documents released by the State Education Department on October 18, 2016. According to the NYSED website, feedback on these concepts will be gathered during the remainder of 2016 and into 2017. That feedback "will inform the draft ESSA plan to be presented to the Board of Regents for approval. After the Board approves the plan, the Department will submit the plan to the Governor for review and the U.S. Department for Education for approval in 2017." See here for more: http://www.nysed.gov/ news/2016/state-education-department-proposes-high-level-concepts-draft-every-student-succeeds-act. (Note that New York would not have rated as highly had we rated its existing system.)
- For better ways the Department of Education could address this issue, see Morgan Polikoff et al., "A letter to the U.S. Department of Education (updated July 14)," MorganPolikoff.com (July 12, 2016), https://morganpolikoff. com/2016/07/12/a-letter-to-the-u-s-department-of-education/.
- 3. One exception to this rule is New York, which released its "high level concepts" for ESSA accountability on October 18. Because this document significantly impacted New York's overall rating, we felt it was only right to update our data to reflect the information it contained.
- 4. Our definitions are taken from "A Practitioner's Guide to Growth Models," Council of Chief State School Officers, 2013, http://www.ccsso.org/Documents/2013GrowthModels.pdf.
- 5. Virginia calculates value added for teachers but not schools. The District of Columbia also fails to rate schools' growth, though its primary charter school authorizer (the District of Columbia Public Charter School Board, which oversees 45 percent of the city's schools) does so as part of its accountability system.
- 6. One exception is Nebraska, which takes an average of students' raw test scores (thus rewarding improvement across the achievement distribution).
- 7. See, for example, Morgan Polikoff et al., "A letter to the U.S. Department of Education (updated July 14)."

# **INDEX OF PROFILES**

Агавама	24	Кентиску	116	North Dakota	205
Alaska	31	Louisiana	122	Оню	210
Arizona	36	MAINE	127	Окганома	215
Arkansas	41	Maryland	132	Oregon	220
California	46	Massachusetts	137	Pennsylvania	225
Colorado	51	Michigan	142	Rhode Island	229
Connecticut	56	Minnesota	147	South Carolina	233
Delaware	62	Mississippi	153	<b>South Dakota</b>	239
DISTRICT OF COLUMBIA	68	Missouri	158	Tennessee	245
Florida	73	Μοντανα	163	Texas	250
Georgia	79	Nebraska	168	Uтан	255
Наман	85	Nevada	173	Vermont	261
Ідано	90	New Hampshire	178	Virginia	266
Illinois	95	New Jersey	183	Washington	271
Indiana	100	New Mexico	189	West Virginia	277
Iowa	106	New York	195	Wisconsin	282
Kansas	111	North Carolina	200	WYOMING	287

# ALABAMA



Alabama's planned high school accountability system is one of the best in the country for high achievers. Other states should take heed.

### THE PURPOSE OF THIS ANALYSIS

The Every Student Succeeds Act (ESSA) grants states more authority over their school accountability systems than did its predecessor, t Behind (NCLB). Consequently, states now have an opportunity to design school rating systems that improve upon the NCLB model, especially when it comes to high achievers.

NCLB meant well (as did many state accountability systems that preceded it), but it had a pernicious flaw: it strongly incentivized schools to focus exclusively on low-performing students' "proficiency" and high school graduation rates, ignoring the educational needs of high achievers, who were likely to pass state reading and math tests and earn a diploma regardless of what happened in the classroom. This may be why the United States has seen significant achievement growth and much higher graduation rates for its lowest-performing students over the last twenty years but smaller gains for its top students.

Starting in 2011, former secretary of education Arne Duncan offered waivers to states that wanted the flexibility to redesign their accountability systems. In particular, states were allowed to incorporate the use of real student growth measures into their school determinations. This was a much fairer way of evaluating schools' impact on student achievement than looking only at proficiency rates, which are strongly correlated with student demographics, family circumstance, and prior achievement. And, just as significantly, well-designed growth measures can eliminate the temptation for schools to ignore their high achievers.

In 2015, Congress replaced NCLB and its waivers with the ESSA, which maintains NCLB's requirement that states assess students annually in grades 3–8 and once in high school. Under ESSA, states must now use four types of indicators to rate high schools: academic achievement (which can include student growth); graduation rates; growth toward English proficiency for English language learners; and at least one other valid, reliable indicator of school quality or student success. Furthermore, each of the academic indicators (1–3) must carry "substantial" weight and, in the aggregate, must count "much more" than the fourth.

To help states make the most of the ESSA opportunity, we have reviewed how well their present, intended, or most recently employed accountability systems serve high achievers. If a state's system doesn't do a satisfactory job of incentivizing schools to focus on high achievers, we believe that strengthens the case for changing it materially.

States may think we're being premature in evaluating their systems during this time of massive change. Please understand that our primary objective is to identify the design features of an accountability system that works for all students—which we hope will become the prevailing model now that ESEA is reauthorized and states' testing regimes are becoming stable once again.

Here we examine Alabama's plan for rating high school performance under ESSA. We do not examine the quality of the state's standards, tests, or sanctions for low performance.

Part I of this report, released in August 2016, examined Alabama's rating systems for elementary and middle schools.

### How States Can Prioritize High Achievers in Their High School Accountability Systems

In our view, states can and should take four steps to ensure that the needs of high achievers are prioritized under ESSA.

- 1. For the first academic indicator required by ESSA (academic achievement), give high schools incentives for getting more students to an advanced level. Under ESSA, states will continue to track the percentage of students who attain proficiency on state tests. They should also give high schools incentives for getting students to an advanced level (such as level four on Smarter Balanced or level five on PARCC). For example, they might create an achievement index that gives schools partial credit for getting students to a basic level, full credit for getting students to a proficient level, and additional credit for getting students to an advanced level. (It's not entirely clear from the Department of Education's proposed regulations whether this will be allowed, though we don't see anything in the law prohibiting it.)
- 2. Use the flexibility provided by ESSA to rate high schools using a true growth model—that is, one that includes the progress of individual students at all achievement levels and not just those who are low-performing or below the "proficient" line. Regrettably, some states still don't consider individual student growth, don't use it at the high school level, or use a growth-to-proficiency system that continues to encourage schools to ignore the needs of students above (or far above) the proficient level. Using true growth models—such as those that estimate a school's value added or median growth percentile—is preferable.
- 3. When determining summative high school ratings, make growth-across the achievement spectrumcount at least as much as achievement. The Department of Education's proposed regulations under ESSA require states to combine multiple factors into summative school ratings, probably through an index. Each of the first three indicators (achievement, graduation rate, and progress toward English proficiency) must carry "substantial" weight. In our view, states should (and, under ESSA, are free to) make growth count at least as much as achievement does. Otherwise, schools will continue to face an incentive to ignore their high performers. (States that don't yet roll their indicators up to a summative rating for the school receive a "not applicable" designation here.)

4. Include an indicator that gives high schools an incentive to help able students earn college credit before they graduate. One "indicator of school quality or student success" should be the percentage of students who earn college credit via AP, IB, and/or dual-enrollment programs, which are among the best ways to challenge high performers. It's important that states focus on actual attainment of college credit or the equivalent, not just participation in these programs, lest the incentives encourage the wrong behavior by schools: shoving students into AP, IB, and/or dual enrollment even if they are not prepared to succeed, leading to frustration on their part and potentially harming the experience of their higher-achieving peers. Let us also acknowledge the questionable value of many of today's dual-enrollment programs. Students are often taught not by college professors but by high school teachers, and the "college credit" earned doesn't always transfer to bona fide colleges. States should therefore encourage more high schools to offer AP and IB courses because those come with external exams, which ensure program quality and rigor.

### **DOES ALABAMA'S HIGH SCHOOL ACCOUNTABILITY SYSTEM PRIORITIZE HIGH ACHIEVERS?**

IND	ICATOR	RATINGS	NOTES
1.	Does the state rate high schools' academic achievement using a model that gives additional credit for students achieving at an advanced level?	$\mathbf{\star}$	Alabama will give additional credit for students achieving at an advanced level. (See Exhibit A.)
2.	Does the state rate high schools' growth using a model that includes the progress of all individual students, not just those below the "proficient" line?	$\star$	Alabama is moving to a student growth percentile model. <sup>2</sup>
3.	When calculating summative high school ratings, does the state assign at least as much weight to "growth for all students" as it does to achievement?	$\bigstar$	At the high school level, "growth for all students" will count for 30 percent of summative school ratings, while achievement will count for 20 percent. (See Exhibit B.)
4.	Does the state rate high schools' success in helping students earn college credit before graduating via AP, IB, and/or dual-enrollment programs?	$\bigstar$	Alabama will rate high schools' success in helping students earn college credit before graduating. (See Exhibit C.)

### **EXHIBIT** $A^3$

## Indicator Descriptors

C		
d	T	
2	5	

### Student Achievement

- Determined based on the percentage of proficient students in the areas of reading and math utilizing assessments in tested grades
- 50% of points will be calculated from Reading
- 50% of points will be calculated from Math
- The chart below shows the weights that will be applied to calculate the indicator points earned.

Achievement Level	Weight
Level I	o points
Level II	0.5 points
Level III	1.0 point
Level IV	1.25 points
Accountability Informa	ation Subject to Change

### **EXHIBIT \mathbf{B}^4**

T A B A AT T	Alabama State Departme Report Car 2015-2016	d	Final Gra	
ISTA ISSA DE EDECE	ABC High School District: ABC Grade(s): 9-12	State District School		/
INDICATORS	Indicator Description Achievement		Grade Points	Perce of Sco
Learning Gains	Reading - Determined based on individual students who demonstrate improvement in reading from one year to the next using multiple years of data. Math - Determined based on individual students who demonstrate improvement in mathematics from one year to the next using multiple years of data.		December 2017	309
Student Achievement	Reading - Determined based on the percentage of proficient students in the area of reading utilizing assessments in tested grades. Math - Determined based on the percentage of proficient students in the area of mathematics utilizing assessments in tested grades.		December 2016	20%
Graduation Rate	Determined based on the percentage of high school students who graduate within 4 or 5 years of first entering the 9th grade.	December 2016	20%	
College- & Career-Ready	Determined based on the percentage of graduating seniors who meet at least one of the college- and career-ready indicators.	15 40 100	December 2017	209
Alabama PLAN <b>2020</b> Program Reviews	Other Indicators Determined based on a review of programs not measured by standardized tests.	n n : 10	December 2017	5%
Local Indicators	Determined based on one indicator tied to student outcomes.	December 2016	5%	
	Bonus			Possit
Attendance	Determined based on the 9th month average daily attendance report for the entire year.	December 2017	5	
Previous Year Score Current	daily attendance report for the entire year. Year Score Grade	©	Z017 Total Points 100	

### **EXHIBIT C**<sup>5</sup>

### Indicator Descriptors

### College and Career Ready

Determined based on the percentage of graduates who meet at least one of the college- and careerready indicators:

- Benchmark on any ACT Subtest (Math 22, English 18, Reading 22, Science 23)
- Qualifying Score on AP or IB Exam
- Military Enlistment
- Approved Transcript College or Postsecondary Credit while in high school
- Silver Level or Higher on the ACT WorkKeys
- Approved Industry Credentials

Accountability Information Subject to Change

### **ENDNOTES**

- Michael J. Petrilli, et al., *High Stakes for High Achievers: State Accountability in the Age of ESSA*, pages 25–30, (District of Columbia: Thomas B. Fordham Institute, 2016), https://edexcellence.net/publications/high-stakes-forhigh-achievers.
- Understanding Growth and ACT Aspire Reports, Alabama Department of Education, accessed October 1, 2016, http://www.alsde.edu/sec/sa/Pages/relatedinformation-all.aspx?tab=Related%20 Documents&AssessmentName=ACT%20Aspire.
- "Alabama's A-F Report Cards: Update on ESSA Accountability," Alabama State Department of Education, page 13, accessed July 19, 2016, http://www.alsde.edu/sec/acct/Resources%20Tabbed/AASB%202016%20-%20%20 A-F%20Report%20Card.pdf.
- "Alabama State Board of Education Accountability," Alabama State Board of Education, page 19, accessed
   October 10, 2016, https://www.alsde.edu/sites/boe/Attachments/September%208%20-%20Board%20
   Presentation%20Accountability.pdf#search=report%20card%20draft.
- 5. "Alabama's A-F Report Cards: Update on ESSA Accountability," page 17.

# **ALASKA**



Alaska's accountability system encourages high schools to focus on the academic growth of all students, including high achievers. Rewarding schools where students earn college credit via AP, IB, or dual enrollment programs would further improve the system.

### THE PURPOSE OF THIS ANALYSIS

The Every Student Succeeds Act (ESSA) grants states more authority over their school accountability systems than did its predecessor, No Child Left Behind (NCLB). Consequently, states now have an opportunity to design school rating systems that improve upon the NCLB model, especially when it comes to high achievers.

NCLB meant well (as did many state accountability systems that preceded it), but it had a pernicious flaw: it strongly incentivized schools to focus exclusively on low-performing students' "proficiency" and high school graduation rates, ignoring the educational needs of high achievers, who were likely to pass state reading and math tests and earn a diploma regardless of what happened in the classroom. This may be why the United States has seen significant achievement growth and much higher graduation rates for its lowest-performing students over the last twenty years but smaller gains for its top students.

Starting in 2011, former secretary of education Arne Duncan offered waivers to states that wanted the flexibility to redesign their accountability systems. In particular, states were allowed to incorporate the use of real student growth measures into their school determinations. This was a much fairer way of evaluating schools' impact on student achievement than looking only at proficiency rates, which are strongly correlated with student demographics, family circumstance, and prior achievement. And, just as significantly, well-designed growth measures can eliminate the temptation for schools to ignore their high achievers.

In 2015, Congress replaced NCLB and its waivers with the ESSA, which maintains NCLB's requirement that states assess students annually in grades 3–8 and once in high school. Under ESSA, states must now use four types of indicators to rate high schools: academic achievement (which can include student growth); graduation rates; growth toward English proficiency for English language learners; and at least one other valid, reliable indicator of school quality or student success. Furthermore, each of the academic indicators (1–3) must carry "substantial" weight and, in the aggregate, must count "much more" than the fourth.

To help states make the most of the ESSA opportunity, we have reviewed how well their present, intended, or most recently employed accountability systems serve high achievers. If a state's system doesn't do a satisfactory job of incentivizing schools to focus on high achievers, we believe that strengthens the case for changing it materially.

States may think we're being premature in evaluating their systems during this time of massive change. Please understand that our primary objective is to identify the design features of an accountability system that works for all students—which we hope will become the prevailing model now that ESEA is reauthorized and states' testing regimes are becoming stable once again.

Here we examine Alaska's system for rating high school performance during the 2013–14 school year—the most recent year for which information is available. We do not examine the quality of the state's standards, tests, or sanctions for low performance.

Part I of this report, released in August 2016, examined Alaska's rating systems for elementary and middle schools.

### How States Can Prioritize High Achievers in Their High School Accountability Systems

In our view, states can and should take four steps to ensure that the needs of high achievers are prioritized under ESSA.

- 1. For the first academic indicator required by ESSA (academic achievement), give high schools incentives for getting more students to an advanced level. Under ESSA, states will continue to track the percentage of students who attain proficiency on state tests. They should also give high schools incentives for getting students to an advanced level (such as level four on Smarter Balanced or level five on PARCC). For example, they might create an achievement index that gives schools partial credit for getting students to a basic level, full credit for getting students to a proficient level, and additional credit for getting students to an advanced level. (It's not entirely clear from the Department of Education's proposed regulations whether this will be allowed, though we don't see anything in the law prohibiting it.)
- 2. Use the flexibility provided by ESSA to rate high schools using a true growth model—that is, one that includes the progress of individual students at all achievement levels and not just those who are low-performing or below the "proficient" line. Regrettably, some states still don't consider individual student growth, don't use it at the high school level, or use a growth-to-proficiency system that continues to encourage schools to ignore the needs of students above (or far above) the proficient level. Using true growth models—such as those that estimate a school's value added or median growth percentile—is preferable.
- 3. When determining summative high school ratings, make growth-across the achievement spectrumcount at least as much as achievement. The Department of Education's proposed regulations under ESSA require states to combine multiple factors into summative school ratings, probably through an index. Each of the first three indicators (achievement, graduation rate, and progress toward English proficiency) must carry "substantial" weight. In our view, states should (and, under ESSA, are free to) make growth count at least as much as achievement does. Otherwise, schools will continue to face an incentive to ignore their high performers. (States that don't yet roll their indicators up to a summative rating for the school receive a "not applicable" designation here.)

4. Include an indicator that gives high schools an incentive to help able students earn college credit before they graduate. One "indicator of school quality or student success" should be the percentage of students who earn college credit via AP, IB, and/or dual-enrollment programs, which are among the best ways to challenge high performers. It's important that states focus on actual attainment of college credit or the equivalent, not just participation in these programs, lest the incentives encourage the wrong behavior by schools: shoving students into AP, IB, and/or dual enrollment even if they are not prepared to succeed, leading to frustration on their part and potentially harming the experience of their higher-achieving peers. Let us also acknowledge the questionable value of many of today's dual-enrollment programs. Students are often taught not by college professors but by high school teachers, and the "college credit" earned doesn't always transfer to bona fide colleges. States should therefore encourage more high schools to offer AP and IB courses because those come with external exams, which ensure program quality and rigor.

### DOES ALASKA'S HIGH SCHOOL ACCOUNTABILITY SYSTEM PRIORITIZE HIGH ACHIEVERS?

IND	ICATOR	RATINGS	NOTES
1.	Does the state rate high schools' academic achievement using a model that gives additional credit for students achieving at an advanced level?		Alaska does not give additional credit for students achieving at an advanced level. <sup>2</sup>
2.	Does the state rate high schools' growth using a model that includes the progress of all individual students, not just those below the "proficient" line?	$\star$	Alaska uses a categorical growth model. <sup>3</sup> A categorical growth model compares the performance categories that students fall into from one year to the next.
3.	When calculating summative high school ratings, does the state assign at least as much weight to "growth for all students" as it does to achievement?	$\star$	"Growth for all students" counts for between 24 percent and 40 percent of summative high school ratings, while achievement counts for just 20 percent. <sup>4</sup> (See Exhibit A.)
4.	Does the state rate high schools' success in helping students earn college credit before graduating via AP, IB, and/or dual-enrollment programs?		Alaska does not rate high schools' success in helping students earn college credit before graduating. <sup>5</sup>

### 

#### ALASKA SCHOOL PERFORMANCE INDEX (ASPI): 2013-2014 ASPI Rating: \*\*\*

Printed 9/3/2014 School Grade Span

Participation Rate	Number	r Tested	Number Enrolled	Participat	tion Rate	Met Participation	n Rate					Points	
Grades 3-10	811		821	98.78%		Yes				No	one, acts as a trig	gger to achievem	ent denominator
K-8 Performan	ice												
Acadamia	Reading		Writing		Math								
Academic Achievement	Cnt Proficient Cnt Tested*		Pot Proficent	Crit Proficient	Ont Tested*	Pct Proficent	Cnt Proficient	Cnt Tested *	Pct Proficent		Points	Weighting	ASPI Points
	N/A	0	N/A	N/A	0	N/A	N/A	0	N/A		N/A	0	0.00
School Progress	Grow	th All	Growth-AK Nat	Growth-	Econ Dis	Growth-w/Disabs	Grow	th-LEP					
(Subgroup must have >5 students to be considered)	N,	/A	N/A	N,	/A	N/A	N	/A			N/A	0	0.00
Attendance Rate	N,	/A									N/A	0	0.00
										Total	K-8 Points	0.00	0.00
9-12 Performa	ance												
	Reading		Writing		Math								
Academic	Cnt Proficient	Cnt Tested*	Pct Proficent	Cnt Proficient	Ont Tested*	Pct Proficent	Cnt Proficient	Cnt Tested *	Pct Proficent		Points	Weighting	ASPI Points
Achievement													
Achievement	549	795	69.06%	521	791	65.87%	380	798	47.62%		60.82	0.2	12.16
Achievement School Progress	549 Grow		69.06% Growth -AK Nat	521 Growth-		65.87% Growth-w/Disabs		798 th-LEP	47.62%		60.82	0.2	12.16
		th All			Econ Dis		Grow		47.62%		60.82 87.76	0.2	12.16 35.10
School Progress (Subgroup must have >5 students to be considered)	Grow	th All .21	Growth -AK Nat	Growth-	Econ Dis	Growth-w/Disabs	Grow	th-LEP	47.62%				
School Progress (Subgroup must have >5 students to be considered) Attendance Rate	<b>Grow</b> 90.	<b>th All</b> .21 )4%	Growth -AK Nat	Growth-	Econ Dis 20	Growth-w/Disabs	Grow	th-LEP	47.62%		87.76	0.4	35.10
School Progress (Subgroup must have >5 students to be considered)	Grow 90. 90.0	th All .21 )4% ear	Growth -AK Nat 85.58	Growth-	Econ Dis 20 ear	Growth-w/Disabs	Grow	th-LEP	47.62%		87.76	0.4	35.10
School Progress (Subgroup must have >5 students to be considered) Attendance Rate	Grow 90. 90.0	th All 21 )4% ear 31%	Growth -AK Nat 85.58 Cohorts - 4 Yr	Growth- 88.	Econ Dis 20 ear	Growth-w/Disabs 76.80 Cohorts - 5 Yr	Grow	th-LEP	47.62%		87.76 80.00	0.4	35.10 8.00
School Progress (Subgroup must have >5 students to be considered) Attendance Rate Graduation Rate College Career	Grow 90. 90.0 4 Y	th All 21 )4% ear 31% .54	Growth -AK Nat 85.58 Cohorts - 4 Yr	Growth- 88.	Econ Dis 20 ear	Growth-w/Disabs 76.80 Cohorts - 5 Yr	Grow	th-LEP	47.62%		87.76 80.00 50.00	0.4 0.1 0.2	35.10 8.00 10.00
School Progress (Subgroup must have >5 students to be considered) Attendance Rate Graduation Rate College Career Readiness WorkKeys	Grow 90. 90.0 90.0 70.8 71. 76.8	th All 21 24% ear 31% .54 34%	Growth -AK Nat 85.58 Cohorts - 4 Yr 2014	<b>Growth</b> -1 88, <b>5 Y</b> 77.7	Econ Dis 20 ear	Growth-w/Disabs 76.80 Cohorts - 5 Yr	Grow	th-LEP	47.62%	Total 9	87.76 80.00 50.00 71.54	0.4 0.1 0.2 0.08	35.10 8.00 10.00 5.72
School Progress (Subgroup must have >5 students to be considered) Attendance Rate Graduation Rate College Career Readiness WorkKeys Participation	Grow 90. 90.0 70.8 71. 76.8	21           04%           ear           81%           .54           84%	Growth -AK Nat 85.58 Cohorts - 4 Yr 2014 vidual confidentialit	Growth- 88. 5 Y 77.7	Econ Dis 20 ear	Growth-w/Disabs 76.80 Cohorts - 5 Yr	6row 85	.72	47.62%	Total 9	87.76 80.00 50.00 71.54 0.00 <b>2-12 Points</b>	0.4 0.1 0.2 0.08 0.02	35.10 8.00 10.00 5.72 0.00

### 35

### **ENDNOTES**

- Michael J. Petrilli, et al., High Stakes for High Achievers: State Accountability in the Age of ESSA, pages 31–35, (District of Columbia: Thomas B. Fordham Institute, 2016), https://edexcellence.net/publications/high-stakes-for-highachievers.
- 2. "Alaska School Performance Index (ASPI) Alaska Department of Education & Early Development Worksheet Explanation" Alaska Department of Education, page 5, accessed July 14, 2016, https://eed.alaska.gov/ akaccountability/aspi/ASPI\_Worksheet\_CompleteExplanation.pdf.
- 3. Ibid., 6–7.
- 4. Ibid.
- 5. lbid., 2–3.
- 6. "Alaska School Performance Index (ASPI): 2013-14," Alaska Department of Education, page 9, accessed July 12, 2016, https://education.alaska.gov/aspi/2014/districts/Anchorage\_Schools.pdf.

# ARIZONA



Arizona includes high-achieving students in its growth model but does little else to encourage high schools to pay attention to them.

### THE PURPOSE OF THIS ANALYSIS

The Every Student Succeeds Act (ESSA) grants states more authority over their school accountability systems than did its predecessor, No Child Left Behind (NCLB). Consequently, states now have an opportunity to design school rating systems that improve upon the NCLB model, especially when it comes to high achievers.

NCLB meant well (as did many state accountability systems that preceded it), but it had a pernicious flaw: it strongly incentivized schools to focus exclusively on low-performing students' "proficiency" and high school graduation rates, ignoring the educational needs of high achievers, who were likely to pass state reading and math tests and earn a diploma regardless of what happened in the classroom. This may be why the United States has seen significant achievement growth and much higher graduation rates for its lowest-performing students over the last twenty years but smaller gains for its top students.

Starting in 2011, former secretary of education Arne Duncan offered waivers to states that wanted the flexibility to redesign their accountability systems. In particular, states were allowed to incorporate the use of real student growth measures into their school determinations. This was a much fairer way of evaluating schools' impact on student achievement than looking only at proficiency rates, which are strongly correlated with student demographics, family circumstance, and prior achievement. And, just as significantly, well-designed growth measures can eliminate the temptation for schools to ignore their high achievers.

In 2015, Congress replaced NCLB and its waivers with the ESSA, which maintains NCLB's requirement that states assess students annually in grades 3–8 and once in high school. Under ESSA, states must now use four types of indicators to rate high schools: academic achievement (which can include student growth); graduation rates; growth toward English proficiency for English language learners; and at least one other valid, reliable indicator of school quality or student success. Furthermore, each of the academic indicators (1–3) must carry "substantial" weight and, in the aggregate, must count "much more" than the fourth.

To help states make the most of the ESSA opportunity, we have reviewed how well their present, intended, or most recently employed accountability systems serve high achievers. If a state's system doesn't do a satisfactory job of incentivizing schools to focus on high achievers, we believe that strengthens the case for changing it materially.

States may think we're being premature in evaluating their systems during this time of massive change. Please understand that our primary objective is to identify the design features of an accountability system that works for all students—which we hope will become the prevailing model now that ESEA is reauthorized and states' testing regimes are becoming stable once again.

Here we examine Arizona's system for rating high school performance during the 2015–16 school year—the most recent year for which information is available. We do not examine the quality of the state's standards, tests, or sanctions for low performance.

Part I of this report, released in August 2016, examined Arizona's rating systems for elementary and middle schools.

# How States Can Prioritize High Achievers in Their High School Accountability Systems

In our view, states can and should take four steps to ensure that the needs of high achievers are prioritized under ESSA.

- 1. For the first academic indicator required by ESSA (academic achievement), give high schools incentives for getting more students to an advanced level. Under ESSA, states will continue to track the percentage of students who attain proficiency on state tests. They should also give high schools incentives for getting students to an advanced level (such as level four on Smarter Balanced or level five on PARCC). For example, they might create an achievement index that gives schools partial credit for getting students to a basic level, full credit for getting students to a proficient level, and additional credit for getting students to an advanced level. (It's not entirely clear from the Department of Education's proposed regulations whether this will be allowed, though we don't see anything in the law prohibiting it.)
- 2. Use the flexibility provided by ESSA to rate high schools using a true growth model—that is, one that includes the progress of individual students at all achievement levels and not just those who are low-performing or below the "proficient" line. Regrettably, some states still don't consider individual student growth, don't use it at the high school level, or use a growth-to-proficiency system that continues to encourage schools to ignore the needs of students above (or far above) the proficient level. Using true growth models—such as those that estimate a school's value added or median growth percentile—is preferable.
- 3. When determining summative high school ratings, make growth-across the achievement spectrumcount at least as much as achievement. The Department of Education's proposed regulations under ESSA require states to combine multiple factors into summative school ratings, probably through an index. Each of the first three indicators (achievement, graduation rate, and progress toward English proficiency) must carry "substantial" weight. In our view, states should (and, under ESSA, are free to) make growth count at least as much as achievement does. Otherwise, schools will continue to face an incentive to ignore their high performers. (States that don't yet roll their indicators up to a summative rating for the school receive a "not applicable" designation here.)

4. Include an indicator that gives high schools an incentive to help able students earn college credit before they graduate. One "indicator of school quality or student success" should be the percentage of students who earn college credit via AP, IB, and/or dual-enrollment programs, which are among the best ways to challenge high performers. It's important that states focus on actual attainment of college credit or the equivalent, not just participation in these programs, lest the incentives encourage the wrong behavior by schools: shoving students into AP, IB, and/or dual enrollment even if they are not prepared to succeed, leading to frustration on their part and potentially harming the experience of their higher-achieving peers. Let us also acknowledge the questionable value of many of today's dual-enrollment programs. Students are often taught not by college professors but by high school teachers, and the "college credit" earned doesn't always transfer to bona fide colleges. States should therefore encourage more high schools to offer AP and IB courses because those come with external exams, which ensure program quality and rigor.

# **DOES ARIZONA'S HIGH SCHOOL ACCOUNTABILITY SYSTEM PRIORITIZE HIGH ACHIEVERS?**

IND	ICATOR	RATINGS	NOTES
1.	Does the state rate high schools' academic achievement using a model that gives additional credit for students achieving at an advanced level?		Arizona does not give additional credit for students achieving at an advanced level. <sup>2</sup>
2.	Does the state rate high schools' growth using a model that includes the progress of all individual students, not just those below the "proficient" line?	$\bigstar$	Arizona uses a student growth percentile model. <sup>3</sup> A student growth percentile model compares students to peers with similar achievement in the previous school year by ranking them based on their year-to-year growth.
3.	When calculating summative high school ratings, does the state assign at least as much weight to "growth for all students" as it does to achievement?		At the high school level, achievement counts for 44 percent of summative school ratings, while "growth for all students" counts for 25 percent. (See Exhibits A and B.)
4.	Does the state rate high schools' success in helping students earn college credit before graduating via AP, IB, and/or dual-enrollment programs?		Arizona does not rate high schools' success in helping students earn college credit before graduating. <sup>4</sup>

# **EXHIBIT A^5**

# **Components of the New Profile** Growth Score 50% Composite Score 50% Growth Measures of ALL Academic Progress Students Percent passing AIMS Percent ELL students reclassified Graduation rate\* Growth Dropout rate\* Lowest Performing Students (25% percentile and lower) \*Indicates HS only

Composite Score + Growth Score = A-F Accountability Profile

# **EXHIBIT B^6**

Component	Points Possible	Applicable Grades	Description
AIMS & AIMS A proficiency	0-100	3-8, 10-12	Percentage of students who Meet or Exceed standards
ELL Additional Points	0 or 3	K-12	23% of FAY ELL students reclassified proficient
FFB Rate Reduction Additional Points	0 or 3	Grade 3 Reading, Grade 8 Math	Reduction of annual falls far below rate
Dropout Rate Reduction Additional Points			Average annual reduction of dropout rate
Graduation Rate Additional Points	0 or 3	12	Average annual increase of 5-year graduation rate

# **ENDNOTES**

- Michael J. Petrilli, et al., *High Stakes for High Achievers: State Accountability in the Age of ESSA*, pages 36–40, (District of Columbia: Thomas B. Fordham Institute, 2016), https://edexcellence.net/publications/high-stakes-forhigh-achievers.
- 2. "2013 A-F Letter Grade Accountability System Technical Manual," Arizona Department of Education, page 19, accessed July 12, 2016, http://www.azed.gov/research-evaluation/files/2013/11/2013-a-f-technical-manual.pdf.
- 3. lbid., 14–18.
- 4. Ibid., 19.
- 5. Ibid.
- 6. Ibid.

# ARKANSAS



Several features of Arkansas's accountability system encourage high schools to focus on their high achievers. Rewarding schools where students earn college credit via AP, IB, or dual enrollment programs would further improve the system.

# THE PURPOSE OF THIS ANALYSIS

The Every Student Succeeds Act (ESSA) grants states more authority over their school accountability systems than did its predecessor, No Child Left Behind (NCLB). Consequently, states now have an opportunity to design school rating systems that improve upon the NCLB model, especially when it comes to high achievers.

NCLB meant well (as did many state accountability systems that preceded it), but it had a pernicious flaw: it strongly incentivized schools to focus exclusively on low-performing students' "proficiency" and high school graduation rates, ignoring the educational needs of high achievers, who were likely to pass state reading and math tests and earn a diploma regardless of what happened in the classroom. This may be why the United States has seen significant achievement growth and much higher graduation rates for its lowest-performing students over the last twenty years but smaller gains for its top students.

Starting in 2011, former secretary of education Arne Duncan offered waivers to states that wanted the flexibility to redesign their accountability systems. In particular, states were allowed to incorporate the use of real student growth measures into their school determinations. This was a much fairer way of evaluating schools' impact on student achievement than looking only at proficiency rates, which are strongly correlated with student demographics, family circumstance, and prior achievement. And, just as significantly, well-designed growth measures can eliminate the temptation for schools to ignore their high achievers.

In 2015, Congress replaced NCLB and its waivers with the ESSA, which maintains NCLB's requirement that states assess students annually in grades 3–8 and once in high school. Under ESSA, states must now use four types of indicators to rate high schools: academic achievement (which can include student growth); graduation rates; growth toward English proficiency for English language learners; and at least one other valid, reliable indicator of school quality or student success. Furthermore, each of the academic indicators (1–3) must carry "substantial" weight and, in the aggregate, must count "much more" than the fourth.

To help states make the most of the ESSA opportunity, we have reviewed how well their present, intended, or most recently employed accountability systems serve high achievers. If a state's system doesn't do a satisfactory job of incentivizing schools to focus on high achievers, we believe that strengthens the case for changing it materially.

States may think we're being premature in evaluating their systems during this time of massive change. Please understand that our primary objective is to identify the design features of an accountability system that works for all students—which we hope will become the prevailing model now that ESEA is reauthorized and states' testing regimes are becoming stable once again.

Here we examine Arkansas's system for rating high school performance during the 2014–15 school year—the most recent year for which information is available. We do not examine the quality of the state's standards, tests, or sanctions for low performance.

Part I of this report, released in August 2016, examined Arkansas's rating systems for elementary and middle schools.

# How States Can Prioritize High Achievers in Their High School Accountability Systems

In our view, states can and should take four steps to ensure that the needs of high achievers are prioritized under ESSA.

- 1. For the first academic indicator required by ESSA (academic achievement), give high schools incentives for getting more students to an advanced level. Under ESSA, states will continue to track the percentage of students who attain proficiency on state tests. They should also give high schools incentives for getting students to an advanced level (such as level four on Smarter Balanced or level five on PARCC). For example, they might create an achievement index that gives schools partial credit for getting students to a basic level, full credit for getting students to a proficient level, and additional credit for getting students to an advanced level. (It's not entirely clear from the Department of Education's proposed regulations whether this will be allowed, though we don't see anything in the law prohibiting it.)
- 2. Use the flexibility provided by ESSA to rate high schools using a true growth model—that is, one that includes the progress of individual students at all achievement levels and not just those who are low-performing or below the "proficient" line. Regrettably, some states still don't consider individual student growth, don't use it at the high school level, or use a growth-to-proficiency system that continues to encourage schools to ignore the needs of students above (or far above) the proficient level. Using true growth models—such as those that estimate a school's value added or median growth percentile—is preferable.
- 3. When determining summative high school ratings, make growth-across the achievement spectrumcount at least as much as achievement. The Department of Education's proposed regulations under ESSA require states to combine multiple factors into summative school ratings, probably through an index. Each of the first three indicators (achievement, graduation rate, and progress toward English proficiency) must carry "substantial" weight. In our view, states should (and, under ESSA, are free to) make growth count at least as much as achievement does. Otherwise, schools will continue to face an incentive to ignore their high performers. (States that don't yet roll their indicators up to a summative rating for the school receive a "not applicable" designation here.)

4. Include an indicator that gives high schools an incentive to help able students earn college credit before they graduate. One "indicator of school quality or student success" should be the percentage of students who earn college credit via AP, IB, and/or dual-enrollment programs, which are among the best ways to challenge high performers. It's important that states focus on actual attainment of college credit or the equivalent, not just participation in these programs, lest the incentives encourage the wrong behavior by schools: shoving students into AP, IB, and/or dual enrollment even if they are not prepared to succeed, leading to frustration on their part and potentially harming the experience of their higher-achieving peers. Let us also acknowledge the questionable value of many of today's dual-enrollment programs. Students are often taught not by college professors but by high school teachers, and the "college credit" earned doesn't always transfer to bona fide colleges. States should therefore encourage more high schools to offer AP and IB courses because those come with external exams, which ensure program quality and rigor.

IND	ICATOR	RATINGS	NOTES
1.	Does the state rate high schools' academic achievement using a model that gives additional credit for students achieving at an advanced level?	$\star$	Arkansas gives additional credit for students achieving at an advanced level. <sup>2</sup>
2.	Does the state rate high schools' growth using a model that includes the progress of all individual students, not just those below the "proficient" line?	$\mathbf{\mathbf{x}}$	Arkansas uses a multivariate value-added model. <sup>3</sup> A multivariate value-added model estimates a school's contribution to students' academic growth by comparing their actual growth to their expected growth based on prior achievement and other factors.
3.	When calculating summative high school ratings, does the state assign at least as much weight to "growth for all students" as it does to achievement?	$\star$	At the high school level, both "growth for all students" and achievement count for 33 percent of summative school ratings. <sup>4</sup>
4.	Does the state rate high schools' success in helping students earn college credit before graduating via AP, IB, and/or dual-enrollment programs?		Arkansas reports some of these data, but the number of students who earn college credit before graduating plays no role in determining summative high school ratings. <sup>5</sup> (See Exhibit A.)

# DOES ARKANSAS'S HIGH SCHOOL ACCOUNTABILITY SYSTEM PRIORITIZE HIGH ACHIEVERS?

# **EXHIBIT A^6**

					2013-2014			2014-2015	
	School	District	State	School	District	State	School	District	State
College Credit Accumulation Rate									
All Students	NIA	N/A	N/A	81.6 %	81.6 %	79.7 %	I	I	I
African American	N/A	N/A	N/A	92.0 %	92.0 %	69.9 %	I	I	I
Hispanic	NIA	N/A	NIA	0.0 %	0.0 %	79.0 %	1	I	1
Caucasian	NIA	N/A	NIA	82.8 %	82.8 %	82.4 %	I	I	I

# 45

# **ENDNOTES**

- Michael J. Petrilli, et al., *High Stakes for High Achievers: State Accountability in the Age of ESSA*, pages 41–45, (District of Columbia: Thomas B. Fordham Institute, 2016), https://edexcellence.net/publications/high-stakes-forhigh-achievers.
- "Arkansas Department of Education Rules Governing the Public School Rating System on Annual Report Cards (Emergency Rule)," page 2, accessed July 13, 2016, http://www.arkansased.gov/public/userfiles/rules/ Current/2016/A-F\_Emergency\_020916\_with\_Effective\_Date.pdf.
- 3. Ibid., 3-4.
- 4. Ibid., 6–7.
- 5. Ibid., 2.
- 6. "Academics Plus High: School Report Card 2014-2015," Arkansas Department of Education, accessed August 24, 2016, https://adesrc.arkansas.gov/ReportCard/View?lea=6040703&schoolYear=2015.

# CALIFORNIA

California's new accountability system will rate high schools based on the number of students who earn college credit before graduation. However, its emphasis on proficiency rates gives schools an incentive to ignore their high achievers.

**ONE STAR OUT OF THREE** 

# THE PURPOSE OF THIS ANALYSIS

The Every Student Succeeds Act (ESSA) grants states more authority over their school accountability systems than did its predecessor, No Child Left Behind (NCLB). Consequently, states now have an opportunity to design school rating systems that improve upon the NCLB model, especially when it comes to high achievers.

NCLB meant well (as did many state accountability systems that preceded it), but it had a pernicious flaw: it strongly incentivized schools to focus exclusively on low-performing students' "proficiency" and high school graduation rates, ignoring the educational needs of high achievers, who were likely to pass state reading and math tests and earn a diploma regardless of what happened in the classroom. This may be why the United States has seen significant achievement growth and much higher graduation rates for its lowest-performing students over the last twenty years but smaller gains for its top students.

Starting in 2011, former secretary of education Arne Duncan offered waivers to states that wanted the flexibility to redesign their accountability systems. In particular, states were allowed to incorporate the use of real student growth measures into their school determinations. This was a much fairer way of evaluating schools' impact on student achievement than looking only at proficiency rates, which are strongly correlated with student demographics, family circumstance, and prior achievement. And, just as significantly, well-designed growth measures can eliminate the temptation for schools to ignore their high achievers.

In 2015, Congress replaced NCLB and its waivers with the ESSA, which maintains NCLB's requirement that states assess students annually in grades 3–8 and once in high school. Under ESSA, states must now use four types of indicators to rate high schools: academic achievement (which can include student growth); graduation rates; growth toward English proficiency for English language learners; and at least one other valid, reliable indicator of school quality or student success. Furthermore, each of the academic indicators (1–3) must carry "substantial" weight and, in the aggregate, must count "much more" than the fourth.

To help states make the most of the ESSA opportunity, we have reviewed how well their present, intended, or most recently employed accountability systems serve high achievers. If a state's system doesn't do a satisfactory job of incentivizing schools to focus on high achievers, we believe that strengthens the case for changing it materially.

States may think we're being premature in evaluating their systems during this time of massive change. Please understand that our primary objective is to identify the design features of an accountability system that works for all students—which we hope will become the prevailing model now that ESEA is reauthorized and states' testing regimes are becoming stable once again.

Here we examine California's plan for rating high school performance under ESSA. We do not examine the quality of the state's standards, tests, or sanctions for low performance.

Part I of this report, released in August 2016, examined California's rating systems for elementary and middle schools.

# How States Can Prioritize High Achievers in Their High School Accountability Systems

In our view, states can and should take four steps to ensure that the needs of high achievers are prioritized under ESSA.

- 1. For the first academic indicator required by ESSA (academic achievement), give high schools incentives for getting more students to an advanced level. Under ESSA, states will continue to track the percentage of students who attain proficiency on state tests. They should also give high schools incentives for getting students to an advanced level (such as level four on Smarter Balanced or level five on PARCC). For example, they might create an achievement index that gives schools partial credit for getting students to a basic level, full credit for getting students to a proficient level, and additional credit for getting students to an advanced level. (It's not entirely clear from the Department of Education's proposed regulations whether this will be allowed, though we don't see anything in the law prohibiting it.)
- 2. Use the flexibility provided by ESSA to rate high schools using a true growth model—that is, one that includes the progress of individual students at all achievement levels and not just those who are low-performing or below the "proficient" line. Regrettably, some states still don't consider individual student growth, don't use it at the high school level, or use a growth-to-proficiency system that continues to encourage schools to ignore the needs of students above (or far above) the proficient level. Using true growth models—such as those that estimate a school's value added or median growth percentile—is preferable.
- 3. When determining summative high school ratings, make growth-across the achievement spectrumcount at least as much as achievement. The Department of Education's proposed regulations under ESSA require states to combine multiple factors into summative school ratings, probably through an index. Each of the first three indicators (achievement, graduation rate, and progress toward English proficiency) must carry "substantial" weight. In our view, states should (and, under ESSA, are free to) make growth count at least as much as achievement does. Otherwise, schools will continue to face an incentive to ignore their high performers. (States that don't yet roll their indicators up to a summative rating for the school receive a "not applicable" designation here.)

4. Include an indicator that gives high schools an incentive to help able students earn college credit before they graduate. One "indicator of school quality or student success" should be the percentage of students who earn college credit via AP, IB, and/or dual-enrollment programs, which are among the best ways to challenge high performers. It's important that states focus on actual attainment of college credit or the equivalent, not just participation in these programs, lest the incentives encourage the wrong behavior by schools: shoving students into AP, IB, and/or dual enrollment even if they are not prepared to succeed, leading to frustration on their part and potentially harming the experience of their higher-achieving peers. Let us also acknowledge the questionable value of many of today's dual-enrollment programs. Students are often taught not by college professors but by high school teachers, and the "college credit" earned doesn't always transfer to bona fide colleges. States should therefore encourage more high schools to offer AP and IB courses because those come with external exams, which ensure program quality and rigor.

# **DOES CALIFORNIA'S HIGH SCHOOL ACCOUNTABILITY SYSTEM PRIORITIZE HIGH ACHIEVERS?**

IND	ICATOR	RATINGS	NOTES
1.	Does the state rate high schools' academic achievement using a model that gives additional credit for students achieving at an advanced level?	$\sum_{i=1}^{n}$	California's new achievement indicator does not give additional credit for students achieving at an advanced level. <sup>2</sup>
2.	Does the state rate high schools' growth using a model that includes the progress of all individual students, not just those below the "proficient" line?	$\sum_{i=1}^{n}$	California has yet to develop a growth model, though it is exploring the possibility of using a gain score or multivariate value-added model. <sup>3</sup>
3.	When calculating summative high school ratings, does the state assign at least as much weight to "growth for all students" as it does to achievement?	NA	California will not calculate summative school ratings under its new accountability system. <sup>4</sup> (See Exhibit A.)
4.	Does the state rate high schools' success in helping students earn college credit before graduating via AP, IB, and/or dual-enrollment programs?	$\star$	California will rate high schools' success in helping students earn college credit before graduating. <sup>5</sup>

# **EXHIBIT** $A^6$

		LEA	SCHOOL INFO HERE	(could include basic	dem	ographic info)		
Navigation pane, with tabs	LCFF Priority	Indicators	All Student	Performance		Equity	Report <sup>1</sup>	Narrative
pointing to sub- pages with			Status	Change		Red~	Orange^	
detailed reports, model practices	4	ELA Assessment (K-8)	High	Improved Significantly	#	1, 5~	2^	(Optional for State Indicators)
and resources.	-	Math Assessment (K-8)	High	Improved	+	2,3~	6^	
4=Pupil Achievemen 5=Pupil Engagemen	•	English Learner Proficiency	Intermediate	Maintained	-		or applies only Learners)	
6=School Climate 7=Course Access	5	Graduation Rate (9-12)	Low	Improved	-	1~	None	
8=Other pupil outcon 1=Basic Resources	nes 5	Chronic Absenteeism (K-8)	Very Low	Maintained	2	1, 4, 8, 9~	7, 10, 12^	
2=Standards Implementation 3=Parental Involvem	6	Suspension Rate & Local Climate Survey	Low	Maintained	^	6,9~	10^	
5-Farentar myölvem	7, 8	College & Career Readiness (9-12)	High	Improved Significantly	#	None	1^	
	1	Basics (Teachers, Instructional Materials, Facilities)	Met			· · · · · · · · · · · · · · · · · · ·		(Summarize Self- Assessment Results)
	2	Implementation of Academic Standards	Not Met f	or One Year	۸	N/A		
	3	Parent Engagement	N	1et	+	N	/A	

Note: The following symbols correspond to the Performance Category noted in parentheses for All Student Performance and within the Equity Report: # (Blue); + (Green); - (Yellow); ^ (Orange); ~ (Red).

<sup>&</sup>lt;sup>1</sup> The Equity Report identifies any student subgroup, with valid n-size, that is in the Red or Orange level of performance on the indicator. Users can generate more detailed reports showing performance for all student subgroups. The Equity Report would include the specific student subgroups listed in Education Code 52052: Socioeconomically disadvantaged pupils; English learners; Foster youth; Pupils with disabilities; Homeless youth; and racial/ethnic student subgroups currently reflected in standard reporting (American Indian/Native Alaskan; Asian; Black/African-American; Filipino; Hispanic/Latino; Native Hawaiian/Pacific Islander; Two or more races; and White). This mock-up identifies student subgroups by number for illustrative purposes only.

# 50

# **ENDNOTES**

- Michael J. Petrilli, et al., *High Stakes for High Achievers: State Accountability in the Age of ESSA*, pages 46–50, (District of Columbia: Thomas B. Fordham Institute, 2016), https://edexcellence.net/publications/high-stakes-forhigh-achievers.
- 2. "The Academic Indicator," California Department of Education, pages 8–9, 14–17, accessed July 27, 2016, http://www.cde.ca.gov/be/cc/cp/documents/cpagjun16item02slides3.pdf.
- 3. "Developing a New State Accountability System: Update of Possible Student-Growth Models to Communicate Smarter Balanced Results," California Department of Education, accessed July 27, 2016, http://www.cde.ca.gov/ be/pn/im/documents/memo-dsib-amard-jun16item01.doc.
- 4. "The California Model Overview," California Department of Education, page 47, accessed July 27, 2016, https://www.documentcloud.org/documents/2993450-CaliforniaModelpresentation.html.
- 5. "College and Career Indicator," California Department of Education, pages 8–9, accessed July 27, 2016, http:// www.cde.ca.gov/be/cc/cp/documents/cpagjun16item02slides2revised.pdf.
- "Accountability and Continuous Improvement," California Department of Education, page 5, accessed October 14, 2016, https://www.csba.org/~/~/media/CSBA/Files/TrainingAndEvents/LeadershipInstitute/Presentation\_ SBE-DaveSapp\_7-15-16.ashx.

# COLORADO



Colorado's high school accountability system emphasizes the growth and achievement of all students. Rewarding schools where students earn college credit via AP, IB, or dual enrollment programs would further improve the system.

# **THE PURPOSE OF THIS ANALYSIS**

The Every Student Succeeds Act (ESSA) grants states more authority over their school accountability systems than did its predecessor, No Child Left Behind (NCLB). Consequently, states now have an opportunity to design school rating systems that improve upon the NCLB model, especially when it comes to high achievers.

NCLB meant well (as did many state accountability systems that preceded it), but it had a pernicious flaw: it strongly incentivized schools to focus exclusively on low-performing students' "proficiency" and high school graduation rates, ignoring the educational needs of high achievers, who were likely to pass state reading and math tests and earn a diploma regardless of what happened in the classroom. This may be why the United States has seen significant achievement growth and much higher graduation rates for its lowest-performing students over the last twenty years but smaller gains for its top students.

Starting in 2011, former secretary of education Arne Duncan offered waivers to states that wanted the flexibility to redesign their accountability systems. In particular, states were allowed to incorporate the use of real student growth measures into their school determinations. This was a much fairer way of evaluating schools' impact on student achievement than looking only at proficiency rates, which are strongly correlated with student demographics, family circumstance, and prior achievement. And, just as significantly, well-designed growth measures can eliminate the temptation for schools to ignore their high achievers.

In 2015, Congress replaced NCLB and its waivers with the ESSA, which maintains NCLB's requirement that states assess students annually in grades 3–8 and once in high school. Under ESSA, states must now use four types of indicators to rate high schools: academic achievement (which can include student growth); graduation rates; growth toward English proficiency for English language learners; and at least one other valid, reliable indicator of school quality or student success. Furthermore, each of the academic indicators (1–3) must carry "substantial" weight and, in the aggregate, must count "much more" than the fourth.

To help states make the most of the ESSA opportunity, we have reviewed how well their present, intended, or most recently employed accountability systems serve high achievers. If a state's system doesn't do a satisfactory job of incentivizing schools to focus on high achievers, we believe that strengthens the case for changing it materially.

States may think we're being premature in evaluating their systems during this time of massive change. Please understand that our primary objective is to identify the design features of an accountability system that works for all students—which we hope will become the prevailing model now that ESEA is reauthorized and states' testing regimes are becoming stable once again.

Here we examine Colorado's plan for rating high school performance under ESSA. We do not examine the quality of the state's standards, tests, or sanctions for low performance.

Part I of this report, released in August 2016, examined Colorado's rating systems for elementary and middle schools.

# How States Can Prioritize High Achievers in Their High School Accountability Systems

In our view, states can and should take four steps to ensure that the needs of high achievers are prioritized under ESSA.

- 1. For the first academic indicator required by ESSA (academic achievement), give high schools incentives for getting more students to an advanced level. Under ESSA, states will continue to track the percentage of students who attain proficiency on state tests. They should also give high schools incentives for getting students to an advanced level (such as level four on Smarter Balanced or level five on PARCC). For example, they might create an achievement index that gives schools partial credit for getting students to a basic level, full credit for getting students to a proficient level, and additional credit for getting students to an advanced level. (It's not entirely clear from the Department of Education's proposed regulations whether this will be allowed, though we don't see anything in the law prohibiting it.)
- 2. Use the flexibility provided by ESSA to rate high schools using a true growth model—that is, one that includes the progress of individual students at all achievement levels and not just those who are low-performing or below the "proficient" line. Regrettably, some states still don't consider individual student growth, don't use it at the high school level, or use a growth-to-proficiency system that continues to encourage schools to ignore the needs of students above (or far above) the proficient level. Using true growth models—such as those that estimate a school's value added or median growth percentile—is preferable.
- 3. When determining summative high school ratings, make growth—across the achievement spectrum count at least as much as achievement. The Department of Education's proposed regulations under ESSA require states to combine multiple factors into summative school ratings, probably through an index. Each of the first three indicators (achievement, graduation rate, and progress toward English proficiency) must carry "substantial" weight. In our view, states should (and, under ESSA, are free to) make growth count at least as much as achievement does. Otherwise, schools will continue to face an incentive to ignore their high performers. (States that don't yet roll their indicators up to a summative rating for the school receive a "not applicable" designation here.)

4. Include an indicator that gives high schools an incentive to help able students earn college credit before they graduate. One "indicator of school quality or student success" should be the percentage of students who earn college credit via AP, IB, and/or dual-enrollment programs, which are among the best ways to challenge high performers. It's important that states focus on actual attainment of college credit or the equivalent, not just participation in these programs, lest the incentives encourage the wrong behavior by schools: shoving students into AP, IB, and/or dual enrollment even if they are not prepared to succeed, leading to frustration on their part and potentially harming the experience of their higher-achieving peers. Let us also acknowledge the questionable value of many of today's dual-enrollment programs. Students are often taught not by college professors but by high school teachers, and the "college credit" earned doesn't always transfer to bona fide colleges. States should therefore encourage more high schools to offer AP and IB courses because those come with external exams, which ensure program quality and rigor.

# **DOES COLORADO'S HIGH SCHOOL ACCOUNTABILITY SYSTEM PRIORITIZE HIGH ACHIEVERS?**

IND	ICATOR	RATINGS	NOTES		
1.	Does the state rate high schools' academic achievement using a model that gives additional credit for students achieving at an advanced level?	$\star$	Colorado will base its new academic achievement indicator on a school's average scale score, thereby rewarding advanced achievement. (See Exhibit A.)		
2.	Does the state rate high schools' growth using a model that includes the progress of all individual students, not just those below the "proficient" line?	$\mathbf{\mathbf{x}}$	Colorado will use a student growth percentile model. (See Exhibit A.) A student growth percentile model will compare students to peers with similar achievement in the previous school year by ranking them based on their year- to-year growth.		
3.	When calculating summative high school ratings, does the state assign at least as much weight to "growth for all students" as it does to achievement?	$\mathbf{\mathbf{x}}$	At the high school level, "growth for all students" will count for 40 percent of summative school ratings, while achievement will count for 30 percent. (See Exhibit A.)		
4.	Does the state rate high schools' success in helping students earn college credit before graduating via AP, IB, and/or dual-enrollment programs?		Colorado will not rate high schools' success in helping students earn college credit before graduating. (See Exhibit A.)		

# **EXHIBIT A^2**

			on Per	orman	ce Fran	reworks	Dentis		_	int If 1		
Performance indicator	Measure/M			,	100101		Rating	- 11	Pc	ant Value		
	The district o				is (2016 bi	seline):		All	Eac	h Disaggre	gated Grou	ıp
	see table bel				ala a la la 2	016		Students		1.	20	
		ove the 85				016 Ith percentile	Exceeds	8				
Academic Achievement						ith percentile	Meets	6 4				
		he 15th pe				our percentile	Approaching Does Not Meet	2				
	Students Pre					paint)	Dues Not Meet	2		0.2		
						Level 3 cut)				1 bonu	s point	
				e 725 (cim	AJTARCC	Lever 5 cut)		All	Disaggregated			
	Median Grow	wth Percei	tile was:					Students	Group	Englis	sh Language	e Proficienc
	• at or ab	ove 65					Exceeds	8	1.00		4	
Academic Growth	• below 6	55 but at o	above 50	1			Meets	6	0.75		3	
	• below 5	50 but at o	r above 35	i			Approaching	4	0.50		2	
	• below 3	35					Does Not Meet	2	0.25		1	
	Dropout Rat	e: The dist	rict or sch	ool dropou	t rate was	(of all school	s in 2015):					
	• at or be	low 0.5%					Exceeds			4		
	• at or be	low 2.0% l	out above	0.5%			Meets			3		
	• at or be	low 5.0% l	out above	2.0%			Approaching			2		
	<ul> <li>above 5</li> </ul>	5.0%					Does Not Meet			1		
	Average Col	orado ACT	Composit	e score wa	s (using 20	010 cut-scores	):					
	<ul> <li>at or ab</li> </ul>	ove 22.0					Exceeds			4		
	<ul> <li>at or ab</li> </ul>	ove 20.0 b	ut below :	22.0			Meets			3		
	<ul> <li>at or ab</li> </ul>	ove 17.0 b	ut below :	20.0			Approaching			2		
Desterandamental	• below 1	L7.0					Does Not Meet			1		
-	Matriculatio	on Rate (of	all school:	; in 2015):								
Academic Achievement Academic Growth Academic Growth Academic Growth Academic Achievement B Postsecondary and Workforce Readiness Academic Achievement Ind achievement indicators have be Mean Scale Score by Percentile Percentile Soth percentile Soth percentile Soth percentile Soth percentile Cut-Points for Each Perfort Achievement; Growth; Postsecondary Readiness Total Possible Points by In Indicator Achievement S Growth S	• at or ab	ove the 85	ith percen	tile (73.1%	5)		Exceeds			2.0		
	• below t	he 85th pe	rcentile (7	73.1%) but	at or abov	e the 50th	Meets			1.5		
	• below ť	he 50th pe	rcentile (!	59.3%) but	at or abov	e the 15th	Approaching			1.0		
	• below ť	he 15th pe	rcentile (	41.1%)			Does Not Meet			0.5		
	Graduation I	Rate and L	Disaggrega	ted Gradu	ation Rate			All	-	1.02		
	(Best of 4-, 5-, 6-, or 7-year):					Stu den ts	Eac	n Disaggre	gated Grou	lb		
	• at or above 95.0%				Exceeds	4		1.0	)0			
	• at or ab	ove 85.0%	but belov	v 95.0%			Meets	3		0.	75	
	• at or ab	ove 75.0%	but belov	v 85.0%			Approaching	2		0.	50	
	• below 7	75.0%					Does Not Meet	1		0.2	3 2 1 4 3 2 1 4 3 2 1 1 2.0 1.5 1.0 0.5 1.5 1.0 0.5 0.50 0.25 0.50 0.50 0.25 0.50 0.25 0.50 0.25 0.50 0.25 0.50 0.25 0.50 0.25 0.50 0.25 0.50 0.25 0.50 0.25 0.50 0.25 0.50 0.25 0.50 0.25 0.50 0.25 0.50 0.25 0.50 0.25 0.50 0.25 0.50 0.25 0.50 0.25	
e Academic Achievement ievement indicators have	Indicator refle been establis itile Cut-Point	ects achiev shed utilizi t <b>s - 1-γear</b>	ement as ng 2016 s ( <b>2016 sch</b> e	measured chool basel ool baselin	bγ the me line CMAS	Science, CMA	S PARCC and DLM		assessments. The p			the
Deveestile	Elem	nglish Lang Middle	uage Arts High	All	Elem	Middle	hematics High	All	Elem			All
	722.3	724.1	724.6	All 723.1	719.1	716.5	717.3	All 718.2	531.9		-	538.7
	722.3	724.1	724.6	723.1	719.1	731.2	729.8	718.2	531.9 601.7			538.7
	739.5	740.1	753.3	739.6	751.9	731.2	729.8	732.9	655.9			652.7
Inpercentile	735.5	151.5	755.5	7.54.5	751.5	740.2	740.0	745.5	055.5	045.5	051.5	052.7
-Points for Each Perf	ormance in	dicator										
	Cut-Point: Th		or school (	earnedof	the point	s eliaible.						
		ove 87.5%							Exceeds			
		ove 62.5%		7.5%					Meets			
ostsecondary Readiness		ove 37.5%							Approachin	σ		
	• below 3								Does Not Me			
tal Possible Point <u>s by</u>	Indicator											
	Indicator	Total Pe	ossible Po	ints per EN	/IH Level		Ele	mentarγ/Mi	ddle		High/Dis	trict
Indicator	Indicator 36 total poin					14 for each	Ele		ddle			
Indicator		nts (8 for e	ach subjeo	t for all stu		d 4 for each	Ele	mentarγ/Mi 40%	ddle		High/Dis 30%	
Indicator	36 total poin	nts (8 for e isaggregat	ach subjeo ed groups	t for all stu )	udents and		Ele		ddle			
Indicator Achievement	36 total poin subject by di 28 total poin	nts (8 for e isaggregat nts (8 for e	ach subjeo ed groups ach subjeo	t for all stu ) t for all stu	udents and udents and	d 4 for each	Ele	40%	ddle		30%	•
Indicator Achievement	36 total poin subject by di	nts (8 for e isaggregat nts (8 for e	ach subjeo ed groups ach subjeo	t for all stu ) t for all stu	udents and udents and	d 4 for each	Ele		ddle			•
Indicator Achievement	36 total poin subject by di 28 total poin subject by di	nts (8 for e isaggregat nts (8 for e isaggregat	ach subjeo ed groups ach subjeo ed groups	t for all stu ) t for all stu ) and 4 for	udents and udents and · English la	l 4 for each nguage		40%			30%	

Cut-Points for Plan/Category Type Assignment District School Plan Type/Category Type Accredited w/Distinction (District only) not applicable % Accredited (District) or Performance Plan (School) % % Total Framework Points % % Accredited w/Improvement Plan (District) or Improvement Plan (School) % Accr. w/Priority Improvement Plan (District) or Priority Improvement (School) % % Accredited w/Turnaround Plan(District) or Turnaround Plan (School)

Version and Correspondi	ng Data Utilized in	Framework
	Version A	Default one year calculations reported by individual EMH levels
Version & Included Data	Version B	One year achievement and growth calculations combined across EMH levels with one year PWR calculations
version & included Data	Version C	One year achievement and growth calculations reported by individual EMH levels with three year PWR calculations
	Version D	One year achievement and growth calculations combined across EMH levels with three year PWR calculations

September 30, 2016

and 2 for matriculation)

# **ENDNOTES**

- Michael J. Petrilli, et al., *High Stakes for High Achievers: State Accountability in the Age of ESSA*, pages 51–55, (District of Columbia: Thomas B. Fordham Institute, 2016), https://edexcellence.net/publications/high-stakes-for-high-achievers.
- 2. "Scoring Guide for 2016 District/School Performance Frameworks," Colorado Department of Education, accessed October 11, 2016, http://www.cde.state.co.us/accountability/2016\_framework\_scoring\_guide.

# CONNECTICUT



Connecticut's high school accountability system rewards several forms of advanced achievement. Developing a growth measure for high schools would improve the system.

# THE PURPOSE OF THIS ANALYSIS

The Every Student Succeeds Act (ESSA) grants states more authority over their school accountability systems than did its predecessor, No Child Left Behind (NCLB). Consequently, states now have an opportunity to design school rating systems that improve upon the NCLB model, especially when it comes to high achievers.

NCLB meant well (as did many state accountability systems that preceded it), but it had a pernicious flaw: it strongly incentivized schools to focus exclusively on low-performing students' "proficiency" and high school graduation rates, ignoring the educational needs of high achievers, who were likely to pass state reading and math tests and earn a diploma regardless of what happened in the classroom. This may be why the United States has seen significant achievement growth and much higher graduation rates for its lowest-performing students over the last twenty years but smaller gains for its top students.

Starting in 2011, former secretary of education Arne Duncan offered waivers to states that wanted the flexibility to redesign their accountability systems. In particular, states were allowed to incorporate the use of real student growth measures into their school determinations. This was a much fairer way of evaluating schools' impact on student achievement than looking only at proficiency rates, which are strongly correlated with student demographics, family circumstance, and prior achievement. And, just as significantly, well-designed growth measures can eliminate the temptation for schools to ignore their high achievers.

In 2015, Congress replaced NCLB and its waivers with the ESSA, which maintains NCLB's requirement that states assess students annually in grades 3–8 and once in high school. Under ESSA, states must now use four types of indicators to rate high schools: academic achievement (which can include student growth); graduation rates; growth toward English proficiency for English language learners; and at least one other valid, reliable indicator of school quality or student success. Furthermore, each of the academic indicators (1–3) must carry "substantial" weight and, in the aggregate, must count "much more" than the fourth.

To help states make the most of the ESSA opportunity, we have reviewed how well their present, intended, or most recently employed accountability systems serve high achievers. If a state's system doesn't do a satisfactory job of incentivizing schools to focus on high achievers, we believe that strengthens the case for changing it materially.

States may think we're being premature in evaluating their systems during this time of massive change. Please understand that our primary objective is to identify the design features of an accountability system that works for all students—which we hope will become the prevailing model now that ESEA is reauthorized and states' testing regimes are becoming stable once again.

Here we examine Connecticut's system for rating high school performance during the 2015–16 school year—the most recent year for which information is available. We do not examine the quality of the state's standards, tests, or sanctions for low performance.

Part I of this report, released in August 2016, examined Connecticut's rating systems for elementary and middle schools.<sup>1</sup>

# How States Can Prioritize High Achievers in Their High School Accountability Systems

In our view, states can and should take four steps to ensure that the needs of high achievers are prioritized under ESSA.

- 1. For the first academic indicator required by ESSA (academic achievement), give high schools incentives for getting more students to an advanced level. Under ESSA, states will continue to track the percentage of students who attain proficiency on state tests. They should also give high schools incentives for getting students to an advanced level (such as level four on Smarter Balanced or level five on PARCC). For example, they might create an achievement index that gives schools partial credit for getting students to a basic level, full credit for getting students to a proficient level, and additional credit for getting students to an advanced level. (It's not entirely clear from the Department of Education's proposed regulations whether this will be allowed, though we don't see anything in the law prohibiting it.)
- 2. Use the flexibility provided by ESSA to rate high schools using a true growth model—that is, one that includes the progress of individual students at all achievement levels and not just those who are low-performing or below the "proficient" line. Regrettably, some states still don't consider individual student growth, don't use it at the high school level, or use a growth-to-proficiency system that continues to encourage schools to ignore the needs of students above (or far above) the proficient level. Using true growth models—such as those that estimate a school's value added or median growth percentile—is preferable.
- 3. When determining summative high school ratings, make growth-across the achievement spectrumcount at least as much as achievement. The Department of Education's proposed regulations under ESSA require states to combine multiple factors into summative school ratings, probably through an index. Each of the first three indicators (achievement, graduation rate, and progress toward English proficiency) must carry "substantial" weight. In our view, states should (and, under ESSA, are free to) make growth count at least as much as achievement does. Otherwise, schools will continue to face an incentive to ignore their high performers. (States that don't yet roll their indicators up to a summative rating for the school receive a "not applicable" designation here.)

4. Include an indicator that gives high schools an incentive to help able students earn college credit before they graduate. One "indicator of school quality or student success" should be the percentage of students who earn college credit via AP, IB, and/or dual-enrollment programs, which are among the best ways to challenge high performers. It's important that states focus on actual attainment of college credit or the equivalent, not just participation in these programs, lest the incentives encourage the wrong behavior by schools: shoving students into AP, IB, and/or dual enrollment even if they are not prepared to succeed, leading to frustration on their part and potentially harming the experience of their higher-achieving peers. Let us also acknowledge the questionable value of many of today's dual-enrollment programs. Students are often taught not by college professors but by high school teachers, and the "college credit" earned doesn't always transfer to bona fide colleges. States should therefore encourage more high schools to offer AP and IB courses because those come with external exams, which ensure program quality and rigor.

# **DOES CONNECTICUT'S HIGH SCHOOL ACCOUNTABILITY SYSTEM PRIORITIZE HIGH ACHIEVERS?**

IND	ICATOR	RATINGS	NOTES
1.	Does the state rate high schools' academic achievement using a model that gives additional credit for students achieving at an advanced level?	$\leftarrow$	Connecticut gives additional credit for students achieving at an advanced level. <sup>2</sup>
2.	Does the state rate high schools' growth using a model that includes the progress of all individual students, not just those below the "proficient" line?		Connecticut does not rate schools' growth at the high school level. (See Exhibit A.)
3.	When calculating summative high school ratings, does the state assign at least as much weight to "growth for all students" as it does to achievement?		Achievement counts for 48 percent of summative high school ratings, while "growth for all students" receives no weight. (See Exhibit A.)
4.	Does the state rate high schools' success in helping students earn college credit before graduating via AP, IB, and/or dual-enrollment programs?	$\bigstar$	Connecticut rates high schools' success in earning college credit before graduating via AP, IB, and/or dual enrollment programs. (See Exhibit B.)

# **EXHIBIT** $A^3$

# Schools to Earn Points on New Indicators

	Points listed	below avail	able in yea	rs 2 and 3
	Elementary	Middle	High	Middle/ High
Indicator 1: Academic Achievement – ELA, Math and Science (All Students, High Needs Subgroup)	300	300	600	300
Indicator 2: Academic Growth – ELA and Math (All Students, High Needs Subgroup)	400	400	n/a	400
Indicator 4: Attendance / Chronic Absence (All Students, High Needs Subgroup)	100	100	100	100
Indicators 5 and 6: Preparation for College and Career Readiness (Courses/Exams)	n/a	n/a	100	100
Indicator 7: Graduation - On Track in 9 <sup>th</sup> Grade	n/a	50	50	50
Indicators 8 and 9: Graduation: (4-year All Students, 6-year High Needs Subgroup)	n/a	n/a	200	200
Indicator 10: Postsecondary Entrance	n/a	n/a	100	100
Indicator 11: Physical Fitness	50	50	50	50
Indicator 12: Arts Access	n/a	n/a	50	50
Total Possible Points	850	900	1250	1350



Note: Indicator 3 is the participation rate.

CONNECTICUT STATE DEPARTMENT OF EDUCATION

# EXHIBIT B<sup>4</sup>

# Indicator 6: Preparation for Postsecondary and Career Readiness - Exams

Indicator	Max Points – All Years
Percentage of students in grades 11 & 12 achieving CCR benchmark on <i>at least one</i> of the following: Smarter Balanced 11 <sup>th</sup> <i>or</i> SAT <i>or</i> ACT <i>or</i> AP <i>or</i> IB	50

- Percentage of 11th and 12th graders who meet the following benchmark scores on at least one exam:
  - Smarter Balanced Level 3 or higher on both ELA and math; or
  - SAT composite score of 1550 or higher; or
  - ACT meeting benchmark on 3 of 4 exams; or
  - AP 3 or higher on an AP exam; or
  - IB 4 or higher on an IB exam.
- Ultimate target is 75%. Points will be prorated based on the percentage of the ultimate target achieved.



Data Source: June PSIS (to establish 11<sup>th</sup> and 12<sup>th</sup> graders), SAT/AP from College Board, ACT from ACT, Inc., IB from International Baccalaureate Organization

19 CONNECTICUT STATE DEPARTMENT OF EDUCATION

# **ENDNOTES**

- Michael J. Petrilli, et al., High Stakes for High Achievers: State Accountability in the Age of ESSA, pages 56–61, (District of Columbia: Thomas B. Fordham Institute, 2016), https://edexcellence.net/publications/high-stakes-for-highachievers.
- 2. "Using Accountability Results to Guide Improvement,"page 45, accessed September 5, 2016, http://www.sde. ct.gov/sde/lib/sde/pdf/evalresearch/using\_accountability\_results\_to\_guide\_improvement\_20160228.pdf.
- "Connecticut State Board of Education ESEA Flexibility Renewal Connecticut's 'Next Generation' Accountability System: March 2016," page 5, accessed July 13, 2016, http://www.sde.ct.gov/sde/lib/sde/pdf/evalresearch/next\_ generation\_accountability\_system\_march\_2016.pdf.
- 4. Ibid., 19.

# DELAWARE



Several features of Delaware's accountability system give high schools an incentive to focus on their high-achieving students. Rewarding schools that help students achieve at an advanced level on state tests would further improve the system.

# THE PURPOSE OF THIS ANALYSIS

The Every Student Succeeds Act (ESSA) grants states more authority over their school accountability systems than did its predecessor, No Child Left Behind (NCLB). Consequently, states now have an opportunity to design school rating systems that improve upon the NCLB model, especially when it comes to high achievers.

NCLB meant well (as did many state accountability systems that preceded it), but it had a pernicious flaw: it strongly incentivized schools to focus exclusively on low-performing students' "proficiency" and high school graduation rates, ignoring the educational needs of high achievers, who were likely to pass state reading and math tests and earn a diploma regardless of what happened in the classroom. This may be why the United States has seen significant achievement growth and much higher graduation rates for its lowest-performing students over the last twenty years but smaller gains for its top students.

Starting in 2011, former secretary of education Arne Duncan offered waivers to states that wanted the flexibility to redesign their accountability systems. In particular, states were allowed to incorporate the use of real student growth measures into their school determinations. This was a much fairer way of evaluating schools' impact on student achievement than looking only at proficiency rates, which are strongly correlated with student demographics, family circumstance, and prior achievement. And, just as significantly, well-designed growth measures can eliminate the temptation for schools to ignore their high achievers.

In 2015, Congress replaced NCLB and its waivers with the ESSA, which maintains NCLB's requirement that states assess students annually in grades 3–8 and once in high school. Under ESSA, states must now use four types of indicators to rate high schools: academic achievement (which can include student growth); graduation rates; growth toward English proficiency for English language learners; and at least one other valid, reliable indicator of school quality or student success. Furthermore, each of the academic indicators (1–3) must carry "substantial" weight and, in the aggregate, must count "much more" than the fourth.

To help states make the most of the ESSA opportunity, we have reviewed how well their present, intended, or most recently employed accountability systems serve high achievers. If a state's system doesn't do a satisfactory job of incentivizing schools to focus on high achievers, we believe that strengthens the case for changing it materially.

States may think we're being premature in evaluating their systems during this time of massive change. Please understand that our primary objective is to identify the design features of an accountability system that works for all students—which we hope will become the prevailing model now that ESEA is reauthorized and states' testing regimes are becoming stable once again.

Here we examine Delaware's system for rating high school performance during the 2015–16 school year—the most recent year for which information is available. We do not examine the quality of the state's standards, tests, or sanctions for low performance.

Part I of this report, released in August 2016, examined Delaware's rating systems for elementary and middle schools.

# How States Can Prioritize High Achievers in Their High School Accountability Systems

In our view, states can and should take four steps to ensure that the needs of high achievers are prioritized under ESSA.

- 1. For the first academic indicator required by ESSA (academic achievement), give high schools incentives for getting more students to an advanced level. Under ESSA, states will continue to track the percentage of students who attain proficiency on state tests. They should also give high schools incentives for getting students to an advanced level (such as level four on Smarter Balanced or level five on PARCC). For example, they might create an achievement index that gives schools partial credit for getting students to a basic level, full credit for getting students to a proficient level, and additional credit for getting students to an advanced level. (It's not entirely clear from the Department of Education's proposed regulations whether this will be allowed, though we don't see anything in the law prohibiting it.)
- 2. Use the flexibility provided by ESSA to rate high schools using a true growth model—that is, one that includes the progress of individual students at all achievement levels and not just those who are low-performing or below the "proficient" line. Regrettably, some states still don't consider individual student growth, don't use it at the high school level, or use a growth-to-proficiency system that continues to encourage schools to ignore the needs of students above (or far above) the proficient level. Using true growth models—such as those that estimate a school's value added or median growth percentile—is preferable.
- 3. When determining summative high school ratings, make growth-across the achievement spectrumcount at least as much as achievement. The Department of Education's proposed regulations under ESSA require states to combine multiple factors into summative school ratings, probably through an index. Each of the first three indicators (achievement, graduation rate, and progress toward English proficiency) must carry "substantial" weight. In our view, states should (and, under ESSA, are free to) make growth count at least as much as achievement does. Otherwise, schools will continue to face an incentive to ignore their high performers. (States that don't yet roll their indicators up to a summative rating for the school receive a "not applicable" designation here.)

4. Include an indicator that gives high schools an incentive to help able students earn college credit before they graduate. One "indicator of school quality or student success" should be the percentage of students who earn college credit via AP, IB, and/or dual-enrollment programs, which are among the best ways to challenge high performers. It's important that states focus on actual attainment of college credit or the equivalent, not just participation in these programs, lest the incentives encourage the wrong behavior by schools: shoving students into AP, IB, and/or dual enrollment even if they are not prepared to succeed, leading to frustration on their part and potentially harming the experience of their higher-achieving peers. Let us also acknowledge the questionable value of many of today's dual-enrollment programs. Students are often taught not by college professors but by high school teachers, and the "college credit" earned doesn't always transfer to bona fide colleges. States should therefore encourage more high schools to offer AP and IB courses because those come with external exams, which ensure program quality and rigor.

# **DOES DELAWARE'S HIGH SCHOOL ACCOUNTABILITY SYSTEM PRIORITIZE HIGH ACHIEVERS?**

IND	INDICATOR		NOTES
1.	Does the state rate high schools' academic achievement using a model that gives additional credit for students achieving at an advanced level?	$\sum_{i=1}^{n}$	Delaware does not give additional credit for students achieving at an advanced level. <sup>2</sup> (See Exhibits A and B.)
2.	Does the state rate high schools' growth using a model that includes the progress of all individual students, not just those below the "proficient" line?	$\star$	Delaware uses a gain score model. <sup>3</sup> A gain score model measures the absolute improvemvent in students' achievement (in points) using a common scale.
3.	When calculating summative high school ratings, does the state assign at least as much weight to "growth for all students" as it does to achievement?	$\star$	At the high school level, "growth for all students" counts for 45 percent of summative school ratings, while achievement counts for 25 percent. <sup>4</sup> (See Exhibit A.)
4.	Does the state rate high schools' success in helping students earn college credit before graduating via AP, IB, and/or dual-enrollment programs?	$\bigstar$	Delaware high schools earn points for students who score a three or higher on AP exams, or a four or higher on IB exams. <sup>5</sup> (See Exhibit B.)

# EXHIBIT A<sup>6</sup>



#### **Delaware School Success Framework**

# **Appoquinimink High School**

#### Address

1080 Bunker Hill Road, Middletown, DE 19709

📞 Phone (302) 449-3840

**Website** www.apposchooldistrict.com/

#### District

Appoquinimink School District Principal Keisha Brinkley Grades Served 9-11

### **Demographics**

Total Enrollment	1552
American Indian/ Native American	0.3%
African American	25.8%
Asian	4.3%
Hawaiian/ Pacific Islander	0.2%
Hispanic	5.2%
White	63.1%
Multiracial	1.2%
Combined Student Groups (Student Gap Group)	39.5%
Low Income	10.1%
Students with Disabilities	8.9%
English Language Learners	0.5%

#### **Post-Secondary Outcomes**



The percent of students who complete education and career training beyond high school. Students who do so have a greater likelihood of future employment with higher wages.

# School Narrative

AHS is extremely proud of the growth and performance of the academic, athletic, and extracurricular programs in the school's brief history. We have earned recognition in the arts, sports and numerous co-curricular organizations. Twice, we have been selected by the College Board for the National AP Honor Roll (2012, 2014), and in 2015 we were named the number one high school in the state by U.S. News & World Report. Athletically, AHS boasts many successes as it competes in the Blue Hen Conference, Flight A. We are the home of the 2015 Baseball State Champions. Many extracurricular programs offer opportunities to excel beyond the classroom. The music department offers students opportunities to participate in Symphonic Band, Orchestra, and an award-winning Marching Band, or one of the concert choirs. The JROTC participates in training and service activities. Students can participate and compete in one of many vocational student organizations such as BPA, DECA, FFA, FCCLA, and  $\top$ SA.

# **School Overall Performance**

## \*\*\*\*

#### Academic Achievement 25% of Overall Performance

Students that are proficient have a greater likelihood of entry and success in education and career training beyond high school.

# \*\*\*\*

#### On Track to Graduation 20% of Overall Performance

Students who are on-track are more likely to complete high school on time, as well as succeed in education and training beyond high school.

#### Legend: What do the stars mean?

Far Below	Needs Improvement	Approaching	Meets	Exceeds
<b>totototo</b>	*****	*****	*****	*****

#### School Environment

The 5Essentials Survey allows students and staff in grades 4-12 to share their perspectives on the essential conditions for learning.

Effective Leaders: The principal works with teachers to implement a clear and strategic vision for school success. Collaborative Teachers: The staff is committed to the school, receives strong professional development, and works together to improve the school

Involved Families: The entire school staff builds strong relationships with families and communities to support learning.

Supportive Environment: The school is safe and orderly. Teachers have high expectations for students. Students are supported by their teachers and peers. Ambitious Instruction: Classes are academically

demanding and engage students by emphasizing the application of knowledge.

#### **Response Rates**

Student N/A

Teacher N/A



Academic Growth 45% of Overall Performance Schools with strong growth demonstrate a greater ability to

improve student learning over time.

# \*\*\*\*

#### **College & Career Preparation** 10% of Overall Performance

Students that demonstrate early success increase their likelihood of entry and success in education and career training beyond high school.

mprovement	Approaching	Meets	Exceeds
okok 👘 👘	*****	****	*****

Neutral

Collaborative Effective Leaders Leaders Ambitious Instruction Involved Supportive Environment Families Legend Very Strong Weak Strong 📕 Very Weak

Not Available This Year

# **EXHIBIT \mathbf{B}^7**

#### **Appoquinimink High School**

# \*\*\*\*

**Academic Performance** 

#### Proficiency in English Language Arts

Percent of s	tudents who are on grade	level in English Language Arts
School		46.8%
District	0	61.2%
State		50.4%
National		46.6%

#### **Proficiency in Science**

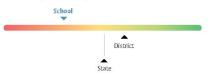
Percent of :	students who are on grade	level in Science	
School	C		46.9%
District			64.7%
State		5	41.6%

# \*\*\*\*

#### **Academic Growth**

#### Growth in English Language Arts

The relative academic progress that students are demonstrating in English Language Arts





**Delaware School Success Framework** 

	ncy in Mathemat	
School		35.9%
District		47.7%
State		36.0%
National		36.4%

#### **Proficiency in Social Studies**

Percent of students who are on grade level in Social Studies

School	54.2%
District	 70.7%
State	46.1%



The relative academic progress that students are demonstrating in Mathematics



### \*\*\*\* **On Track to Graduation**

#### On Track in 9th Grade

Percent of 9th graders earning the credits necessary to be on-track to graduate from high school in four years

School	C	99.8%
District	6	98.0%
State		89.9%

#### Five-Year Graduation Rate (Class of 2013)

Percent of	tudents who graduate from	n hígh school within fíve years
School	0	91.8%
Dístríct	C	88.3%
State		81.1%

### \*\*\*\* **College & Career Preparation**

#### College & Career Preparation

Percent of students who have demonstrated preparation for education and career training after high school through Smarter Balanced, AP, IB coursework, SAT, Career and Technical Education Pathway (technical skills attainment), and dual enrollment

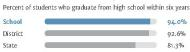
School	76.5%
District	80.1%
State	69.4%

#### Four-Year Graduation Rate (Class of 2014)

Percent of students who graduate from high school within the traditional four-year time frame



#### Six-Year Graduation Rate (Class of 2012)



#### **For More Information**

Visit www.dssf.doe.k12.de.us to see online frameworks for all schools and districts in Delaware.

# 67

# **ENDNOTES**

- Michael J. Petrilli, et al., *High Stakes for High Achievers: State Accountability in the Age of ESSA*, pages 61–66, (District of Columbia: Thomas B. Fordham Institute, 2016), https://edexcellence.net/publications/high-stakes-forhigh-achievers.
- "Delaware School Success Framework Reference Guide," Delaware Department of Education, page 6, accessed July 11, 2016, http://www.doe.k12.de.us/cms/lib09/DE01922744/Centricity/Domain/404/Delaware%20 School%20Success%20Framework%20Reference%20Document-Updated12.15-1.26.pdf.
- "Delaware School Accountability Growth Model FAQs," Delaware Department of Education, pages 1–4, accessed July 12, 2016, http://www.doe.k12.de.us/cms/lib09/DE01922744/Centricity/Domain/309/Delaware%20 School%20Accountability%20Growth%20Model%20FAQ%2010142015.pdf.
- 4. "Delaware School Success Framework Reference Guide," page 6.
- 5. lbid., 18–19.
- 6. "Delaware School Success Framework," Delaware Department of Education, Appoquinimink High School, accessed July 12, 2016, http://dssf.doe.k12.de.us/pdf/24\_Appoquinimink\_High\_School\_2015.pdf.
- 7. Ibid.

# **DISTRICT OF COLUMBIA**



Although D.C.'s charter school authorizer uses growth to evaluate its high schools, its state education agency's accountability system is based on proficiency rates, giving all high schools—but especially those run by the traditional school district—a strong incentive to ignore their high-achieving students.

# THE PURPOSE OF THIS ANALYSIS

The Every Student Succeeds Act (ESSA) grants states more authority over their school accountability systems than did its predecessor, No Child Left Behind (NCLB). Consequently, states now have an opportunity to design school rating systems that improve upon the NCLB model, especially when it comes to high achievers.

NCLB meant well (as did many state accountability systems that preceded it), but it had a pernicious flaw: it strongly incentivized schools to focus exclusively on low-performing students' "proficiency" and high school graduation rates, ignoring the educational needs of high achievers, who were likely to pass state reading and math tests and earn a diploma regardless of what happened in the classroom. This may be why the United States has seen significant achievement growth and much higher graduation rates for its lowest-performing students over the last twenty years but smaller gains for its top students.

Starting in 2011, former secretary of education Arne Duncan offered waivers to states that wanted the flexibility to redesign their accountability systems. In particular, states were allowed to incorporate the use of real student growth measures into their school determinations. This was a much fairer way of evaluating schools' impact on student achievement than looking only at proficiency rates, which are strongly correlated with student demographics, family circumstance, and prior achievement. And, just as significantly, well-designed growth measures can eliminate the temptation for schools to ignore their high achievers.

In 2015, Congress replaced NCLB and its waivers with the ESSA, which maintains NCLB's requirement that states assess students annually in grades 3–8 and once in high school. Under ESSA, states must now use four types of indicators to rate high schools: academic achievement (which can include student growth); graduation rates; growth toward English proficiency for English language learners; and at least one other valid, reliable indicator of school quality or student success. Furthermore, each of the academic indicators (1–3) must carry "substantial" weight and, in the aggregate, must count "much more" than the fourth.

To help states make the most of the ESSA opportunity, we have reviewed how well their present, intended, or most recently employed accountability systems serve high achievers. If a state's system doesn't do a satisfactory job of incentivizing schools to focus on high achievers, we believe that strengthens the case for changing it materially.

States may think we're being premature in evaluating their systems during this time of massive change. Please understand that our primary objective is to identify the design features of an accountability system that works for all students—which we hope will become the prevailing model now that ESEA is reauthorized and states' testing regimes are becoming stable once again.

Here we examine the Distrcit of Columbia's system for rating high school performance during the 2015–16 school year the most recent year for which information is available. We do not examine the quality of the state's standards, tests, or sanctions for low performance.

Part I of this report, released in August 2016, examined the District of Columbia's rating systems for elementary and middle schools.

# How States Can Prioritize High Achievers in Their High School Accountability Systems

In our view, states can and should take four steps to ensure that the needs of high achievers are prioritized under ESSA.

- 1. For the first academic indicator required by ESSA (academic achievement), give high schools incentives for getting more students to an advanced level. Under ESSA, states will continue to track the percentage of students who attain proficiency on state tests. They should also give high schools incentives for getting students to an advanced level (such as level four on Smarter Balanced or level five on PARCC). For example, they might create an achievement index that gives schools partial credit for getting students to a basic level, full credit for getting students to a proficient level, and additional credit for getting students to an advanced level. (It's not entirely clear from the Department of Education's proposed regulations whether this will be allowed, though we don't see anything in the law prohibiting it.)
- 2. Use the flexibility provided by ESSA to rate high schools using a true growth model—that is, one that includes the progress of individual students at all achievement levels and not just those who are low-performing or below the "proficient" line. Regrettably, some states still don't consider individual student growth, don't use it at the high school level, or use a growth-to-proficiency system that continues to encourage schools to ignore the needs of students above (or far above) the proficient level. Using true growth models—such as those that estimate a school's value added or median growth percentile—is preferable.
- 3. When determining summative high school ratings, make growth—across the achievement spectrum count at least as much as achievement. The Department of Education's proposed regulations under ESSA require states to combine multiple factors into summative school ratings, probably through an index. Each of the first three indicators (achievement, graduation rate, and progress toward English proficiency) must carry "substantial" weight. In our view, states should (and, under ESSA, are free to) make growth count at least as much as achievement does. Otherwise, schools will continue to face an incentive to ignore their high performers

(States that don't yet roll their indicators up to a summative rating for the school receive a "not applicable" designation here.)

4. Include an indicator that gives high schools an incentive to help able students earn college credit before they graduate. One "indicator of school quality or student success" should be the percentage of students who earn college credit via AP, IB, and/or dual-enrollment programs, which are among the best ways to challenge high performers. It's important that states focus on actual attainment of college credit or the equivalent, not just participation in these programs, lest the incentives encourage the wrong behavior by schools: shoving students into AP, IB, and/or dual enrollment even if they are not prepared to succeed, leading to frustration on their part and potentially harming the experience of their higher-achieving peers. Let us also acknowledge the questionable value of many of today's dual-enrollment programs. Students are often taught not by college professors but by high school teachers, and the "college credit" earned doesn't always transfer to bona fide colleges. States should therefore encourage more high schools to offer AP and IB courses because those come with external exams, which ensure program quality and rigor.

INDICATOR		RATINGS	NOTES	
1.	Does the state rate high schools' academic achievement using a model that gives additional credit for students achieving at an advanced level?	$\star$	D.C. gives additional credit for students achieving at an advanced level. <sup>2</sup>	
2.	Does the state rate high schools' growth using a model that includes the progress of all individual students, not just those below the "proficient" line?		The D.C. Public Charter School Board uses a student growth percentile model to rate charter schools' growth. However, the state education agency's current accountability system—used for both public charter schools and the District of Columbia Public Schools— doesn't include student growth as a factor. <sup>3</sup>	
3.	When calculating summative high school ratings, does the state assign at least as much weight to "growth for all students" as it does to achievement?		Growth plays no part in determining summative ratings in the state education agency's current system, though it accounts for 25 percent of the Board's summative high school ratings. <sup>4</sup> (See Exhibit A.)	
4.	Does the state rate high schools' success in helping students earn college credit before graduating via AP, IB, and/or dual-enrollment programs?		Although the D.C. Public Charter School Board rates schools based on their AP/IB performance, these measures play no part in determining the summative school ratings in the state education agency's system. <sup>5</sup>	

### DOES THE DISTRICT OF COLUMBIA'S HIGH SCHOOL ACCOUNTABILITY SYSTEM PRIORITIZE HIGH ACHIEVERS?

# **EXHIBIT** $A^6$

Capital City PCS – High 2014 School Performance Report	311001		
Grades Measured: 9-12	EY Score 0 Floor Targ	Points Earned out of et 100 Points Possible	Percent Possibl Points
Student Progress (15 points): Test Score	Improvement Over Time		
Growth on DC CAS Reading over time	<b>64.</b> 0 <b>30</b> 6	1.3 out of 1.3	97.3%
Growth on DC CAS Mathematics over time	<b>51.6</b>	<b>4.6</b> out of <b>7.5</b>	61.3%
Student Achievement (25 points): Meeti	ng or Exceeding Standards		
High Grades DC CAS Reading Proficient and Above	<b>52.8</b> 0 <b>17.6</b>	4.3 out of 10	43.0%
Advanced only	15.3 0.3 25	<b>1.5</b> out of <b>2.5</b>	60.0%
High Grades DC CAS Mathematics Proficient and Above	<b>54.9</b>	4.3 out of 10.0	43.0%
Advanced only	<b>8.5</b> 0 25	<b>0.9</b> out of <b>2.5</b>	36.0%
Gateway (35 points): Outcomes Aligned	to College and Career Readines	S	
Four-Year Graduation Rate	0 57	75.0 3.1 out of 7.5	41.3%
PSAT Performance (11th)	<b>37.5</b> 2.3 50	<b>5.5</b> out of <b>7.5</b>	73.3%
SAT/ACT Performance (12th)	<b>47.8</b> 0 <b>6.7</b>	4.5 out of 7.5	60.0%
College Acceptance Rate	0 60	98.5 5.1 100 7.2 out of 7.5	96.0%
College Readiness: Advanced Placement / International Baccalaureate Achievement	0 15	<b>4.5</b> out of <b>5.0</b>	90.0%
Leading Indicators (25 points): Predictor	s of Future Student Progress and	Achievement	
Attendance	0	90.2 82 92 8.2 out of 10.0	82.0%
Re-enrollment	0 <b>64</b>	90.5 6 90 100 out of 10.0	100.0
9th Grade Credits (on track to graduate)	0 <b>50.5</b>	89.8 100 4.0 out of 5.0	80.09

# **ENDNOTES**

- Michael J. Petrilli, et al., High Stakes for High Achievers: State Accountability in the Age of ESSA, pages 67–71, (District of Columbia: Thomas B. Fordham Institute, 2016), https://edexcellence.net/publications/high-stakes-for-highachievers.
- "Accountability Index Calculation and Status Determination," District of Columbia Office of the State Superintendent of Education, accessed July 29, 2016, http://osse.dc.gov/sites/default/files/dc/sites/osse/ publication/attachments/Student%20Level%20Index%20Data%20Final\_0.pdf.
- 3. Ibid.
- 4. Ibid.
- 5. Ibid.
- 6. "2014 School Performance Report: Capital City PCS High School," District of Columbia Public Charter School Board, accessed October 10, 2016, http://dashboard.dcpcsb.org/detailed/13.

# **FLORIDA**



Florida's accountability system rewards high schools that help students earn college credit before graduating. Giving additional credit to schools where students achieve at an advanced level on state tests would further improve the system.

# THE PURPOSE OF THIS ANALYSIS

The Every Student Succeeds Act (ESSA) grants states more authority over their school accountability systems than did its predecessor, No Child Left Behind (NCLB). Consequently, states now have an opportunity to design school rating systems that improve upon the NCLB model, especially when it comes to high achievers.

NCLB meant well (as did many state accountability systems that preceded it), but it had a pernicious flaw: it strongly incentivized schools to focus exclusively on low-performing students' "proficiency" and high school graduation rates, ignoring the educational needs of high achievers, who were likely to pass state reading and math tests and earn a diploma regardless of what happened in the classroom. This may be why the United States has seen significant achievement growth and much higher graduation rates for its lowest-performing students over the last twenty years but smaller gains for its top students.

Starting in 2011, former secretary of education Arne Duncan offered waivers to states that wanted the flexibility to redesign their accountability systems. In particular, states were allowed to incorporate the use of real student growth measures into their school determinations. This was a much fairer way of evaluating schools' impact on student achievement than looking only at proficiency rates, which are strongly correlated with student demographics, family circumstance, and prior achievement. And, just as significantly, well-designed growth measures can eliminate the temptation for schools to ignore their high achievers.

In 2015, Congress replaced NCLB and its waivers with the ESSA, which maintains NCLB's requirement that states assess students annually in grades 3–8 and once in high school. Under ESSA, states must now use four types of indicators to rate high schools: academic achievement (which can include student growth); graduation rates; growth toward English proficiency for English language learners; and at least one other valid, reliable indicator of school quality or student success. Furthermore, each of the academic indicators (1–3) must carry "substantial" weight and, in the aggregate, must count "much more" than the fourth.

To help states make the most of the ESSA opportunity, we have reviewed how well their present, intended, or most recently employed accountability systems serve high achievers. If a state's system doesn't do a satisfactory job of incentivizing schools to focus on high achievers, we believe that strengthens the case for changing it materially.

States may think we're being premature in evaluating their systems during this time of massive change. Please understand that our primary objective is to identify the design features of an accountability system that works for all students—which we hope will become the prevailing model now that ESEA is reauthorized and states' testing regimes are becoming stable once again.

Here we examine Florida's system for rating high school performance during the 2015–16 school year—the most recent year for which information is available. We do not examine the quality of the state's standards, tests, or sanctions for low performance.

Part I of this report, released in August 2016, examined Florida's rating systems for elementary and middle schools.

### How States Can Prioritize High Achievers in Their High School Accountability Systems

In our view, states can and should take four steps to ensure that the needs of high achievers are prioritized under ESSA.

- 1. For the first academic indicator required by ESSA (academic achievement), give high schools incentives for getting more students to an advanced level. Under ESSA, states will continue to track the percentage of students who attain proficiency on state tests. They should also give high schools incentives for getting students to an advanced level (such as level four on Smarter Balanced or level five on PARCC). For example, they might create an achievement index that gives schools partial credit for getting students to a basic level, full credit for getting students to a proficient level, and additional credit for getting students to an advanced level. (It's not entirely clear from the Department of Education's proposed regulations whether this will be allowed, though we don't see anything in the law prohibiting it.)
- 2. Use the flexibility provided by ESSA to rate high schools using a true growth model—that is, one that includes the progress of individual students at all achievement levels and not just those who are low-performing or below the "proficient" line. Regrettably, some states still don't consider individual student growth, don't use it at the high school level, or use a growth-to-proficiency system that continues to encourage schools to ignore the needs of students above (or far above) the proficient level. Using true growth models—such as those that estimate a school's value added or median growth percentile—is preferable.
- 3. When determining summative high school ratings, make growth—across the achievement spectrum count at least as much as achievement. The Department of Education's proposed regulations under ESSA require states to combine multiple factors into summative school ratings, probably through an index. Each of the first three indicators (achievement, graduation rate, and progress toward English proficiency) must carry "substantial" weight. In our view, states should (and, under ESSA, are free to) make growth count at least as much as achievement does. Otherwise, schools will continue to face an incentive to ignore their high performers. (States that don't yet roll their indicators up to a summative rating for the school receive a "not applicable" designation here.)

4. Include an indicator that gives high schools an incentive to help able students earn college credit before they graduate. One "indicator of school quality or student success" should be the percentage of students who earn college credit via AP, IB, and/or dual-enrollment programs, which are among the best ways to challenge high performers. It's important that states focus on actual attainment of college credit or the equivalent, not just participation in these programs, lest the incentives encourage the wrong behavior by schools: shoving students into AP, IB, and/or dual enrollment even if they are not prepared to succeed, leading to frustration on their part and potentially harming the experience of their higher-achieving peers. Let us also acknowledge the questionable value of many of today's dual-enrollment programs. Students are often taught not by college professors but by high school teachers, and the "college credit" earned doesn't always transfer to bona fide colleges. States should therefore encourage more high schools to offer AP and IB courses because those come with external exams, which ensure program quality and rigor.

# **DOES FLORIDA'S HIGH SCHOOL ACCOUNTABILITY SYSTEM PRIORITIZE HIGH ACHIEVERS?**

INDICATOR		RATINGS	NOTES
1.	Does the state rate high schools' academic achievement using a model that gives additional credit for students achieving at an advanced level?		Florida does not give additional credit for students achieving at an advanced level. <sup>2</sup>
2.	Does the state rate high schools' growth using a model that includes the progress of all individual students, not just those below the "proficient" line?	$\bigstar$	Florida uses a categorical growth model. <sup>3</sup> A categorical growth model compares the performance-level categories students fall into from one year to the next.
3.	When calculating summative high school ratings, does the state assign at least as much weight to "growth for all students" as it does to achievement?	$\bigstar$	"Growth for all students" and achievement (in ELA and math) each count for 20 percent of summative school ratings. (See Exhibit A.)
4.	Does the state rate high schools' success in helping students earn college credit before graduating via AP, IB, and/or dual-enrollment programs?	$\star$	Florida rates high schools' success in helping students earn college credit before graduating via AP, IB, and/or dual enrollment programs. <sup>4</sup> (See Exhibits A and B.)

# **EXHIBIT** $A^5$



2015-16 Guide to Calculating School and District Grades

#### **Overview**

School grades provide an easily understandable metric to measure the performance of a school. Parents and the general public can use the school grade and its associated components to understand how well each school is serving its students. The school grades calculation was revised substantially for the 2014-15 school year to implement statutory changes made by the 2014 Legislature and incorporate the new Florida Standards Assessments (FSA). The 2015-16 school grades model uses the new school grades model adopted for 2014-15 and includes the new learning gains components for the first time.

The purpose of this technical guide is to provide a description of the procedures used to determine school grades for the 2015-16 school year as set forth in Rule 6A-1.09981, Florida Administrative Code (F.A.C.), and Section 1008.34, Florida Statutes (F.S.). This guide does not replace or supersede the rule or statute and is intended to provide the reader with an explanation of the methodology for establishing grades as set forth in rule and statute.

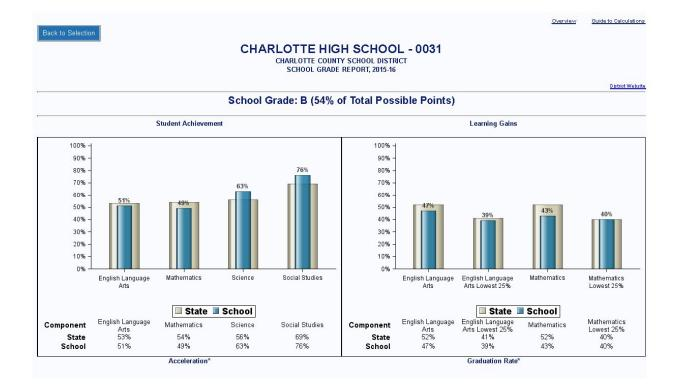
The school grading system focuses the school grading formula on student success measures.

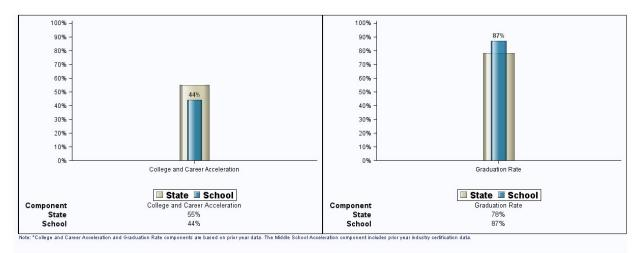
- Achievement
- Learning gains
- Graduation
- Acceleration success
- Maintaining a focus on students who need the most support

#### Table 1. The 2015-16 School Grades Model

English Language Arts (FSA & FSAA)	Mathematics (FSA, EOCs, FSAA)	Science (NGSSS, EOC, FSAA)	Social Studies (EOCs)	Graduation Rate	Acceleration Success
Achievement (0% to 100%)	Achievement (0% to 100%)	Achievement (0% to 100%)	Achievement (0% to 100%)	4-year Graduation Rate (0% to 100%)	High School (AP, IB, AICE, Dual Enrollment or
Learning Gains (0% to 100%)	Learning Gains (0% to 100%)				Industry Certification) (0% to 100%)
Learning Gains of the Lowest 25% (0% to 100%)	Learning Gains of the Lowest 25% (0% to 100%)				Middle School (EOCs or Industry Certifications) (0% to 100%)

# **EXHIBIT B^6**





# 78

# **ENDNOTES**

- Michael J. Petrilli, et al., *High Stakes for High Achievers: State Accountability in the Age of ESSA*, pages 72–76, (District of Columbia: Thomas B. Fordham Institute, 2016), https://edexcellence.net/publications/high-stakes-forhigh-achievers.
- 2015-2016 Guide to Calculating Informational Baseline School and District Grades," Florida Department of Education, page 1, accessed July 26, 2016, http://schoolgrades.fldoe.org/pdf/1516/SchoolGradesCalcGuide16. pdf.
- 3. lbid., 12–21.
- 4. lbid., 23–24.
- 5. lbid., 1.
- "Charlotte High School 2015-16 Report Cards" Florida Department of Education, accessed July 26, 2016, https://edstats.fldoe.org/SASStoredProcess/do?\_program=%2FARM%2FPERA%2FEIAS%2FSCHOOL+ REPORT+CARD%2FSTORED+PROCESSES%2FSchool+Grades&\_action=update%2Cnobanner&\_ updatekey=2081970322.

# GEORGIA



Georgia's high school accountability system is one of the best in the country for high achievers. Other states should take heed.

# THE PURPOSE OF THIS ANALYSIS

The Every Student Succeeds Act (ESSA) grants states more authority over their school accountability systems than did its predecessor, No Child Left Behind (NCLB). Consequently, states now have an opportunity to design school rating systems that improve upon the NCLB model, especially when it comes to high achievers.

NCLB meant well (as did many state accountability systems that preceded it), but it had a pernicious flaw: it strongly incentivized schools to focus exclusively on low-performing students' "proficiency" and high school graduation rates, ignoring the educational needs of high achievers, who were likely to pass state reading and math tests and earn a diploma regardless of what happened in the classroom. This may be why the United States has seen significant achievement growth and much higher graduation rates for its lowest-performing students over the last twenty years but smaller gains for its top students.

Starting in 2011, former secretary of education Arne Duncan offered waivers to states that wanted the flexibility to redesign their accountability systems. In particular, states were allowed to incorporate the use of real student growth measures into their school determinations. This was a much fairer way of evaluating schools' impact on student achievement than looking only at proficiency rates, which are strongly correlated with student demographics, family circumstance, and prior achievement. And, just as significantly, well-designed growth measures can eliminate the temptation for schools to ignore their high achievers.

In 2015, Congress replaced NCLB and its waivers with the ESSA, which maintains NCLB's requirement that states assess students annually in grades 3–8 and once in high school. Under ESSA, states must now use four types of indicators to rate high schools: academic achievement (which can include student growth); graduation rates; growth toward English proficiency for English language learners; and at least one other valid, reliable indicator of school quality or student success. Furthermore, each of the academic indicators (1–3) must carry "substantial" weight and, in the aggregate, must count "much more" than the fourth.

To help states make the most of the ESSA opportunity, we have reviewed how well their present, intended, or most recently employed accountability systems serve high achievers. If a state's system doesn't do a satisfactory job of incentivizing schools to focus on high achievers, we believe that strengthens the case for changing it materially.

States may think we're being premature in evaluating their systems during this time of massive change. Please understand that our primary objective is to identify the design features of an accountability system that works for all students—which we hope will become the prevailing model now that ESEA is reauthorized and states' testing regimes are becoming stable once again.

Here we examine Georgia's system for rating high school performance during the 2015–16 school year—the most recent year for which information is available. We do not examine the quality of the state's standards, tests, or sanctions for low performance.

Part I of this report, released in August 2016, examined Georgia's rating systems for elementary and middle schools.

### How States Can Prioritize High Achievers in Their High School Accountability Systems

In our view, states can and should take four steps to ensure that the needs of high achievers are prioritized under ESSA.

- 1. For the first academic indicator required by ESSA (academic achievement), give high schools incentives for getting more students to an advanced level. Under ESSA, states will continue to track the percentage of students who attain proficiency on state tests. They should also give high schools incentives for getting students to an advanced level (such as level four on Smarter Balanced or level five on PARCC). For example, they might create an achievement index that gives schools partial credit for getting students to a basic level, full credit for getting students to a proficient level, and additional credit for getting students to an advanced level. (It's not entirely clear from the Department of Education's proposed regulations whether this will be allowed, though we don't see anything in the law prohibiting it.)
- 2. Use the flexibility provided by ESSA to rate high schools using a true growth model—that is, one that includes the progress of individual students at all achievement levels and not just those who are low-performing or below the "proficient" line. Regrettably, some states still don't consider individual student growth, don't use it at the high school level, or use a growth-to-proficiency system that continues to encourage schools to ignore the needs of students above (or far above) the proficient level. Using true growth models—such as those that estimate a school's value added or median growth percentile—is preferable.
- 3. When determining summative high school ratings, make growth—across the achievement spectrum count at least as much as achievement. The Department of Education's proposed regulations under ESSA require states to combine multiple factors into summative school ratings, probably through an index. Each of the first three indicators (achievement, graduation rate, and progress toward English proficiency) must carry "substantial" weight. In our view, states should (and, under ESSA, are free to) make growth count at least as much as achievement does. Otherwise, schools will continue to face an incentive to ignore their high performers. (States that don't yet roll their indicators up to a summative rating for the school receive a "not applicable" designation here.)

4. Include an indicator that gives high schools an incentive to help able students earn college credit before they graduate. One "indicator of school quality or student success" should be the percentage of students who earn college credit via AP, IB, and/or dual-enrollment programs, which are among the best ways to challenge high performers. It's important that states focus on actual attainment of college credit or the equivalent, not just participation in these programs, lest the incentives encourage the wrong behavior by schools: shoving students into AP, IB, and/or dual enrollment even if they are not prepared to succeed, leading to frustration on their part and potentially harming the experience of their higher-achieving peers. Let us also acknowledge the questionable value of many of today's dual-enrollment programs. Students are often taught not by college professors but by high school teachers, and the "college credit" earned doesn't always transfer to bona fide colleges. States should therefore encourage more high schools to offer AP and IB courses because those come with external exams, which ensure program quality and rigor.

### **DOES GEORGIA'S HIGH SCHOOL ACCOUNTABILITY SYSTEM PRIORITIZE HIGH ACHIEVERS?**

IND	INDICATOR		NOTES
1.	Does the state rate high schools' academic achievement using a model that gives additional credit for students achieving at an advanced level?	$\star$	Georgia gives additional credit for students achieving at a "distinguished" level. <sup>2</sup>
2.	Does the state rate high schools' growth using a model that includes the progress of all individual students, not just those below the "proficient" line?	$\mathbf{\mathbf{\mathbf{\mathbf{\mathbf{\mathbf{\mathbf{\mathbf{\mathbf{\mathbf{\mathbf{\mathbf{\mathbf{\mathbf{\mathbf{\mathbf{\mathbf{\mathbf{$	Georgia uses a student growth percentile model. <sup>3</sup> A student growth percentile model compares students to peers with similar achievement in the previous school year by ranking them based on their year-to-year growth.
3.	When calculating summative high school ratings, does the state assign at least as much weight to "growth for all students" as it does to achievement?	$\mathbf{\mathbf{\mathbf{\mathbf{\mathbf{\mathbf{\mathbf{\mathbf{\mathbf{\mathbf{\mathbf{\mathbf{\mathbf{\mathbf{\mathbf{\mathbf{\mathbf{\mathbf{$	Excluding graduation, achievement counts for 35 percent of summative high school ratings, while "growth for all students" counts for 40 percent. (See Exhibit A.)
4.	Does the state rate high schools' success in helping students earn college credit before graduating via AP, IB, and/or dual-enrollment programs?	$\mathbf{\mathbf{x}}$	Georgia rates high schools' success in helping students earn college credit before graduating via AP, IB, and/or dual enrollment programs. (See Exhibit B.)

**EXHIBIT A^4** 

# Scoring



Component	Points (100)
Achievement	50 points
Content Mastery	40% = 20 points
Post Readiness	30% = 15 points
Graduation Rate (or predictor)	30% = 15 points
Progress	40 points
Achievement Gap	10 points
Challenge Points	Up to 10 points

Notes:

- Points are equally distributed among indicators within a section
  - Exception: High school graduation rate 4-year cohort grad rate is worth 2/3 of the points while 5-year cohort grad rate is worth 1/3 of the points

# **EXHIBIT \mathbf{B}^5**



# 2015 College and Career Ready Performance Index High School Grades 9-12

#### **CONTENT MASTERY**

- 1. Percent of students scoring at Developing Learner or above on the Georgia Milestones Ninth Grade Literature EOC (required participation rate ≥ 95%)
- 2. Percent of students scoring at Developing Learner or above on the Georgia Milestones American Literature EOC (required participation rate ≥ 95%)
- 3. Percent of students scoring at Developing Learner or above on the Georgia Milestones Coordinate Algebra EOC (required participation rate ≥ 95%)
- 4. Percent of students scoring at Developing Learner or above on the Georgia Milestones Analytic Geometry EOC (required participation rate ≥ 95%)
- 5. Percent of students scoring at Developing Learner or above on the Georgia Milestones Physical Science EOC (required participation rate ≥ 95%)
- 6. Percent of students scoring at Developing Learner or above on the Georgia Milestones Biology EOC (required participation rate ≥ 95%)
- 7. Percent of students scoring at Developing Learner or above on the Georgia Milestones US History EOC (required participation rate ≥ 95%)
- Percent of students scoring at Developing Learner or above on the Georgia Milestones Economics EOC (required participation rate ≥ 95%)

\*Developing Learners are weighted at 0.5, Proficient Learners are weighted at 1.0, and Distinguished Learners are weighted at 1.5.

#### POST HIGH SCHOOL READINESS

- 9. Percent of graduates completing a CTAE pathway, or an advanced academic pathway, or an IB Career Related Programme, or a fine arts pathway, or a world language pathway within their program of study
- 10. Percent of graduates completing a CTAE pathway and earning a national industry recognized credential
- 11. Percent of graduates entering TCSG/USG not requiring remediation or learning support courses; or scoring program ready on the Compass; or scoring at least 22 out of 36 on the composite ACT; or scoring at least 1550 out of 2400 on the combined SAT; or scoring 3 or higher on two or more AP exams; or scoring 4 or higher on two or more IB exams
- 12. Percent of graduates earning high school credit(s) for accelerated enrollment via ACCEL, Dual HOPE Grant, Move On When Ready, Early College, Gateway to College, Advanced Placement courses, or International Baccalaureate courses
- 13. Percent of students scoring at Meets or Exceeds on the Georgia High School Writing Test
- 14. Percent of students achieving a Lexile measure greater than or equal to 1275 on the Georgia Milestones American Literature EOC
- 15. Percent of students' assessments scoring at Proficient or Distinguished Learner on Georgia Milestones EOCs
- 16. Percent of students missing fewer than 6 days of school

#### **GRADUATION RATE**

17. 4-Year Cohort Graduation Rate (%)

18. 5-Year Extended Cohort Graduation Rate (%)

# **ENDNOTES**

- Michael J. Petrilli, et al., High Stakes for High Achievers: State Accountability in the Age of ESSA, pages 77–81, (District of Columbia: Thomas B. Fordham Institute, 2016), https://edexcellence.net/publications/high-stakes-for-highachievers.
- "Georgia Department of Education: 2015 and 2016 CCRPI Summary of Changes," page 1, accessed July 14, 2016, http://www.gadoe.org/Curriculum-Instruction-and-Assessment/Accountability/Documents/Indicators%20 and%20Targets/SummaryofChanges.pdf.
- "A Guide to the Georgia Student Growth Model," accessed July 14, 2016, http://www.gadoe.org/Curriculum-Instruction-and-Assessment/Assessment/Documents/GSGM/SGPGuide%20121515.pdf.
- 4. "Understanding the CCRPI: Metro Area Instructional Leadership Conference: February 25, 2016,"Georgia Department of Education, page 15, accessed July 15, 2016, http://www.gadoe.org/Curriculum-Instruction-and-Assessment/Accountability/Documents/Webinars and Presentations/2016-02-24 Understanding the CCRPI ILC 022516.pptx.
- 5. lbid., 5.

# HAWAII



Some features of Hawaii's accountability system for high schools give them an incentive to focus on high-achieving students. However, by awarding bonus points for the number of students who pass AP/ IB courses instead of the number who pass the exams, the system encourages schools to enroll students in courses for which they may not be prepared.

# THE PURPOSE OF THIS ANALYSIS

The Every Student Succeeds Act (ESSA) grants states more authority over their school accountability systems than did its predecessor, No Child Left Behind (NCLB). Consequently, states now have an opportunity to design school rating systems that improve upon the NCLB model, especially when it comes to high achievers.

NCLB meant well (as did many state accountability systems that preceded it), but it had a pernicious flaw: it strongly incentivized schools to focus exclusively on low-performing students' "proficiency" and high school graduation rates, ignoring the educational needs of high achievers, who were likely to pass state reading and math tests and earn a diploma regardless of what happened in the classroom. This may be why the United States has seen significant achievement growth and much higher graduation rates for its lowest-performing students over the last twenty years but smaller gains for its top students.

Starting in 2011, former secretary of education Arne Duncan offered waivers to states that wanted the flexibility to redesign their accountability systems. In particular, states were allowed to incorporate the use of real student growth measures into their school determinations. This was a much fairer way of evaluating schools' impact on student achievement than looking only at proficiency rates, which are strongly correlated with student demographics, family circumstance, and prior achievement. And, just as significantly, well-designed growth measures can eliminate the temptation for schools to ignore their high achievers.

In 2015, Congress replaced NCLB and its waivers with the ESSA, which maintains NCLB's requirement that states assess students annually in grades 3–8 and once in high school. Under ESSA, states must now use four types of indicators to rate high schools: academic achievement (which can include student growth); graduation rates; growth toward English proficiency for English language learners; and at least one other valid, reliable indicator of school quality or student success. Furthermore, each of the academic indicators (1–3) must carry "substantial" weight and, in the aggregate, must count "much more" than the fourth.

To help states make the most of the ESSA opportunity, we have reviewed how well their present, intended, or most recently employed accountability systems serve high achievers. If a state's system doesn't do a satisfactory job of incentivizing schools to focus on high achievers, we believe that strengthens the case for changing it materially.

States may think we're being premature in evaluating their systems during this time of massive change. Please understand that our primary objective is to identify the design features of an accountability system that works for all students—which we hope will become the prevailing model now that ESEA is reauthorized and states' testing regimes are becoming stable once again.

Here we examine Hawaii's system for rating high school performance during the 2015–16 school year—the most recent year for which information is available. We do not examine the quality of the state's standards, tests, or sanctions for low performance.

Part I of this report, released in August 2016, examined Hawaii's rating systems for elementary and middle schools.

### How States Can Prioritize High Achievers in Their High School Accountability Systems

In our view, states can and should take four steps to ensure that the needs of high achievers are prioritized under ESSA.

- 1. For the first academic indicator required by ESSA (academic achievement), give high schools incentives for getting more students to an advanced level. Under ESSA, states will continue to track the percentage of students who attain proficiency on state tests. They should also give high schools incentives for getting students to an advanced level (such as level four on Smarter Balanced or level five on PARCC). For example, they might create an achievement index that gives schools partial credit for getting students to a basic level, full credit for getting students to a proficient level, and additional credit for getting students to an advanced level. (It's not entirely clear from the Department of Education's proposed regulations whether this will be allowed, though we don't see anything in the law prohibiting it.)
- 2. Use the flexibility provided by ESSA to rate high schools using a true growth model—that is, one that includes the progress of individual students at all achievement levels and not just those who are low-performing or below the "proficient" line. Regrettably, some states still don't consider individual student growth, don't use it at the high school level, or use a growth-to-proficiency system that continues to encourage schools to ignore the needs of students above (or far above) the proficient level. Using true growth models—such as those that estimate a school's value added or median growth percentile—is preferable.
- 3. When determining summative high school ratings, make growth-across the achievement spectrumcount at least as much as achievement. The Department of Education's proposed regulations under ESSA require states to combine multiple factors into summative school ratings, probably through an index. Each of the first three indicators (achievement, graduation rate, and progress toward English proficiency) must carry "substantial" weight. In our view, states should (and, under ESSA, are free to) make growth count at least as much as achievement does. Otherwise, schools will continue to face an incentive to ignore their high performers. (States that don't yet roll their indicators up to a summative rating for the school receive a "not applicable" designation here.)

4. Include an indicator that gives high schools an incentive to help able students earn college credit before they graduate. One "indicator of school quality or student success" should be the percentage of students who earn college credit via AP, IB, and/or dual-enrollment programs, which are among the best ways to challenge high performers. It's important that states focus on actual attainment of college credit or the equivalent, not just participation in these programs, lest the incentives encourage the wrong behavior by schools: shoving students into AP, IB, and/or dual enrollment even if they are not prepared to succeed, leading to frustration on their part and potentially harming the experience of their higher-achieving peers. Let us also acknowledge the questionable value of many of today's dual-enrollment programs. Students are often taught not by college professors but by high school teachers, and the "college credit" earned doesn't always transfer to bona fide colleges. States should therefore encourage more high schools to offer AP and IB courses because those come with external exams, which ensure program quality and rigor.

### **DOES HAWAII'S HIGH SCHOOL ACCOUNTABILITY SYSTEM PRIORITIZE HIGH ACHIEVERS?**

IND	ICATOR	RATINGS	NOTES
1.	Does the state rate high schools' academic achievement using a model that gives additional credit for students achieving at an advanced level?		Hawaii does not give additional credit for students achieving at an advanced level. (See Exhibit A.)
2.	Does the state rate high schools' growth using a model that includes the progress of all individual students, not just those below the "proficient" line?	$\star$	Hawaii uses a student growth percentile model. <sup>2</sup> A student growth percentile model compares students to peers with similar achievement in the previous school year by ranking them based on their year-to-year growth.
3.	When calculating summative high school ratings, does the state assign at least as much weight to "growth for all students" as it does to achievement?	$\star$	At the high school level, "growth for all students" and achievement (in ELA and math) each count for 15 percent of summative school ratings. (See Exhibit A.)
4.	Does the state rate high schools' success in helping students earn college credit before graduating via AP, IB, and/or dual-enrollment programs?	$\sum_{i=1}^{n}$	High schools earn points for students who pass AP, IB, and/or dual credit classes. (See Exhibit A.) In our view, this indicator would be stronger if it were based on AP and IB test scores, thus rewarding achievement instead of encouraging schools to enroll students in courses for which they may not be prepared.

# **EXHIBIT** $A^3$

Strive HI Index: Indicators and Measures						
	Elementary	Middle/Intermediate	High			
	<del>160 points</del>	-	<del>160 points</del>	<del>160 points</del>		
	ELA proficiency rate	70	ELA proficiency rate		ELA proficiency rate	<del>30</del>
Achievement	Math proficiency rate	70	Math proficiency rate	70	Math proficiency rate	30
	Science proficiency rate	20	Science proficiency rate	20	Science proficiency rate	<del>20</del>
	<del>140 points</del>		140 points		60 points	
Growth	ELA median SGP	70	ELA median SGP 70		ELA median SGP	30
Clowan	Math median SGP	70	Math median SGP 74		Math median SGP	30
	<del>50 points</del>		50 points		200-points	
	Chronic Absenteeism rate				4-yr grad rate	<del>100</del>
Readiness		<del>50</del>	Chronic Absenteeism rate		11 <sup>th</sup> grade ACT	<del>80</del>
				50	College-going rate	<del>10</del>
					Five-year graduates	40
	<del>50 points</del>		50 points		60 points	
Achievement Gap	ELA Current Year Gap rate	25	ELA Current Year Gap rate	25	ELA Current Year Gap rate	<del>30</del>
	Math Current Year Gap rate	25	Math Current Year Gap rate	25	Math Current Year Gap rate	30
Total 400 points		400 points 400 points		400 points		

Other Measures						
Elementary	Elementary		Middle			
Retention rate	μ		40	Chronic Absenteeism rate	ф	
% of 3 <sup>rd</sup> grade students scoring "Above" on SBA Reading claim	4	% of students earning Algebra I credit		% completing advanced coursework (AP, IB, Dual Credit) or completion of CTE pathway (CTE Concentrator)	5	

# **ENDNOTES**

- Michael J. Petrilli, et al., *High Stakes for High Achievers: State Accountability in the Age of ESSA*, pages 82–87, (District of Columbia: Thomas B. Fordham Institute, 2016), https://edexcellence.net/publications/high-stakes-forhigh-achievers.
- "Hawaii Growth Model Frequently Asked Questions (FAQ)," Hawaii State Department of Education, page 9, accessed July 21, 2016, https://www.hawaiipublicschools.org/DOE%20Forms/StriveHIIndexReports/sgp\_ faq\_2013-06-04.pdf.
- "Strive HI System Index," Hawaii State Department of Education, accessed May 21, 2016, http://www. hawaiipublicschools.org/VisionForSuccess/AdvancingEducation/StriveHIPerformanceSystem/Pages/Strive-HISystem-Index.aspx.

# **IDAHO**



Idaho's proposed accountability system is among the best in the country for high-achieving students. Other states should take heed.

# THE PURPOSE OF THIS ANALYSIS

The Every Student Succeeds Act (ESSA) grants states more authority over their school accountability systems than did its predecessor, No Child Left Behind (NCLB). Consequently, states now have an opportunity to design school rating systems that improve upon the NCLB model, especially when it comes to high achievers.

NCLB meant well (as did many state accountability systems that preceded it), but it had a pernicious flaw: it strongly incentivized schools to focus exclusively on low-performing students' "proficiency" and high school graduation rates, ignoring the educational needs of high achievers, who were likely to pass state reading and math tests and earn a diploma regardless of what happened in the classroom. This may be why the United States has seen significant achievement growth and much higher graduation rates for its lowest-performing students over the last twenty years but smaller gains for its top students.

Starting in 2011, former secretary of education Arne Duncan offered waivers to states that wanted the flexibility to redesign their accountability systems. In particular, states were allowed to incorporate the use of real student growth measures into their school determinations. This was a much fairer way of evaluating schools' impact on student achievement than looking only at proficiency rates, which are strongly correlated with student demographics, family circumstance, and prior achievement. And, just as significantly, well-designed growth measures can eliminate the temptation for schools to ignore their high achievers.

In 2015, Congress replaced NCLB and its waivers with the ESSA, which maintains NCLB's requirement that states assess students annually in grades 3–8 and once in high school. Under ESSA, states must now use four types of indicators to rate high schools: academic achievement (which can include student growth); graduation rates; growth toward English proficiency for English language learners; and at least one other valid, reliable indicator of school quality or student success. Furthermore, each of the academic indicators (1–3) must carry "substantial" weight and, in the aggregate, must count "much more" than the fourth.

To help states make the most of the ESSA opportunity, we have reviewed how well their present, intended, or most recently employed accountability systems serve high achievers. If a state's system doesn't do a satisfactory job of incentivizing schools to focus on high achievers, we believe that strengthens the case for changing it materially.

States may think we're being premature in evaluating their systems during this time of massive change. Please understand that our primary objective is to identify the design features of an accountability system that works for all students—which we hope will become the prevailing model now that ESEA is reauthorized and states' testing regimes are becoming stable once again.

Here we examine Idaho's plan for rating high school performance under ESSA. We do not examine the quality of the state's standards, tests, or sanctions for low performance.

Part I of this report, released in August 2016, examined Idaho's rating systems for elementary and middle schools."

### How States Can Prioritize High Achievers in Their High School Accountability Systems

In our view, states can and should take four steps to ensure that the needs of high achievers are prioritized under ESSA.

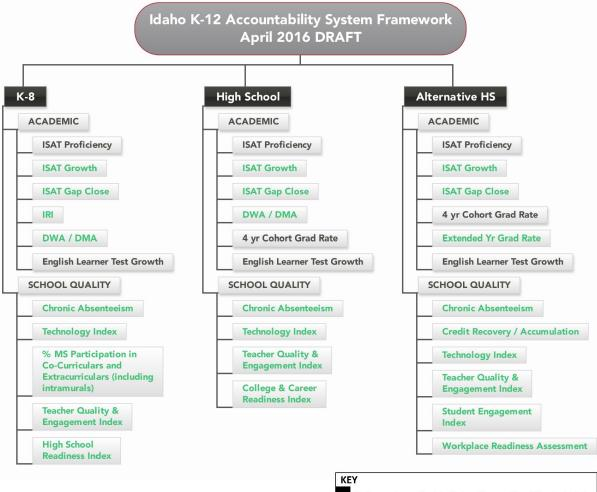
- 1. For the first academic indicator required by ESSA (academic achievement), give high schools incentives for getting more students to an advanced level. Under ESSA, states will continue to track the percentage of students who attain proficiency on state tests. They should also give high schools incentives for getting students to an advanced level (such as level four on Smarter Balanced or level five on PARCC). For example, they might create an achievement index that gives schools partial credit for getting students to a basic level, full credit for getting students to a proficient level, and additional credit for getting students to an advanced level. (It's not entirely clear from the Department of Education's proposed regulations whether this will be allowed, though we don't see anything in the law prohibiting it.)
- 2. Use the flexibility provided by ESSA to rate high schools using a true growth model—that is, one that includes the progress of individual students at all achievement levels and not just those who are low-performing or below the "proficient" line. Regrettably, some states still don't consider individual student growth, don't use it at the high school level, or use a growth-to-proficiency system that continues to encourage schools to ignore the needs of students above (or far above) the proficient level. Using true growth models—such as those that estimate a school's value added or median growth percentile—is preferable.
- 3. When determining summative high school ratings, make growth-across the achievement spectrumcount at least as much as achievement. The Department of Education's proposed regulations under ESSA require states to combine multiple factors into summative school ratings, probably through an index. Each of the first three indicators (achievement, graduation rate, and progress toward English proficiency) must carry "substantial" weight. In our view, states should (and, under ESSA, are free to) make growth count at least as much as achievement does. Otherwise, schools will continue to face an incentive to ignore their high performers. (States that don't yet roll their indicators up to a summative rating for the school receive a "not applicable" designation here.)

4. Include an indicator that gives high schools an incentive to help able students earn college credit before they graduate. One "indicator of school quality or student success" should be the percentage of students who earn college credit via AP, IB, and/or dual-enrollment programs, which are among the best ways to challenge high performers. It's important that states focus on actual attainment of college credit or the equivalent, not just participation in these programs, lest the incentives encourage the wrong behavior by schools: shoving students into AP, IB, and/or dual enrollment even if they are not prepared to succeed, leading to frustration on their part and potentially harming the experience of their higher-achieving peers. Let us also acknowledge the questionable value of many of today's dual-enrollment programs. Students are often taught not by college professors but by high school teachers, and the "college credit" earned doesn't always transfer to bona fide colleges. States should therefore encourage more high schools to offer AP and IB courses because those come with external exams, which ensure program quality and rigor.

# **DOES IDAHO'S HIGH SCHOOL ACCOUNTABILITY SYSTEM PRIORITIZE HIGH ACHIEVERS?**

IND	ICATOR	RATINGS	NOTES
1.	Does the state rate high schools' academic achievement using a model that gives additional credit for students achieving at an advanced level?	$\mathbf{\star}$	Idaho's proposed accountability system will use a performance index to give schools additional credit for students achieving at an advanced level. <sup>2</sup>
2.	Does the state rate high schools' growth using a model that includes the progress of all individual students, not just those below the "proficient" line?	$\mathbf{\mathbf{x}}$	ldaho uses a student growth percentile model. <sup>3</sup> A student growth percentile model compares students to peers with similar achievement in the previous school year by ranking them based on their year-to-year growth.
3.	When calculating summative high school ratings, does the state assign at least as much weight to "growth for all students" as it does to achievement?	NA	Under its proposed accountability system, Idaho will not assign summative ratings to schools. <sup>4</sup>
4.	Does the state rate high schools' success in helping students earn college credit before graduating via AP, IB, and/or dual-enrollment programs?	$\mathbf{\mathbf{\mathbf{\mathbf{\mathbf{\mathbf{\mathbf{\mathbf{\mathbf{\mathbf{\mathbf{\mathbf{\mathbf{\mathbf{\mathbf{\mathbf{\mathbf{\mathbf{$	Idaho's proposed accountability system will rate high schools' success in helping students earn college credit, via AP, IB, and/or dual credit programs. <sup>5</sup> (See Exhibit A.)

# **EXHIBIT** $A^6$



Indicator is required by federal law and it will be included in the Idaho Accountability System

AOC has researched this indicator and it may / may not be included in the Idaho Accountability System

# 94

# **ENDNOTES**

- Michael J. Petrilli, et al., High Stakes for High Achievers: State Accountability in the Age of ESSA, pages 88–92(District of Columbia: Thomas B. Fordham Institute, 2016), https://edexcellence.net/publications/high-stakes-for-highachievers.
- 2. Idaho State Board of Education, Tab 10, https://boardofed.idaho.gov/meetings/board/archive/2016/0810-1116/04PPGA04.pdf?cache=1473688935689.
- "Star Rating Accountability and Business System Rules" Idaho Department of Education, accessed March 2016, https://web.archive.org/web/20160429202808/http:/sde.idaho.gov/topics/accountability/files/appeals/ StarRating-Accountability-System-Business-Rules.pdf.
- 4. Idaho State Board of Education.
- 5. Ibid.
- 6. "Idaho Draft Accountability Framework," Idaho State Board of Education, page 2, accessed October 14, 2016, https://boardofed.idaho.gov/k\_12/documents/accountability/Accountability%20System%20Draft.pdf.

# ILLINOIS



The first draft of Illinois's ESSA implementation plan does very little for high-achieving students, but there is still time for the state to rethink its approach. We strongly encourage the Illinois State Board of Education to create an achievement index rather than rely on raw proficiency rates, and to include achievement on AP/IB tests (rather than equitable access to AP/IB coursework) in its measures of

"school quality."

#### THE PURPOSE OF THIS ANALYSIS

The Every Student Succeeds Act (ESSA) grants states more authority over their school accountability systems than did its predecessor, No Child Left Behind (NCLB). Consequently, states now have an opportunity to design school rating systems that improve upon the NCLB model, especially when it comes to high achievers.

NCLB meant well (as did many state accountability systems that preceded it), but it had a pernicious flaw: it strongly incentivized schools to focus exclusively on low-performing students' "proficiency" and high school graduation rates, ignoring the educational needs of high achievers, who were likely to pass state reading and math tests and earn a diploma regardless of what happened in the classroom. This may be why the United States has seen significant achievement growth and much higher graduation rates for its lowest-performing students over the last twenty years but smaller gains for its top students.

Starting in 2011, former secretary of education Arne Duncan offered waivers to states that wanted the flexibility to redesign their accountability systems. In particular, states were allowed to incorporate the use of real student growth measures into their school determinations. This was a much fairer way of evaluating schools' impact on student achievement than looking only at proficiency rates, which are strongly correlated with student demographics, family circumstance, and prior achievement. And, just as significantly, well-designed growth measures can eliminate the temptation for schools to ignore their high achievers.

In 2015, Congress replaced NCLB and its waivers with the ESSA, which maintains NCLB's requirement that states assess students annually in grades 3–8 and once in high school. Under ESSA, states must now use four types of indicators to rate high schools: academic achievement (which can include student growth); graduation rates; growth toward English proficiency for English language learners; and at least one other valid, reliable indicator of school quality or student success. Furthermore, each of the academic indicators (1–3) must carry "substantial" weight and, in the aggregate, must count "much more" than the fourth.

To help states make the most of the ESSA opportunity, we have reviewed how well their present, intended, or most recently employed accountability systems serve high achievers. If a state's system doesn't do a satisfactory job of incentivizing schools to focus on high achievers, we believe that strengthens the case for changing it materially.

States may think we're being premature in evaluating their systems during this time of massive change. Please understand that our primary objective is to identify the design features of an accountability system that works for all students—which we hope will become the prevailing model now that ESEA is reauthorized and states' testing regimes are becoming stable once again.

Here we examine Illinois's plan for rating high school performance under ESSA. We do not examine the quality of the state's standards, tests, or sanctions for low performance.

Part I of this report, released in August 2016, examined Illinois's rating systems for elementary and middle schools.

# How States Can Prioritize High Achievers in Their High School Accountability Systems

In our view, states can and should take four steps to ensure that the needs of high achievers are prioritized under ESSA.

- 1. For the first academic indicator required by ESSA (academic achievement), give high schools incentives for getting more students to an advanced level. Under ESSA, states will continue to track the percentage of students who attain proficiency on state tests. They should also give high schools incentives for getting students to an advanced level (such as level four on Smarter Balanced or level five on PARCC). For example, they might create an achievement index that gives schools partial credit for getting students to a basic level, full credit for getting students to a proficient level, and additional credit for getting students to an advanced level. (It's not entirely clear from the Department of Education's proposed regulations whether this will be allowed, though we don't see anything in the law prohibiting it.)
- 2. Use the flexibility provided by ESSA to rate high schools using a true growth model—that is, one that includes the progress of individual students at all achievement levels and not just those who are low-performing or below the "proficient" line. Regrettably, some states still don't consider individual student growth, don't use it at the high school level, or use a growth-to-proficiency system that continues to encourage schools to ignore the needs of students above (or far above) the proficient level. Using true growth models—such as those that estimate a school's value added or median growth percentile—is preferable.
- 3. When determining summative high school ratings, make growth-across the achievement spectrumcount at least as much as achievement. The Department of Education's proposed regulations under ESSA require states to combine multiple factors into summative school ratings, probably through an index. Each of the first three indicators (achievement, graduation rate, and progress toward English proficiency) must carry "substantial" weight. In our view, states should (and, under ESSA, are free to) make growth count at least as much as achievement does. Otherwise, schools will continue to face an incentive to ignore their high performers. (States that don't yet roll their indicators up to a summative rating for the school receive a "not applicable" designation here.)

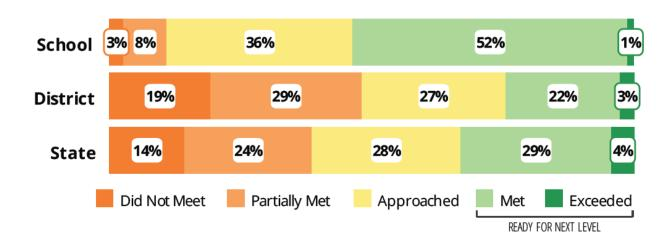
4. Include an indicator that gives high schools an incentive to help able students earn college credit before they graduate. One "indicator of school quality or student success" should be the percentage of students who earn college credit via AP, IB, and/or dual-enrollment programs, which are among the best ways to challenge high performers. It's important that states focus on actual attainment of college credit or the equivalent, not just participation in these programs, lest the incentives encourage the wrong behavior by schools: shoving students into AP, IB, and/or dual enrollment even if they are not prepared to succeed, leading to frustration on their part and potentially harming the experience of their higher-achieving peers. Let us also acknowledge the questionable value of many of today's dual-enrollment programs. Students are often taught not by college professors but by high school teachers, and the "college credit" earned doesn't always transfer to bona fide colleges. States should therefore encourage more high schools to offer AP and IB courses because those come with external exams, which ensure program quality and rigor.

# **DOES ILLINOIS'S HIGH SCHOOL ACCOUNTABILITY SYSTEM PRIORITIZE HIGH ACHIEVERS?**

IND	ICATOR	RATINGS	NOTES
1.	Does the state rate high schools' academic achievement using a model that gives additional credit for students achieving at an advanced level?		Illinois's draft ESSA plan asks stakeholders how its accountability system can avoid "bubble syndrome" (i.e., the tendency of educators to teach to students who are just above or below the standard for proficiency). <sup>2</sup> The best way to accomplish this is to use existing achievement data to construct a performance index instead of relying on raw proficiency rates. (See Exhibit A.)
2.	Does the state rate high schools' growth using a model that includes the progress of all individual students, not just those below the "proficient" line?		Illinois does not estimate student growth at the high school level. <sup>3</sup>
3.	When calculating summative high school ratings, does the state assign at least as much weight to "growth for all students" as it does to achievement?		Illinois does not estimate student growth at the high school level.
4.	Does the state rate high schools' success in helping students earn college credit before graduating via AP, IB, and/or dual-enrollment programs?		Illinois's draft ESSA plan suggests that it may include access to AP/IB coursework as an indicator of high school quality, which we believe would be a mistake. Rather than rewarding access, which encourages schools to enroll students in courses for which they may not be prepared, Illinois should award points for the proportion of a schools' students who earn a three on an AP exam or a four on an IB exam. <sup>4</sup>



# **EXHIBIT A^5**



### **ENDNOTES**

- Michael J. Petrilli, et al., *High Stakes for High Achievers: State Accountability in the Age of ESSA*, pages 93–97, (District of Columbia: Thomas B. Fordham Institute, 2016), https://edexcellence.net/publications/high-stakes-forhigh-achievers.
- "Every Student Succeeds Act (ESSA) State Plan: Draft #1," Illinois State Board of Education, page 21, accessed
   October 5, 2016, http://www.isbe.net/ESSA/pdf/ESSA-Illinois-State-Plan-draft-1.pdf
- 3. "Fact Sheet: New Growth Model Using Value Tables," Illinois State Board of Education, accessed July 12, 2016, http://www.isbe.state.il.us/GMWG/pdf/gmvt-fact-sheet-0813.pdf
- 4. "Every Student Succeeds Act (ESSA) State Plan: Draft #1," page 18.
- 5. "Illinois At-A-Glance Report Card 2014-2015 Brooks College Prep Academy HS," page 1, accessed July 18, 2016, http://iirc.niu.edu/AtAGlancePDF/PrintToPdf.aspx?RCDTS=150162990250788.

# INDIANA



Several features of Indiana's accountability system encourage high schools to pay attention to their high-achieving students. Rewarding schools that help students achieve at an advanced level on state tests would further improve the system.

# THE PURPOSE OF THIS ANALYSIS

The Every Student Succeeds Act (ESSA) grants states more authority over their school accountability systems than did its predecessor, No Child Left Behind (NCLB). Consequently, states now have an opportunity to design school rating systems that improve upon the NCLB model, especially when it comes to high achievers.

NCLB meant well (as did many state accountability systems that preceded it), but it had a pernicious flaw: it strongly incentivized schools to focus exclusively on low-performing students' "proficiency" and high school graduation rates, ignoring the educational needs of high achievers, who were likely to pass state reading and math tests and earn a diploma regardless of what happened in the classroom. This may be why the United States has seen significant achievement growth and much higher graduation rates for its lowest-performing students over the last twenty years but smaller gains for its top students.

Starting in 2011, former secretary of education Arne Duncan offered waivers to states that wanted the flexibility to redesign their accountability systems. In particular, states were allowed to incorporate the use of real student growth measures into their school determinations. This was a much fairer way of evaluating schools' impact on student achievement than looking only at proficiency rates, which are strongly correlated with student demographics, family circumstance, and prior achievement. And, just as significantly, well-designed growth measures can eliminate the temptation for schools to ignore their high achievers.

In 2015, Congress replaced NCLB and its waivers with the ESSA, which maintains NCLB's requirement that states assess students annually in grades 3–8 and once in high school. Under ESSA, states must now use four types of indicators to rate high schools: academic achievement (which can include student growth); graduation rates; growth toward English proficiency for English language learners; and at least one other valid, reliable indicator of school quality or student success. Furthermore, each of the academic indicators (1–3) must carry "substantial" weight and, in the aggregate, must count "much more" than the fourth.

To help states make the most of the ESSA opportunity, we have reviewed how well their present, intended, or most recently employed accountability systems serve high achievers. If a state's system doesn't do a satisfactory job of incentivizing schools to focus on high achievers, we believe that strengthens the case for changing it materially.

States may think we're being premature in evaluating their systems during this time of massive change. Please understand that our primary objective is to identify the design features of an accountability system that works for all students—which we hope will become the prevailing model now that ESEA is reauthorized and states' testing regimes are becoming stable once again.

Here we examine Indiana's system for rating high school performance during the 2015–16 school year—the most recent year for which information is available. We do not examine the quality of the state's standards, tests, or sanctions for low performance.

Part I of this report, released in August 2016, examined Indiana's rating systems for elementary and middle schools.

### How States Can Prioritize High Achievers in Their High School Accountability Systems

In our view, states can and should take four steps to ensure that the needs of high achievers are prioritized under ESSA.

- 1. For the first academic indicator required by ESSA (academic achievement), give high schools incentives for getting more students to an advanced level. Under ESSA, states will continue to track the percentage of students who attain proficiency on state tests. They should also give high schools incentives for getting students to an advanced level (such as level four on Smarter Balanced or level five on PARCC). For example, they might create an achievement index that gives schools partial credit for getting students to a basic level, full credit for getting students to a proficient level, and additional credit for getting students to an advanced level. (It's not entirely clear from the Department of Education's proposed regulations whether this will be allowed, though we don't see anything in the law prohibiting it.)
- 2. Use the flexibility provided by ESSA to rate high schools using a true growth model—that is, one that includes the progress of individual students at all achievement levels and not just those who are low-performing or below the "proficient" line. Regrettably, some states still don't consider individual student growth, don't use it at the high school level, or use a growth-to-proficiency system that continues to encourage schools to ignore the needs of students above (or far above) the proficient level. Using true growth models—such as those that estimate a school's value added or median growth percentile—is preferable.
- 3. When determining summative high school ratings, make growth—across the achievement spectrum count at least as much as achievement. The Department of Education's proposed regulations under ESSA require states to combine multiple factors into summative school ratings, probably through an index. Each of the first three indicators (achievement, graduation rate, and progress toward English proficiency) must carry "substantial" weight. In our view, states should (and, under ESSA, are free to) make growth count at least as much as achievement does. Otherwise, schools will continue to face an incentive to ignore their high performers. (States that don't yet roll their indicators up to a summative rating for the school receive a "not applicable" designation here.)

4. Include an indicator that gives high schools an incentive to help able students earn college credit before they graduate. One "indicator of school quality or student success" should be the percentage of students who earn college credit via AP, IB, and/or dual-enrollment programs, which are among the best ways to challenge high performers. It's important that states focus on actual attainment of college credit or the equivalent, not just participation in these programs, lest the incentives encourage the wrong behavior by schools: shoving students into AP, IB, and/or dual enrollment even if they are not prepared to succeed, leading to frustration on their part and potentially harming the experience of their higher-achieving peers. Let us also acknowledge the questionable value of many of today's dual-enrollment programs. Students are often taught not by college professors but by high school teachers, and the "college credit" earned doesn't always transfer to bona fide colleges. States should therefore encourage more high schools to offer AP and IB courses because those come with external exams, which ensure program quality and rigor.

### **DOES INDIANA'S HIGH SCHOOL ACCOUNTABILITY SYSTEM PRIORITIZE HIGH ACHIEVERS?**

IND	INDICATOR		NOTES
1.	Does the state rate high schools' academic achievement using a model that gives additional credit for students achieving at an advanced level?		Indiana does not give additional credit for students achieving at an advanced level. <sup>2</sup>
2.	Does the state rate high schools' growth using a model that includes the progress of all individual students, not just those below the "proficient" line?	$\star$	Indiana uses a categorical growth model. <sup>3</sup> A categorical growth model compares the performance-level categories students fall into from one year to the next.
3.	When calculating summative high school ratings, does the state assign at least as much weight to "growth for all students" as it does to achievement?	$\star$	At the high school level, "growth for all students" and achievement each count for 20 percent of a school's summative rating. <sup>4</sup> (See Exhibit A.)
4.	Does the state rate high schools' success in helping students earn college credit before graduating via AP, IB, and/or dual-enrollment programs?		Indiana rates high schools' success in helping students earn college credit before graduating via AP, IB, or dual enrollment programs. <sup>5</sup> (See Exhibit B.)

# **EXHIBIT** $A^6$

# **CALCULATING THE FINAL GRADE**

To calculate the final A-F grade:

- For schools that DO NOT have grade 12: (Overall Performance Score \* 50%) + (Overall Growth Score \* 50%) = Final Points
- For schools that DO have grade 12 but DO NOT have any combination of grades K-8: (Overall Performance Score \* 20%) + (Overall Growth Score \* 20%) + (Multiple Measures Score \* 60%) = Final Points
- For schools that DO have grades 3-10 and 12:

Calculate % of students in the school enrolled in grades 3-8 (EW<sub>3-8</sub>) Calculate % of students in the school enrolled in grades 9-12 (EW<sub>9-12</sub>) **Overall performance score** = [(EW<sub>3-8</sub> \* 50% \* Performance score) + (EW<sub>9-12</sub> \* 20% \* Performance score)] **Overall growth score** = [(EW<sub>3-8</sub> \* 50% \* Growth score) + (EW<sub>9-12</sub> \* 20% \* Growth score)] **Overall MM score** = (EW<sub>9-12</sub> \* 60% \* Multiple Measures score) **Final Grade** = Overall performance score + overall growth score + overall multiple measures score



# **EXHIBIT \mathbf{B}^7**

# **Student MULTIPLE MEASURES: Sample Calculation**

# High School XYZ (Grades 9-12)

### Example

#### **Graduation Rate:**

 88 of 100 students in the current year cohort graduated in four years Four year graduation rate = 88.0%

#### Graduation rate score = (88.0% \* 100) = 88.0 points

• For last year's cohort, High School XYZ's four-year graduation rate was 92%. For the same cohort, the five-year graduation rate was 97%.

Graduation rate bonus score = (97 - 92) = 5 points

Overall Graduation Rate Score = (88.0 + 5) = 93.0

#### **College and Career Readiness:**

 44 of 88 students in the graduating four-year cohort earned a college and career readiness measure (passing IB, passing AP, earning dual credit, and/or earning Industry Certification)

College and Career Readiness Score = (44 / 88 = 50%. 50% is > 25%). Above 25% = 100 points

Overall Multiple Measures Score = (93 + 100) / 2 = 96.5 points



# **ENDNOTES**

- Michael J. Petrilli, et al., *High Stakes for High Achievers: State Accountability in the Age of ESSA*, pages 98–103, (District of Columbia: Thomas B. Fordham Institute, 2016), https://edexcellence.net/publications/high-stakes-forhigh-achievers.
- 2. "The NEW A-F Accountability System," Indiana Department of Education, page 6, accessed July 22, 2016, http://www.doe.in.gov/sites/default/files/accountability/accountability-presentationadvanced.pdf.
- 3. "Growth," Indiana Department of Education, accessed July 22, 2016, http://www.doe.in.gov/accountability/ growth.
- 4. "The NEW A-F Accountability System," page 23.
- 5. lbid., 19, 24.
- 6. Ibid., 23.
- 7. lbid., 20.





Iowa includes high-achieving students in its growth model but its accountability system does little else to encourage schools to pay attention to them. Rewarding schools that help students achieve at an advanced level and earn college credit before graduation would improve the system.

# **THE PURPOSE OF THIS ANALYSIS**

The Every Student Succeeds Act (ESSA) grants states more authority over their school accountability systems than did its predecessor, No Child Left Behind (NCLB). Consequently, states now have an opportunity to design school rating systems that improve upon the NCLB model, especially when it comes to high achievers.

NCLB meant well (as did many state accountability systems that preceded it), but it had a pernicious flaw: it strongly incentivized schools to focus exclusively on low-performing students' "proficiency" and high school graduation rates, ignoring the educational needs of high achievers, who were likely to pass state reading and math tests and earn a diploma regardless of what happened in the classroom. This may be why the United States has seen significant achievement growth and much higher graduation rates for its lowest-performing students over the last twenty years but smaller gains for its top students.

Starting in 2011, former secretary of education Arne Duncan offered waivers to states that wanted the flexibility to redesign their accountability systems. In particular, states were allowed to incorporate the use of real student growth measures into their school determinations. This was a much fairer way of evaluating schools' impact on student achievement than looking only at proficiency rates, which are strongly correlated with student demographics, family circumstance, and prior achievement. And, just as significantly, well-designed growth measures can eliminate the temptation for schools to ignore their high achievers.

In 2015, Congress replaced NCLB and its waivers with the ESSA, which maintains NCLB's requirement that states assess students annually in grades 3–8 and once in high school. Under ESSA, states must now use four types of indicators to rate high schools: academic achievement (which can include student growth); graduation rates; growth toward English proficiency for English language learners; and at least one other valid, reliable indicator of school quality or student success. Furthermore, each of the academic indicators (1–3) must carry "substantial" weight and, in the aggregate, must count "much more" than the fourth.

To help states make the most of the ESSA opportunity, we have reviewed how well their present, intended, or most recently employed accountability systems serve high achievers. If a state's system doesn't do a satisfactory job of incentivizing schools to focus on high achievers, we believe that strengthens the case for changing it materially.

States may think we're being premature in evaluating their systems during this time of massive change. Please understand that our primary objective is to identify the design features of an accountability system that works for all students—which we hope will become the prevailing model now that ESEA is reauthorized and states' testing regimes are becoming stable once again.

Here we examine lowa's system for rating high school performance during the 2015–16 school year—the most recent year for which information is available. We do not examine the quality of the state's standards, tests, or sanctions for low performance.

Part I of this report, released in August 2016, examined Iowa's rating systems for elementary and middle schools.<sup>1</sup>

### How States Can Prioritize High Achievers in Their High School Accountability Systems

In our view, states can and should take four steps to ensure that the needs of high achievers are prioritized under ESSA.

- 1. For the first academic indicator required by ESSA (academic achievement), give high schools incentives for getting more students to an advanced level. Under ESSA, states will continue to track the percentage of students who attain proficiency on state tests. They should also give high schools incentives for getting students to an advanced level (such as level four on Smarter Balanced or level five on PARCC). For example, they might create an achievement index that gives schools partial credit for getting students to a basic level, full credit for getting students to a proficient level, and additional credit for getting students to an advanced level. (It's not entirely clear from the Department of Education's proposed regulations whether this will be allowed, though we don't see anything in the law prohibiting it.)
- 2. Use the flexibility provided by ESSA to rate high schools using a true growth model—that is, one that includes the progress of individual students at all achievement levels and not just those who are low-performing or below the "proficient" line. Regrettably, some states still don't consider individual student growth, don't use it at the high school level, or use a growth-to-proficiency system that continues to encourage schools to ignore the needs of students above (or far above) the proficient level. Using true growth models—such as those that estimate a school's value added or median growth percentile—is preferable.
- 3. When determining summative high school ratings, make growth—across the achievement spectrum count at least as much as achievement. The Department of Education's proposed regulations under ESSA require states to combine multiple factors into summative school ratings, probably through an index. Each of the first three indicators (achievement, graduation rate, and progress toward English proficiency) must carry "substantial" weight. In our view, states should (and, under ESSA, are free to) make growth count at least as much as achievement does. Otherwise, schools will continue to face an incentive to ignore their high performers. (States that don't yet roll their indicators up to a summative rating for the school receive a "not applicable" designation here.)

4. Include an indicator that gives high schools an incentive to help able students earn college credit before they graduate. One "indicator of school quality or student success" should be the percentage of students who earn college credit via AP, IB, and/or dual-enrollment programs, which are among the best ways to challenge high performers. It's important that states focus on actual attainment of college credit or the equivalent, not just participation in these programs, lest the incentives encourage the wrong behavior by schools: shoving students into AP, IB, and/or dual enrollment even if they are not prepared to succeed, leading to frustration on their part and potentially harming the experience of their higher-achieving peers. Let us also acknowledge the questionable value of many of today's dual-enrollment programs. Students are often taught not by college professors but by high school teachers, and the "college credit" earned doesn't always transfer to bona fide colleges. States should therefore encourage more high schools to offer AP and IB courses because those come with external exams, which ensure program quality and rigor.

### **DOES IOWA'S HIGH SCHOOL ACCOUNTABILITY SYSTEM PRIORITIZE HIGH ACHIEVERS?**

IND	INDICATOR		NOTES
1.	Does the state rate high schools' academic achievement using a model that gives additional credit for students achieving at an advanced level?		lowa does not give additional credit for students achieving at an advanced level. <sup>2</sup>
2.	Does the state rate high schools' growth using a model that includes the progress of all individual students, not just those below the "proficient" line?	$\star$	lowa uses a gain-score model. <sup>3</sup> A gain-score model measures the absolute improvement in students' achievement (in points) using a common scale.
3.	When calculating summative high school ratings, does the state assign at least as much weight to "growth for all students" as it does to achievement?	$\star$	At the high school level, "growth for all students" and achievement (in ELA and math) each count for 22.5 percent of a school's summative rating. <sup>4</sup> (See Exhibit A.)
4.	Does the state rate high schools' success in helping students earn college credit before graduating via AP, IB, and/or dual-enrollment programs?		lowa does not rate high schools' success in helping students earn college credit before graduating. <sup>5</sup>

### **EXHIBIT A^6**

Measures	High School	Middle School	Elementary School
Proficiency	22.2%	25.0%	28.6%
Closing Achievement Gap	22.2%	25.0%	28.6%
College and Career Ready Growth	11.1%	12.5%	14.3%
Annual Expected Growth	11.1%	12.5%	14.3%
College and Career Readiness	11.1%	12.5%	NA
Graduation Rate	11.1%	NA	NA
Attendance	5.6%	6.3%	7.1%
Staff Retention	5.6%	6.3%	7.1%
	100.0%	100.0%	100.0%

#### **ENDNOTES**

- Michael J. Petrilli, et al., *High Stakes for High Achievers: State Accountability in the Age of ESSA*, pages 104–109, (District of Columbia: Thomas B. Fordham Institute, 2016), https://edexcellence.net/publications/high-stakes-forhigh-achievers.
- "Iowa School Report Card –Technical Guide," Iowa Department of Education, page 6, accessed July, 14 2016, http://reports.educateiowa.gov/schoolreportcard/content/Technical%20Guide-Iowa%20Report%20Card%20 v1\_1.pdf.
- 3. lbid., 10–11.
- 4. Ibid., 6.
- 5. Ibid.

## Kansas



Kansas includes high-achieving students in its growth model, but its high school report cards provide parents and policymakers with little information about how well these students are served.

#### THE PURPOSE OF THIS ANALYSIS

The Every Student Succeeds Act (ESSA) grants states more authority over their school accountability systems than did its predecessor, No Child Left Behind (NCLB). Consequently, states now have an opportunity to design school rating systems that improve upon the NCLB model, especially when it comes to high achievers.

NCLB meant well (as did many state accountability systems that preceded it), but it had a pernicious flaw: it strongly incentivized schools to focus exclusively on low-performing students' "proficiency" and high school graduation rates, ignoring the educational needs of high achievers, who were likely to pass state reading and math tests and earn a diploma regardless of what happened in the classroom. This may be why the United States has seen significant achievement growth and much higher graduation rates for its lowest-performing students over the last twenty years but smaller gains for its top students.

Starting in 2011, former secretary of education Arne Duncan offered waivers to states that wanted the flexibility to redesign their accountability systems. In particular, states were allowed to incorporate the use of real student growth measures into their school determinations. This was a much fairer way of evaluating schools' impact on student achievement than looking only at proficiency rates, which are strongly correlated with student demographics, family circumstance, and prior achievement. And, just as significantly, well-designed growth measures can eliminate the temptation for schools to ignore their high achievers.

In 2015, Congress replaced NCLB and its waivers with the ESSA, which maintains NCLB's requirement that states assess students annually in grades 3–8 and once in high school. Under ESSA, states must now use four types of indicators to rate high schools: academic achievement (which can include student growth); graduation rates; growth toward English proficiency for English language learners; and at least one other valid, reliable indicator of school quality or student success. Furthermore, each of the academic indicators (1–3) must carry "substantial" weight and, in the aggregate, must count "much more" than the fourth.

To help states make the most of the ESSA opportunity, we have reviewed how well their present, intended, or most recently employed accountability systems serve high achievers. If a state's system doesn't do a satisfactory job of incentivizing schools to focus on high achievers, we believe that strengthens the case for changing it materially.

States may think we're being premature in evaluating their systems during this time of massive change. Please understand that our primary objective is to identify the design features of an accountability system that works for all students—which we hope will become the prevailing model now that ESEA is reauthorized and states' testing regimes are becoming stable once again.

Here we examine Kansas's system for rating high school performance during the 2014–15 school year—the most recent year for which information is available. We do not examine the quality of the state's standards, tests, or sanctions for low performance.

Part I of this report, released in August 2016, examined Kansas's rating systems for elementary and middle schools.

#### How States Can Prioritize High Achievers in Their High School Accountability Systems

In our view, states can and should take four steps to ensure that the needs of high achievers are prioritized under ESSA.

- 1. For the first academic indicator required by ESSA (academic achievement), give high schools incentives for getting more students to an advanced level. Under ESSA, states will continue to track the percentage of students who attain proficiency on state tests. They should also give high schools incentives for getting students to an advanced level (such as level four on Smarter Balanced or level five on PARCC). For example, they might create an achievement index that gives schools partial credit for getting students to a basic level, full credit for getting students to a proficient level, and additional credit for getting students to an advanced level. (It's not entirely clear from the Department of Education's proposed regulations whether this will be allowed, though we don't see anything in the law prohibiting it.)
- 2. Use the flexibility provided by ESSA to rate high schools using a true growth model—that is, one that includes the progress of individual students at all achievement levels and not just those who are low-performing or below the "proficient" line. Regrettably, some states still don't consider individual student growth, don't use it at the high school level, or use a growth-to-proficiency system that continues to encourage schools to ignore the needs of students above (or far above) the proficient level. Using true growth models—such as those that estimate a school's value added or median growth percentile—is preferable.
- 3. When determining summative high school ratings, make growth-across the achievement spectrumcount at least as much as achievement. The Department of Education's proposed regulations under ESSA require states to combine multiple factors into summative school ratings, probably through an index. Each of the first three indicators (achievement, graduation rate, and progress toward English proficiency) must carry "substantial" weight. In our view, states should (and, under ESSA, are free to) make growth count at least as much as achievement does. Otherwise, schools will continue to face an incentive to ignore their high performers. (States that don't yet roll their indicators up to a summative rating for the school receive a "not applicable" designation here.)

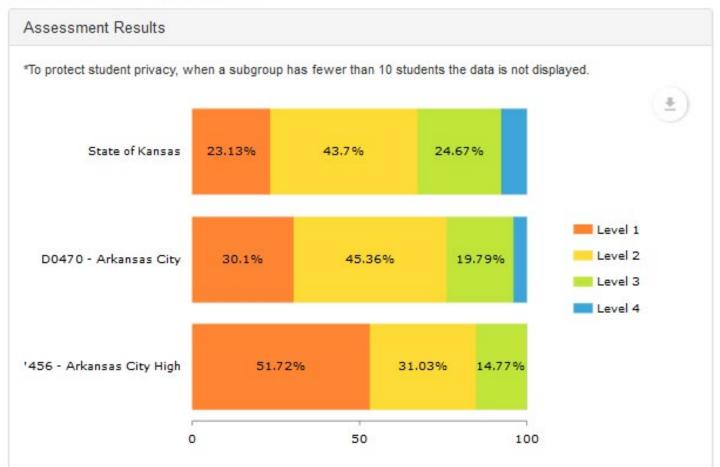
4. Include an indicator that gives high schools an incentive to help able students earn college credit before they graduate. One "indicator of school quality or student success" should be the percentage of students who earn college credit via AP, IB, and/or dual-enrollment programs, which are among the best ways to challenge high performers. It's important that states focus on actual attainment of college credit or the equivalent, not just participation in these programs, lest the incentives encourage the wrong behavior by schools: shoving students into AP, IB, and/or dual enrollment even if they are not prepared to succeed, leading to frustration on their part and potentially harming the experience of their higher-achieving peers. Let us also acknowledge the questionable value of many of today's dual-enrollment programs. Students are often taught not by college professors but by high school teachers, and the "college credit" earned doesn't always transfer to bona fide colleges. States should therefore encourage more high schools to offer AP and IB courses because those come with external exams, which ensure program quality and rigor.

#### **DOES KANSAS'S HIGH SCHOOL ACCOUNTABILITY SYSTEM PRIORITIZE HIGH ACHIEVERS?**

IND	ICATOR	RATINGS	NOTES
1.	Does the state rate high schools' academic achievement using a model that gives additional credit for students achieving at an advanced level?		Kansas does not give additional credit for students achieving at an advanced level. (See Exhibit A.)
2.	Does the state rate high schools' growth using a model that includes the progress of all individual students, not just those below the "proficient" line?	$\mathbf{\star}$	Kansas uses a student growth percentile model. <sup>2</sup> A student growth percentile model compares students to peers with similar achievement in the previous school year by ranking them based on their year-to-year growth.
3.	When calculating summative high school ratings, does the state assign at least as much weight to "growth for all students" as it does to achievement?	NA	Kansas does not have a system for calculating summative school ratings. (See Exhibit A.)
4.	Does the state rate high schools' success in helping students earn college credit before graduating via AP, IB, and/or dual-enrollment programs?	$\sim$	Kansas does not rate high schools' success in helping students earn college credit before graduating. (See Exhibit A.)

### **EXHIBIT A^3**

### Assessment Results



Organization Level					Print	Download
	% Level 1	% Level 2	% Level 3	% Level 4	% Not Tested	
State of Kansas	23.13	43.7	24.67	7.57	0.9	
D0470 - Arkansas City	30.1	45.36	19.79	4.04	0.69	
7456 - Arkansas City High	<mark>51.72</mark>	31.03	14.77	0	2.46	

#### **ENDNOTES**

- Michael J. Petrilli, et al., *High Stakes for High Achievers: State Accountability in the Age of ESSA*, pages 110–115, (District of Columbia: Thomas B. Fordham Institute, 2016), https://edexcellence.net/publications/high-stakes-forhigh-achievers.
- 2. "ESEA Flexibility" Renewal from Kansas June 11, 2015," pages 110, 141, accessed July 19, 2016, http://www.ksde. org/Portals/0/Title%20Programs%20and%20Services/ESEAWaiver/20150611-ESEA-FlexRequest.pdf.
- "Kansas Report Card 2014-2015 Arkansas City High," accessed July 19, 2016, http://ksreportcard.ksd.e.org/ home.aspx?org\_no=D0470&bldg\_no=7456&rptType=1.

# Kentucky



Several features of Kentucky's accountability system encourage high schools to pay attention to highachieving students. Rewarding schools where students earn college credit via AP, IB, or dual enrollment programs would further improve the system.

#### THE PURPOSE OF THIS ANALYSIS

The Every Student Succeeds Act (ESSA) grants states more authority over their school accountability systems than did its predecessor, No Child Left Behind (NCLB). Consequently, states now have an opportunity to design school rating systems that improve upon the NCLB model, especially when it comes to high achievers.

NCLB meant well (as did many state accountability systems that preceded it), but it had a pernicious flaw: it strongly incentivized schools to focus exclusively on low-performing students' "proficiency" and high school graduation rates, ignoring the educational needs of high achievers, who were likely to pass state reading and math tests and earn a diploma regardless of what happened in the classroom. This may be why the United States has seen significant achievement growth and much higher graduation rates for its lowest-performing students over the last twenty years but smaller gains for its top students.

Starting in 2011, former secretary of education Arne Duncan offered waivers to states that wanted the flexibility to redesign their accountability systems. In particular, states were allowed to incorporate the use of real student growth measures into their school determinations. This was a much fairer way of evaluating schools' impact on student achievement than looking only at proficiency rates, which are strongly correlated with student demographics, family circumstance, and prior achievement. And, just as significantly, well-designed growth measures can eliminate the temptation for schools to ignore their high achievers.

In 2015, Congress replaced NCLB and its waivers with the ESSA, which maintains NCLB's requirement that states assess students annually in grades 3–8 and once in high school. Under ESSA, states must now use four types of indicators to rate high schools: academic achievement (which can include student growth); graduation rates; growth toward English proficiency for English language learners; and at least one other valid, reliable indicator of school quality or student success. Furthermore, each of the academic indicators (1–3) must carry "substantial" weight and, in the aggregate, must count "much more" than the fourth.

To help states make the most of the ESSA opportunity, we have reviewed how well their present, intended, or most recently employed accountability systems serve high achievers. If a state's system doesn't do a satisfactory job of incentivizing schools to focus on high achievers, we believe that strengthens the case for changing it materially.

States may think we're being premature in evaluating their systems during this time of massive change. Please understand that our primary objective is to identify the design features of an accountability system that works for all students—which we hope will become the prevailing model now that ESEA is reauthorized and states' testing regimes are becoming stable once again.

Here we examine Kentucky's system for rating high school performance during the 2014–15 school year—the most recent year for which information is available. We do not examine the quality of the state's standards, tests, or sanctions for low performance.

Part I of this report, released in August 2016, examined Kentucky's rating systems for elementary and middle schools.

#### How States Can Prioritize High Achievers in Their High School Accountability Systems

In our view, states can and should take four steps to ensure that the needs of high achievers are prioritized under ESSA.

- 1. For the first academic indicator required by ESSA (academic achievement), give high schools incentives for getting more students to an advanced level. Under ESSA, states will continue to track the percentage of students who attain proficiency on state tests. They should also give high schools incentives for getting students to an advanced level (such as level four on Smarter Balanced or level five on PARCC). For example, they might create an achievement index that gives schools partial credit for getting students to a basic level, full credit for getting students to a proficient level, and additional credit for getting students to an advanced level. (It's not entirely clear from the Department of Education's proposed regulations whether this will be allowed, though we don't see anything in the law prohibiting it.)
- 2. Use the flexibility provided by ESSA to rate high schools using a true growth model—that is, one that includes the progress of individual students at all achievement levels and not just those who are low-performing or below the "proficient" line. Regrettably, some states still don't consider individual student growth, don't use it at the high school level, or use a growth-to-proficiency system that continues to encourage schools to ignore the needs of students above (or far above) the proficient level. Using true growth models—such as those that estimate a school's value added or median growth percentile—is preferable.
- 3. When determining summative high school ratings, make growth—across the achievement spectrum count at least as much as achievement. The Department of Education's proposed regulations under ESSA require states to combine multiple factors into summative school ratings, probably through an index. Each of the first three indicators (achievement, graduation rate, and progress toward English proficiency) must carry "substantial" weight. In our view, states should (and, under ESSA, are free to) make growth count at least as much as achievement does. Otherwise, schools will continue to face an incentive to ignore their high performers. (States that don't yet roll their indicators up to a summative rating for the school receive a "not applicable" designation here.)

4. Include an indicator that gives high schools an incentive to help able students earn college credit before they graduate. One "indicator of school quality or student success" should be the percentage of students who earn college credit via AP, IB, and/or dual-enrollment programs, which are among the best ways to challenge high performers. It's important that states focus on actual attainment of college credit or the equivalent, not just participation in these programs, lest the incentives encourage the wrong behavior by schools: shoving students into AP, IB, and/or dual enrollment even if they are not prepared to succeed, leading to frustration on their part and potentially harming the experience of their higher-achieving peers. Let us also acknowledge the questionable value of many of today's dual-enrollment programs. Students are often taught not by college professors but by high school teachers, and the "college credit" earned doesn't always transfer to bona fide colleges. States should therefore encourage more high schools to offer AP and IB courses because those come with external exams, which ensure program quality and rigor.

#### **DOES KENTUCKY'S HIGH SCHOOL ACCOUNTABILITY SYSTEM PRIORITIZE HIGH ACHIEVERS?**

IND	ICATOR	RATINGS	NOTES
1.	Does the state rate high schools' academic achievement using a model that gives additional credit for students achieving at an advanced level?	$\star$	Kentucky gives additional credit for students achieving at a "distinguished" level. <sup>2</sup>
2.	Does the state rate high schools' growth using a model that includes the progress of all individual students, not just those below the "proficient" line?	$\star$	Kentucky uses a student growth percentile model. <sup>3</sup> A student growth percentile model compares students to peers with similar achievement in the previous school year by ranking them based on their year-to-year growth.
3.	When calculating summative high school ratings, does the state assign at least as much weight to "growth for all students" as it does to achievement?	$\bigstar$	At the high school level, "growth for all students" and achievement each count for 20 percent of a school's summative rating. (See Exhibit A.)
4.	Does the state rate high schools' success in helping students earn college credit before graduating via AP, IB, and/or dual-enrollment programs?		Kentucky does not rate high schools' success in helping students earn college credit before graduating, though it does report school level data on AP performance. <sup>4</sup> (See Exhibit B.)

### **EXHIBIT A^5**

#### How will student performance be used for accountability?

Next-Generation Learners is the main component of Unbridled Learning and is based on many measures of student performance on various tests. Points will be awarded based on how well a school performs on each measure.

- Achievement Just as in the past, elementary and middle school students' scores will be labeled as novice, apprentice, proficient or distinguished. Kentucky's goal is 100 percent proficiency for all students. At high school, achievement is based on end-of-course exams and an on-demand writing test.
- Gap Schools will compare test results for African-American, Hispanic, Native American, special education, low
  income and limited English proficiency students, combined into one gap group, to results for other students who
  aren't in those categories.
- Growth A statistical program will measure how much students' scores are improving from one year to the next.
- College/Career Readiness Schools and districts will provide information about how many students are ready for college and/or careers, based on test scores and certifications earned.
- Graduation Rate Schools and districts will report how many students graduate within four years of high school.

	Elementary	Middle	High
Achievement	30%	28%	20%
Gap	30%	28%	20%
Growth	40%	28%	20%
Readiness for College/Career	n/a	16%	20%
Graduation Rate	n/a	n/a	20%

#### **Calculating Next-Generation Learner Score**

### **EXHIBIT B**<sup>6</sup>

#### **Advanced Placement (AP)**

These are tests that can be taken upon completion of Advanced Placement (AP) courses. Students earning a score of three or above may qualify for college credit. The number of students listed in the Assessment results reflects students tested at a school.

	Advanced Placement - Performance and Participation														
Group	Nui	mber of Takers		Perce	nt of Tota Takers	l Test	Number of Exams Taken		Number of Exams with Scores 3-5			Percent of Exams with Scores 3- 5			
Level	School	District	State	School	District	State	School	District	State	School	District	State	School	District	State
All Students	17	17	31,772	100.0	100.0	100.0	28	28	50,912	3	3	24,437	10.7	10.7	48.0
Male	***	***	13,138			41.4			21,817			11,234			51.5
Female	***	***	17,782			56.0			27,910			12,678			45.4
White (Non-Hispanic)	***	***	26,524			83.5			42,556			20,713			48.7
African American			1,750			5.5			2,489			690			27.7
Hispanic			1,001			3.2			1,573			644			40.9
Asian			1,028			3.2			2,180			1,487			68.2
American Indian or Alaska Native			39			0.1			50			21			42.0
Native Hawaiian or Other Pacific Islander			27			0.1			37			15			40.5
Two or more races			551			1.7			842			342			40.6
Migrant			23			0.1			33			8			24.2
Free/Reduced-Price Meals	***	***	8,756			27.6			13,056			4,122			31.6
Disability-With IEP (Total)			154			0.5			191			61			31.9
Gap Group (non-duplicated)	***	***	9,942			31.3			14,858			4,919			33.1
Limited English Proficiency			41			0.1			46			20			43.5

Note: Percentages may not sum to 100% due to rounding. School results are based on the grades in the school.

\*\*\* Using guidance from the U.S. Department of Education, counts must be displayed for all groups. In order to protect student identification required by the Family Educational Rights and Privacy Act (FERPA), performance results are suppressed.

#### 121

#### **ENDNOTES**

- Michael J. Petrilli, et al., *High Stakes for High Achievers: State Accountability in the Age of ESSA*, pages 116–121, (District of Columbia: Thomas B. Fordham Institute, 2016), https://edexcellence.net/publications/high-stakes-forhigh-achievers.
- "Unbridled learning accountability model," Kentucky Department of Education, page 5, accessed July 20, 2016, http://education.ky.gov/comm/ul/documents/white%20paper%20062612%20final.pdf.
- "PGES Student Growth," Kentucky Department of Education, accessed May 31, 2016, http://education.ky.gov/ teachers/pges/tpges/tpges-student-growth-page.aspx.
- 4. "Unbridled learning accountability model," page 8.
- "A Parent's Guide to School Accountability in Kentucky," Kentucky Department of Education, accessed May 31, 2016, http://education.ky.gov/comm/UL/Documents/Parents%20Guide%20Accountability%20082812.pdf.
- 6. "Kentucky School Report Card Bellevue High School," Kentucky Department of Education, accessed July 20, 2016, https://applications.education.ky.gov/src/Assessment.aspx.

## LOUISIANA



Louisiana's proposed high school accountability system is one of the best in the country for high achievers. Other states should take heed.

#### THE PURPOSE OF THIS ANALYSIS

The Every Student Succeeds Act (ESSA) grants states more authority over their school accountability systems than did its predecessor, No Child Left Behind (NCLB). Consequently, states now have an opportunity to design school rating systems that improve upon the NCLB model, especially when it comes to high achievers.

NCLB meant well (as did many state accountability systems that preceded it), but it had a pernicious flaw: it strongly incentivized schools to focus exclusively on low-performing students' "proficiency" and high school graduation rates, ignoring the educational needs of high achievers, who were likely to pass state reading and math tests and earn a diploma regardless of what happened in the classroom. This may be why the United States has seen significant achievement growth and much higher graduation rates for its lowest-performing students over the last twenty years but smaller gains for its top students.

Starting in 2011, former secretary of education Arne Duncan offered waivers to states that wanted the flexibility to redesign their accountability systems. In particular, states were allowed to incorporate the use of real student growth measures into their school determinations. This was a much fairer way of evaluating schools' impact on student achievement than looking only at proficiency rates, which are strongly correlated with student demographics, family circumstance, and prior achievement. And, just as significantly, well-designed growth measures can eliminate the temptation for schools to ignore their high achievers.

In 2015, Congress replaced NCLB and its waivers with the ESSA, which maintains NCLB's requirement that states assess students annually in grades 3–8 and once in high school. Under ESSA, states must now use four types of indicators to rate high schools: academic achievement (which can include student growth); graduation rates; growth toward English proficiency for English language learners; and at least one other valid, reliable indicator of school quality or student success. Furthermore, each of the academic indicators (1–3) must carry "substantial" weight and, in the aggregate, must count "much more" than the fourth.

To help states make the most of the ESSA opportunity, we have reviewed how well their present, intended, or most recently employed accountability systems serve high achievers. If a state's system doesn't do a satisfactory job of incentivizing schools to focus on high achievers, we believe that strengthens the case for changing it materially.

States may think we're being premature in evaluating their systems during this time of massive change. Please understand that our primary objective is to identify the design features of an accountability system that works for all students—which we hope will become the prevailing model now that ESEA is reauthorized and states' testing regimes are becoming stable once again.

Here we examine Louisiana's plan for rating high school performance under ESSA. We do not examine the quality of the state's standards, tests, or sanctions for low performance.

Part I of this report, released in August 2016, examined Louisiana's rating systems for elementary and middle schools.

#### How States Can Prioritize High Achievers in Their High School Accountability Systems

In our view, states can and should take four steps to ensure that the needs of high achievers are prioritized under ESSA.

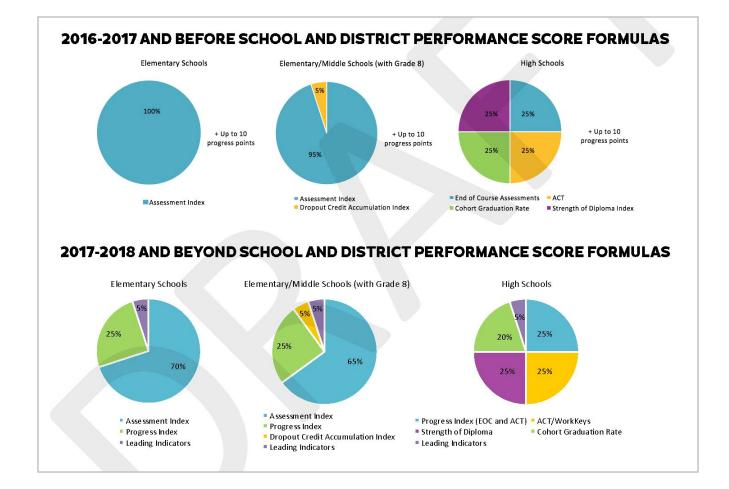
- 1. For the first academic indicator required by ESSA (academic achievement), give high schools incentives for getting more students to an advanced level. Under ESSA, states will continue to track the percentage of students who attain proficiency on state tests. They should also give high schools incentives for getting students to an advanced level (such as level four on Smarter Balanced or level five on PARCC). For example, they might create an achievement index that gives schools partial credit for getting students to a basic level, full credit for getting students to a proficient level, and additional credit for getting students to an advanced level. (It's not entirely clear from the Department of Education's proposed regulations whether this will be allowed, though we don't see anything in the law prohibiting it.)
- 2. Use the flexibility provided by ESSA to rate high schools using a true growth model—that is, one that includes the progress of individual students at all achievement levels and not just those who are low-performing or below the "proficient" line. Regrettably, some states still don't consider individual student growth, don't use it at the high school level, or use a growth-to-proficiency system that continues to encourage schools to ignore the needs of students above (or far above) the proficient level. Using true growth models—such as those that estimate a school's value added or median growth percentile—is preferable.
- 3. When determining summative high school ratings, make growth-across the achievement spectrumcount at least as much as achievement. The Department of Education's proposed regulations under ESSA require states to combine multiple factors into summative school ratings, probably through an index. Each of the first three indicators (achievement, graduation rate, and progress toward English proficiency) must carry "substantial" weight. In our view, states should (and, under ESSA, are free to) make growth count at least as much as achievement does. Otherwise, schools will continue to face an incentive to ignore their high performers. (States that don't yet roll their indicators up to a summative rating for the school receive a "not applicable" designation here.)

4. Include an indicator that gives high schools an incentive to help able students earn college credit before they graduate. One "indicator of school quality or student success" should be the percentage of students who earn college credit via AP, IB, and/or dual-enrollment programs, which are among the best ways to challenge high performers. It's important that states focus on actual attainment of college credit or the equivalent, not just participation in these programs, lest the incentives encourage the wrong behavior by schools: shoving students into AP, IB, and/or dual enrollment even if they are not prepared to succeed, leading to frustration on their part and potentially harming the experience of their higher-achieving peers. Let us also acknowledge the questionable value of many of today's dual-enrollment programs. Students are often taught not by college professors but by high school teachers, and the "college credit" earned doesn't always transfer to bona fide colleges. States should therefore encourage more high schools to offer AP and IB courses because those come with external exams, which ensure program quality and rigor.

#### DOES LOUISIANA'S HIGH SCHOOL ACCOUNTABILITY SYSTEM PRIORITIZE HIGH ACHIEVERS?

IND	ICATOR	RATINGS	NOTES
1.	Does the state rate high schools' academic achievement using a model that gives additional credit for students achieving at an advanced level?	$\mathbf{\star}$	Louisiana will use a performance index to reward advanced achievement. <sup>2</sup>
2.	Does the state rate high schools' growth using a model that includes the progress of all individual students, not just those below the "proficient" line?	$\star$	Louisiana will use a model that considers the growth of all students (most likely a multivariate value-added model). <sup>3</sup>
3.	When calculating summative high school ratings, does the state assign at least as much weight to "growth for all students" as it does to achievement?	$\bigstar$	Achievement and "growth for all students" will each count for 25 percent of a high school's summative rating. <sup>4</sup> (See Exhibit A.)
4.	Does the state rate high schools' success in helping students earn college credit before graduating via AP, IB, and/or dual-enrollment programs?	$\star$	High schools will earn points for AP, IB, and/or dual enrollment performance and participation. <sup>5</sup>

#### **EXHIBIT** $A^6$



#### **ENDNOTES**

- Michael J. Petrilli, et al., *High Stakes for High Achievers: State Accountability in the Age of ESSA*, pages 122–127, (District of Columbia: Thomas B. Fordham Institute, 2016), https://edexcellence.net/publications/high-stakes-forhigh-achievers.
- "Louisiana Every Student Succeeds Act Framework," Louisiana Department of Education, accessed October 17, 2016, https://www.louisianabelieves.com/docs/default-source/louisiana-believes/essa-framework.pdf?sfvrsn=4.
- 3. Ibid.
- 4. Ibid.
- 5. Ibid.
- 6. Ibid.

## MAINE



Because it is based on proficiency and graduation rates, Maine's accountability system for high schools gives them a strong incentive to ignore their high-achieving students.

#### THE PURPOSE OF THIS ANALYSIS

The Every Student Succeeds Act (ESSA) grants states more authority over their school accountability systems than did its predecessor, No Child Left Behind (NCLB). Consequently, states now have an opportunity to design school rating systems that improve upon the NCLB model, especially when it comes to high achievers.

NCLB meant well (as did many state accountability systems that preceded it), but it had a pernicious flaw: it strongly incentivized schools to focus exclusively on low-performing students' "proficiency" and high school graduation rates, ignoring the educational needs of high achievers, who were likely to pass state reading and math tests and earn a diploma regardless of what happened in the classroom. This may be why the United States has seen significant achievement growth and much higher graduation rates for its lowest-performing students over the last twenty years but smaller gains for its top students.

Starting in 2011, former secretary of education Arne Duncan offered waivers to states that wanted the flexibility to redesign their accountability systems. In particular, states were allowed to incorporate the use of real student growth measures into their school determinations. This was a much fairer way of evaluating schools' impact on student achievement than looking only at proficiency rates, which are strongly correlated with student demographics, family circumstance, and prior achievement. And, just as significantly, well-designed growth measures can eliminate the temptation for schools to ignore their high achievers.

In 2015, Congress replaced NCLB and its waivers with the ESSA, which maintains NCLB's requirement that states assess students annually in grades 3–8 and once in high school. Under ESSA, states must now use four types of indicators to rate high schools: academic achievement (which can include student growth); graduation rates; growth toward English proficiency for English language learners; and at least one other valid, reliable indicator of school quality or student success. Furthermore, each of the academic indicators (1–3) must carry "substantial" weight and, in the aggregate, must count "much more" than the fourth.

To help states make the most of the ESSA opportunity, we have reviewed how well their present, intended, or most recently employed accountability systems serve high achievers. If a state's system doesn't do a satisfactory job of incentivizing schools to focus on high achievers, we believe that strengthens the case for changing it materially.

States may think we're being premature in evaluating their systems during this time of massive change. Please understand that our primary objective is to identify the design features of an accountability system that works for all students—which we hope will become the prevailing model now that ESEA is reauthorized and states' testing regimes are becoming stable once again.

Here we examine Maine's system for rating high school performance during the 2013–14 school year—the most recent year for which information is available. We do not examine the quality of the state's standards, tests, or sanctions for low performance.

Part I of this report, released in August 2016, examined Maine's rating systems for elementary and middle schools.

#### How States Can Prioritize High Achievers in Their High School Accountability Systems

In our view, states can and should take four steps to ensure that the needs of high achievers are prioritized under ESSA.

- 1. For the first academic indicator required by ESSA (academic achievement), give high schools incentives for getting more students to an advanced level. Under ESSA, states will continue to track the percentage of students who attain proficiency on state tests. They should also give high schools incentives for getting students to an advanced level (such as level four on Smarter Balanced or level five on PARCC). For example, they might create an achievement index that gives schools partial credit for getting students to a basic level, full credit for getting students to a proficient level, and additional credit for getting students to an advanced level. (It's not entirely clear from the Department of Education's proposed regulations whether this will be allowed, though we don't see anything in the law prohibiting it.)
- 2. Use the flexibility provided by ESSA to rate high schools using a true growth model—that is, one that includes the progress of individual students at all achievement levels and not just those who are low-performing or below the "proficient" line. Regrettably, some states still don't consider individual student growth, don't use it at the high school level, or use a growth-to-proficiency system that continues to encourage schools to ignore the needs of students above (or far above) the proficient level. Using true growth models—such as those that estimate a school's value added or median growth percentile—is preferable.
- 3. When determining summative high school ratings, make growth—across the achievement spectrum count at least as much as achievement. The Department of Education's proposed regulations under ESSA require states to combine multiple factors into summative school ratings, probably through an index. Each of the first three indicators (achievement, graduation rate, and progress toward English proficiency) must carry "substantial" weight. In our view, states should (and, under ESSA, are free to) make growth count at least as much as achievement does. Otherwise, schools will continue to face an incentive to ignore their high performers. (States that don't yet roll their indicators up to a summative rating for the school receive a "not applicable" designation here.)

4. Include an indicator that gives high schools an incentive to help able students earn college credit before they graduate. One "indicator of school quality or student success" should be the percentage of students who earn college credit via AP, IB, and/or dual-enrollment programs, which are among the best ways to challenge high performers. It's important that states focus on actual attainment of college credit or the equivalent, not just participation in these programs, lest the incentives encourage the wrong behavior by schools: shoving students into AP, IB, and/or dual enrollment even if they are not prepared to succeed, leading to frustration on their part and potentially harming the experience of their higher-achieving peers. Let us also acknowledge the questionable value of many of today's dual-enrollment programs. Students are often taught not by college professors but by high school teachers, and the "college credit" earned doesn't always transfer to bona fide colleges. States should therefore encourage more high schools to offer AP and IB courses because those come with external exams, which ensure program quality and rigor.

#### **DOES MAINE'S HIGH SCHOOL ACCOUNTABILITY SYSTEM PRIORITIZE HIGH ACHIEVERS?**

IND	ICATOR	RATINGS	NOTES
1.	Does the state rate high schools' academic achievement using a model that gives additional credit for students achieving at an advanced level?		Maine does not give additional credit for students achieving at an advanced level. <sup>2</sup> (See Exhibit A.)
2.	Does the state rate high schools' growth using a model that includes the progress of all individual students, not just those below the "proficient" line?		Maine does not estimate student growth at the high school level. <sup>3</sup> (See Exhibit A.)
3.	When calculating summative high school ratings, does the state assign at least as much weight to "growth for all students" as it does to achievement?		Growth plays no role in determining summative high school ratings. <sup>4</sup> (See Exhibit A.)
4.	Does the state rate high schools' success in helping students earn college credit before graduating via AP, IB, and/or dual-enrollment programs?		Maine does not rate high schools' success in helping students earn college credit before graduating. <sup>5</sup> (See Exhibit A.)

#### **EXHIBIT** $A^6$

Edward Little High School		This Sch	ool's Grade	
Principal JAMES MILLER (207) 333-6652 Superintendent KATHERINE GRONDIN (207) 764-6431 School Website www.aubumschl.eduleducation/school/s	chool.php		Grades 11	Previous Grade: C
Measures	School Average Maine Average	School Points	Maximum Available Points	
Math 44.4% The percentage of students who scored proficient or above on the 2012-13 MHSA and the 2012-13 PAAP.	14	44.4	100	How the points translate to a letter grade
Reading 42% The percentage of students who scored proficient or above on the 2012-13 MHSA and the 2012-13 PAAP.	14 13	42.0	100	A = 350 plus B = 300 C = 225 D = 200
Progress Math - All Students 45.3 The most recent 3-year average of math proficiency plus the change from the previous 3-year average. The 3-year comparisons mitigate year-to-year volatility.	12	45.3	100	F = less than 200
e-year comparisons intigate year-to-year containy. Reading - All Students 39.9 The most recent 3-year average of reading proficiency lus the change from the previous 3-year average. The i-year comparisons mitigate year-to-year volatility.	14 13	39.9	100	Calculating the Score
Graduation Rate 4-Year Rate [79.4] This schoof's 2012-13 rate. Multiply by the maximum 50 points for score on this measure. Divide by 2 to get the otal school points.	14	39.7	50	40% 40%
J-Year Rate 79.0 J-Year Rate 79.0 This school's 2012-13 rate. Multiply by the maximum 50 points for score on this measure. Divide by 2 to get the total school points.	14	39.5	50	20% Graduation
Totals		250.7	500	

Assessment participation: State assessments provide important information that informs classroom instruction and school improvement. The participation of all students ensures the progress of all learners is valued and reflected, and provides the most accurate picture of school strengths and challenges. Additionally, schools are required by State and federal law to meet at least a 95 percent participation rate. Participation of less than 90 percent results in an automatic "F" and participation between 90 and 95 percent results in a one letter grade reduction.

This school's participation rate is 91.1%

Reduction for inadequate participation: One Letter Grade

Note: Schools/districts have had an opportunity to verify all data utilized in their report card.



#### 131

#### **ENDNOTES**

- Michael J. Petrilli, et al., *High Stakes for High Achievers: State Accountability in the Age of ESSA*, pages 128–133, (District of Columbia: Thomas B. Fordham Institute, 2016), https://edexcellence.net/publications/high-stakes-forhigh-achievers.
- 2. "Methodology," Maine Department of Education, accessed July 21, 2016, http://www.maine.gov/doe/ schoolreportcards/resources/methodology.html.
- 3. Ibid.
- 4. Ibid.
- 5. Ibid.
- "Maine 2014 Report Card Auburn Public Schools Edward Little High School," Maine Department of Education, accessed July 21, 2016, http://dw.education.maine.gov/DirectoryManager/Web/maine\_report/SnapshotGeneral. aspx.

## MARYLAND



#### ZERO STARS OUT OF THREE

With an accountability system based on proficiency and graduation rates, Maryland gives high schools a strong incentive to ignore their high-achieving students.

#### THE PURPOSE OF THIS ANALYSIS

The Every Student Succeeds Act (ESSA) grants states more authority over their school accountability systems than did its predecessor, No Child Left Behind (NCLB). Consequently, states now have an opportunity to design school rating systems that improve upon the NCLB model, especially when it comes to high achievers.

NCLB meant well (as did many state accountability systems that preceded it), but it had a pernicious flaw: it strongly incentivized schools to focus exclusively on low-performing students' "proficiency" and high school graduation rates, ignoring the educational needs of high achievers, who were likely to pass state reading and math tests and earn a diploma regardless of what happened in the classroom. This may be why the United States has seen significant achievement growth and much higher graduation rates for its lowest-performing students over the last twenty years but smaller gains for its top students.

Starting in 2011, former secretary of education Arne Duncan offered waivers to states that wanted the flexibility to redesign their accountability systems. In particular, states were allowed to incorporate the use of real student growth measures into their school determinations. This was a much fairer way of evaluating schools' impact on student achievement than looking only at proficiency rates, which are strongly correlated with student demographics, family circumstance, and prior achievement. And, just as significantly, well-designed growth measures can eliminate the temptation for schools to ignore their high achievers.

In 2015, Congress replaced NCLB and its waivers with the ESSA, which maintains NCLB's requirement that states assess students annually in grades 3–8 and once in high school. Under ESSA, states must now use four types of indicators to rate high schools: academic achievement (which can include student growth); graduation rates; growth toward English proficiency for English language learners; and at least one other valid, reliable indicator of school quality or student success. Furthermore, each of the academic indicators (1–3) must carry "substantial" weight and, in the aggregate, must count "much more" than the fourth.

To help states make the most of the ESSA opportunity, we have reviewed how well their present, intended, or most recently employed accountability systems serve high achievers. If a state's system doesn't do a satisfactory job of incentivizing schools to focus on high achievers, we believe that strengthens the case for changing it materially.

States may think we're being premature in evaluating their systems during this time of massive change. Please understand that our primary objective is to identify the design features of an accountability system that works for all students—which we hope will become the prevailing model now that ESEA is reauthorized and states' testing regimes are becoming stable once again.

Here we examine Maryland's system for rating high school performance during the 2015–16 school year—the most recent year for which information is available. We do not examine the quality of the state's standards, tests, or sanctions for low performance.

Part I of this report, released in August 2016, examined Maryland's rating systems for elementary and middle schools.

#### How States Can Prioritize High Achievers in Their High School Accountability Systems

In our view, states can and should take four steps to ensure that the needs of high achievers are prioritized under ESSA.

- 1. For the first academic indicator required by ESSA (academic achievement), give high schools incentives for getting more students to an advanced level. Under ESSA, states will continue to track the percentage of students who attain proficiency on state tests. They should also give high schools incentives for getting students to an advanced level (such as level four on Smarter Balanced or level five on PARCC). For example, they might create an achievement index that gives schools partial credit for getting students to a basic level, full credit for getting students to a proficient level, and additional credit for getting students to an advanced level. (It's not entirely clear from the Department of Education's proposed regulations whether this will be allowed, though we don't see anything in the law prohibiting it.)
- 2. Use the flexibility provided by ESSA to rate high schools using a true growth model—that is, one that includes the progress of individual students at all achievement levels and not just those who are low-performing or below the "proficient" line. Regrettably, some states still don't consider individual student growth, don't use it at the high school level, or use a growth-to-proficiency system that continues to encourage schools to ignore the needs of students above (or far above) the proficient level. Using true growth models—such as those that estimate a school's value added or median growth percentile—is preferable.
- 3. When determining summative high school ratings, make growth—across the achievement spectrum count at least as much as achievement. The Department of Education's proposed regulations under ESSA require states to combine multiple factors into summative school ratings, probably through an index. Each of the first three indicators (achievement, graduation rate, and progress toward English proficiency) must carry "substantial" weight. In our view, states should (and, under ESSA, are free to) make growth count at least as much as achievement does. Otherwise, schools will continue to face an incentive to ignore their high performers. (States that don't yet roll their indicators up to a summative rating for the school receive a "not applicable" designation here.)

4. Include an indicator that gives high schools an incentive to help able students earn college credit before they graduate. One "indicator of school quality or student success" should be the percentage of students who earn college credit via AP, IB, and/or dual-enrollment programs, which are among the best ways to challenge high performers. It's important that states focus on actual attainment of college credit or the equivalent, not just participation in these programs, lest the incentives encourage the wrong behavior by schools: shoving students into AP, IB, and/or dual enrollment even if they are not prepared to succeed, leading to frustration on their part and potentially harming the experience of their higher-achieving peers. Let us also acknowledge the questionable value of many of today's dual-enrollment programs. Students are often taught not by college professors but by high school teachers, and the "college credit" earned doesn't always transfer to bona fide colleges. States should therefore encourage more high schools to offer AP and IB courses because those come with external exams, which ensure program quality and rigor.

#### DOES MARYLAND'S HIGH SCHOOL ACCOUNTABILITY SYSTEM PRIORITIZE HIGH ACHIEVERS?

IND	ICATOR	RATINGS	NOTES
1.	Does the state rate high schools' academic achievement using a model that gives additional credit for students achieving at an advanced level?		Maryland does not rate high schools' academic achievement. <sup>2</sup>
2.	Does the state rate high schools' growth using a model that includes the progress of all individual students, not just those below the "proficient" line?		Maryland does not rate high schools' growth. <sup>3</sup>
3.	When calculating summative high school ratings, does the state assign at least as much weight to "growth for all students" as it does to achievement?	NA	Maryland does not calculate summative school ratings. <sup>4</sup> (See Exhibit A.)
4.	Does the state rate high schools' success in helping students earn college credit before graduating via AP, IB, and/or dual-enrollment programs?		Maryland does not rate high schools' success in helping students earn college credit before graduating. <sup>5</sup>

#### EXHIBIT A<sup>6</sup>

### **Mountain Ridge High School**

Allegany County (01:2404)

	Sch	nool	Co	unty	St	ate
Attendance Rate %	2015	2015 2014 2015 2014 2		2015	2015 2014	
Elementary	*	*	≥ 95.0	≥ 95.0	95.4	95.7
Middle	*	*	94.3	94.5	95.0	95.4
High	93.3	93.1	93.6	93.2	92.4	92.7
		5012		5012		52.11
Cohort Graduation Rate%						
Class of 2014 (4-Year Rate)		87.88		91.51		86.39
Class of 2014 (5-Year Rate)	87.88		91.69		88.70	

"\*" indicates no students or fewer than 10 students in category

#### Attendance Rate

Attendance Rate is the percentage of students in school for at least half of the average school day during the school year. Attendance is a school accountability measure for elementary and middle schools. Yearly targets were set for attendance so that by the end of school year 2013-14, the State, schools, and school systems would achieve and maintain an attendance rate of at least 94 percent.

#### Cohort Graduation Rate

The U.S. Department of Education now requires each state to use an adjusted cohort graduation rate for school accountability. The adjusted cohort graduation rate ensures that all students who entered 9th grade together are counted in the graduation rate at the end of 4 years and at the end of 5 years.

The cohort graduation rate data for 2014 is the 4-year rate for the student cohort entering grade nine for the first time in fall 2010 and graduating no later than 2014. The 2014 5-year rate is the same cohort graduating no later than 2015.

#### **Teacher Qualifications**

Secondary Low Poverty

Secondary High Poverty

The percentage of teachers in each category is based on the number of teachers who have credentials and are teaching core academic subjects as defined by the federal government under the No Child Left Behind Act. The core academic subjects are English, reading or language arts, mathematics, science, foreign languages, civics and government, economics, arts, history, and geography. Teachers who are teaching other subjects are not included in the totals.

\*

0.0

6.7 6.0

0.0 17.7 15.7

Standard Professional Certificate A Standard Professional Certificate indicates the teacher meets all certification requirements.

Advanced Professional Certificate The Advanced Professional Certificate requires three years of satisfactory professional school-related experience, and a master's degree or a minimum of 36 semester hours of post baccalaureate course work.

Resident Teacher Certificate The Resident Teacher Certificate is issued to a teacher in an approved alternative preparation program at the request of a local school system superintendent.

Conditional Teacher Certificate. The Conditional Certificate is issued only at the request of a local school system superintendent to an applicant who has a bachelor's degree but does not meet all certification requirements.

Highly Qualified Teachers."Highly qualified" is specifically defined by federal law. Teachers must meet minimum requirements both in content knowledge and teaching skills. Teachers must have a bachelor's degree, full State certification, and demonstrate content knowledge in the subjects they teach.

#### School Progress and Annual Measurable Objectives (AMOs)

On December 10, 2015, President Obama signed the Every Student Succeeds Act (ESSA). In accordance with the U.S. Department of Education's (USED) authority to ensure an orderly transition to ESSA, USED will not require States to identify AMOs for school years 2014-2015 or 2015-2016 for USED's review and approval, nor will USED require States to report performance against AMOs for the 2014-2015 or 2015-2016 school years.

Due to this direction, Maryland will not measure LEAs and schools against AMOs.

### 136

#### **ENDNOTES**

- Michael J. Petrilli, et al., *High Stakes for High Achievers: State Accountability in the Age of ESSA*, pages 134–138, (District of Columbia: Thomas B. Fordham Institute, 2016), https://edexcellence.net/publications/high-stakes-forhigh-achievers.
- 2. "2016 Maryland Report Card," Maryland Department of Education, accessed October 10, 2016, http:// reportcard.msde.maryland.gov/
- 3. Ibid.
- 4. Ibid.
- 5. Ibid.
- "2015 Maryland Report Card Mountain Ridge High School," Maryland Department of Education, accessed July 12, 2016, http://reportcard.msde.maryland.gov/printreports/2015/01/SchoolReports/ English/012404\_2015ReportCard.pdf.

## MASSACHUSETTS



Several features of Massachusetts's accountability system for high schools encourage them to pay attention to high-achieving students. Rewarding schools that help students earn college credit before graduating would further improve the system.

#### THE PURPOSE OF THIS ANALYSIS

The Every Student Succeeds Act (ESSA) grants states more authority over their school accountability systems than did its predecessor, No Child Left Behind (NCLB). Consequently, states now have an opportunity to design school rating systems that improve upon the NCLB model, especially when it comes to high achievers.

NCLB meant well (as did many state accountability systems that preceded it), but it had a pernicious flaw: it strongly incentivized schools to focus exclusively on low-performing students' "proficiency" and high school graduation rates, ignoring the educational needs of high achievers, who were likely to pass state reading and math tests and earn a diploma regardless of what happened in the classroom. This may be why the United States has seen significant achievement growth and much higher graduation rates for its lowest-performing students over the last twenty years but smaller gains for its top students.

Starting in 2011, former secretary of education Arne Duncan offered waivers to states that wanted the flexibility to redesign their accountability systems. In particular, states were allowed to incorporate the use of real student growth measures into their school determinations. This was a much fairer way of evaluating schools' impact on student achievement than looking only at proficiency rates, which are strongly correlated with student demographics, family circumstance, and prior achievement. And, just as significantly, well-designed growth measures can eliminate the temptation for schools to ignore their high achievers.

In 2015, Congress replaced NCLB and its waivers with the ESSA, which maintains NCLB's requirement that states assess students annually in grades 3–8 and once in high school. Under ESSA, states must now use four types of indicators to rate high schools: academic achievement (which can include student growth); graduation rates; growth toward English proficiency for English language learners; and at least one other valid, reliable indicator of school quality or student success. Furthermore, each of the academic indicators (1–3) must carry "substantial" weight and, in the aggregate, must count "much more" than the fourth.

To help states make the most of the ESSA opportunity, we have reviewed how well their present, intended, or most recently employed accountability systems serve high achievers. If a state's system doesn't do a satisfactory job of incentivizing schools to focus on high achievers, we believe that strengthens the case for changing it materially.

States may think we're being premature in evaluating their systems during this time of massive change. Please understand that our primary objective is to identify the design features of an accountability system that works for all students—which we hope will become the prevailing model now that ESEA is reauthorized and states' testing regimes are becoming stable once again.

Here we examine Massachusetts's system for rating high school performance during the 2015–16 school year—the most recent year for which information is available. We do not examine the quality of the state's standards, tests, or sanctions for low performance.

Part I of this report, released in August 2016, examined Massachusetts's rating systems for elementary and middle schools.

#### How States Can Prioritize High Achievers in Their High School Accountability Systems

In our view, states can and should take four steps to ensure that the needs of high achievers are prioritized under ESSA.

- 1. For the first academic indicator required by ESSA (academic achievement), give high schools incentives for getting more students to an advanced level. Under ESSA, states will continue to track the percentage of students who attain proficiency on state tests. They should also give high schools incentives for getting students to an advanced level (such as level four on Smarter Balanced or level five on PARCC). For example, they might create an achievement index that gives schools partial credit for getting students to a basic level, full credit for getting students to a proficient level, and additional credit for getting students to an advanced level. (It's not entirely clear from the Department of Education's proposed regulations whether this will be allowed, though we don't see anything in the law prohibiting it.)
- 2. Use the flexibility provided by ESSA to rate high schools using a true growth model—that is, one that includes the progress of individual students at all achievement levels and not just those who are low-performing or below the "proficient" line. Regrettably, some states still don't consider individual student growth, don't use it at the high school level, or use a growth-to-proficiency system that continues to encourage schools to ignore the needs of students above (or far above) the proficient level. Using true growth models—such as those that estimate a school's value added or median growth percentile—is preferable.
- 3. When determining summative high school ratings, make growth—across the achievement spectrum count at least as much as achievement. The Department of Education's proposed regulations under ESSA require states to combine multiple factors into summative school ratings, probably through an index. Each of the first three indicators (achievement, graduation rate, and progress toward English proficiency) must carry "substantial" weight. In our view, states should (and, under ESSA, are free to) make growth count at least as much as achievement does. Otherwise, schools will continue to face an incentive to ignore their high performers. (States that don't yet roll their indicators up to a summative rating for the school receive a "not applicable" designation here.)

4. Include an indicator that gives high schools an incentive to help able students earn college credit before they graduate. One "indicator of school quality or student success" should be the percentage of students who earn college credit via AP, IB, and/or dual-enrollment programs, which are among the best ways to challenge high performers. It's important that states focus on actual attainment of college credit or the equivalent, not just participation in these programs, lest the incentives encourage the wrong behavior by schools: shoving students into AP, IB, and/or dual enrollment even if they are not prepared to succeed, leading to frustration on their part and potentially harming the experience of their higher-achieving peers. Let us also acknowledge the questionable value of many of today's dual-enrollment programs. Students are often taught not by college professors but by high school teachers, and the "college credit" earned doesn't always transfer to bona fide colleges. States should therefore encourage more high schools to offer AP and IB courses because those come with external exams, which ensure program quality and rigor.

#### DOES MASSACHUSETTS'S HIGH SCHOOL ACCOUNTABILITY SYSTEM PRIORITIZE HIGH ACHIEVERS?

IND	ICATOR	RATINGS	NOTES
1.	Does the state rate high schools' academic achievement using a model that gives additional credit for students achieving at an advanced level?	$\star$	Massachusetts gives additional credit for students achieving at an advanced level. <sup>2</sup> (See Exhibit A.)
2.	Does the state rate high schools' growth using a model that includes the progress of all individual students, not just those below the "proficient" line?	$\star$	Massachusetts uses a student growth percentile model. <sup>3</sup> A student growth percentile model compares students to peers with similar achievement in the previous school year by ranking them based on their year-to-year growth.
3.	When calculating summative high school ratings, does the state assign at least as much weight to "growth for all students" as it does to achievement?	$\star$	"Growth for all students" and achievement (in ELA and math) each count for 29 percent of high schools' summative ratings. <sup>4</sup> (See Exhibit A.)
4.	Does the state rate high schools' success in helping students earn college credit before graduating via AP, IB, and/or dual-enrollment programs?		Massachusetts does not rate high schools' success in helping students earn college credit before graduating. (See Exhibit A.)

### **EXHIBIT A^5**

#### Table 7: Sample PPI calculation

Indicators			2013	2014	2015	
English Language	Narrowing proficiency gaps (CPI)	50	50	75	100	
Arts	Growth (SGP)		25	50	75	
	Extra credit for decreasing % Warning/Failing (≥10%)	0	25	0	0	
	Extra credit for increasing % Advanced (≥ 10%)		0	25	0	
Mathematics	Narrowing proficiency gaps (CPI)	75	50	100	75	
	Growth (SGP)		50	75	100	
	Extra credit for decreasing % Warning/Failing (≥ 10%)	0	0	0	25	
	Extra credit for increasing % Advanced (≥ 10%)	0	0	0	0	
Science	Narrowing proficiency gaps (CPI)		50	50	100	
	Extra credit for decreasing % Warning/Failing (≥ 10%)	0	0	25	25	
	Extra credit for increasing % Advanced (≥ 10%)	0	0	0	25	
High School	Annual dropout rate	75	100	75	100	
	Cohort graduation rate	75	75	75	75	
	Extra credit for reengaging dropouts (2 or more)	-	-	0	25	
English Language Acquisition			-	-	25	
Points awarded for achievement, growth, and high school indicators		375	400	500	625	
Points awarded for extra credit		0	25	50	125	
Total points awarded		375	425	550	750	
Number of achievement, growth, and high school indicators		7	7	7	7	
Annual PPI		54	61	79	107	
Cumulative PPI (2012*1 + 2013*2 + 2014*3 + 2015*4) ÷ 10			84			

#### 141

#### **ENDNOTES**

- Michael J. Petrilli, et al., *High Stakes for High Achievers: State Accountability in the Age of ESSA*, pages 139–144, (District of Columbia: Thomas B. Fordham Institute, 2016), https://edexcellence.net/publications/high-stakes-forhigh-achievers.
- 2. "School Leader's Guide to the 2016 Accountability Determinations," page 7, Massachusetts Department of Education, accessed July 26, 2016, http://www.mass.gov/edu/docs/ese/accountability/annual-reports/school-leaders-guide.pdf.
- 3. Ibid., 5.
- 4. Including science achievement increases the proportion of a high school's summative rating that is determined by achievement to 43 percent. However, because we support a broad curriculum (and growth measures are not as well established for science as they are for ELA and math) we decided to exclude these measures from our calculations for this indicator.
- 5. "School Leader's Guide to the 2016 Accountability Determinations," page 9.

## MICHIGAN



Michigan's accountability system for high schools encourages them to focus on all students' academic progress. Rewarding schools where students achieve at an advanced level and earn college credit before graduating would improve the system.

#### THE PURPOSE OF THIS ANALYSIS

The Every Student Succeeds Act (ESSA) grants states more authority over their school accountability systems than did its predecessor, No Child Left Behind (NCLB). Consequently, states now have an opportunity to design school rating systems that improve upon the NCLB model, especially when it comes to high achievers.

NCLB meant well (as did many state accountability systems that preceded it), but it had a pernicious flaw: it strongly incentivized schools to focus exclusively on low-performing students' "proficiency" and high school graduation rates, ignoring the educational needs of high achievers, who were likely to pass state reading and math tests and earn a diploma regardless of what happened in the classroom. This may be why the United States has seen significant achievement growth and much higher graduation rates for its lowest-performing students over the last twenty years but smaller gains for its top students.

Starting in 2011, former secretary of education Arne Duncan offered waivers to states that wanted the flexibility to redesign their accountability systems. In particular, states were allowed to incorporate the use of real student growth measures into their school determinations. This was a much fairer way of evaluating schools' impact on student achievement than looking only at proficiency rates, which are strongly correlated with student demographics, family circumstance, and prior achievement. And, just as significantly, well-designed growth measures can eliminate the temptation for schools to ignore their high achievers.

In 2015, Congress replaced NCLB and its waivers with the ESSA, which maintains NCLB's requirement that states assess students annually in grades 3–8 and once in high school. Under ESSA, states must now use four types of indicators to rate high schools: academic achievement (which can include student growth); graduation rates; growth toward English proficiency for English language learners; and at least one other valid, reliable indicator of school quality or student success. Furthermore, each of the academic indicators (1–3) must carry "substantial" weight and, in the aggregate, must count "much more" than the fourth.

To help states make the most of the ESSA opportunity, we have reviewed how well their present, intended, or most recently employed accountability systems serve high achievers. If a state's system doesn't do a satisfactory job of incentivizing schools to focus on high achievers, we believe that strengthens the case for changing it materially.

States may think we're being premature in evaluating their systems during this time of massive change. Please understand that our primary objective is to identify the design features of an accountability system that works for all students—which we hope will become the prevailing model now that ESEA is reauthorized and states' testing regimes are becoming stable once again.

Here we examine Michigan's system for rating high school performance during the 2015–16 school year—the most recent year for which information is available. We do not examine the quality of the state's standards, tests, or sanctions for low performance.

Part I of this report, released in August 2016, examined Michigan's rating systems for elementary and middle schools.

#### How States Can Prioritize High Achievers in Their High School Accountability Systems

In our view, states can and should take four steps to ensure that the needs of high achievers are prioritized under ESSA.

- 1. For the first academic indicator required by ESSA (academic achievement), give high schools incentives for getting more students to an advanced level. Under ESSA, states will continue to track the percentage of students who attain proficiency on state tests. They should also give high schools incentives for getting students to an advanced level (such as level four on Smarter Balanced or level five on PARCC). For example, they might create an achievement index that gives schools partial credit for getting students to a basic level, full credit for getting students to a proficient level, and additional credit for getting students to an advanced level. (It's not entirely clear from the Department of Education's proposed regulations whether this will be allowed, though we don't see anything in the law prohibiting it.)
- 2. Use the flexibility provided by ESSA to rate high schools using a true growth model—that is, one that includes the progress of individual students at all achievement levels and not just those who are low-performing or below the "proficient" line. Regrettably, some states still don't consider individual student growth, don't use it at the high school level, or use a growth-to-proficiency system that continues to encourage schools to ignore the needs of students above (or far above) the proficient level. Using true growth models—such as those that estimate a school's value added or median growth percentile—is preferable.
- 3. When determining summative high school ratings, make growth—across the achievement spectrum count at least as much as achievement. The Department of Education's proposed regulations under ESSA require states to combine multiple factors into summative school ratings, probably through an index. Each of the first three indicators (achievement, graduation rate, and progress toward English proficiency) must carry "substantial" weight. In our view, states should (and, under ESSA, are free to) make growth count at least as much as achievement does. Otherwise, schools will continue to face an incentive to ignore their high performers. (States that don't yet roll their indicators up to a summative rating for the school receive a "not applicable" designation here.)

4. Include an indicator that gives high schools an incentive to help able students earn college credit before they graduate. One "indicator of school quality or student success" should be the percentage of students who earn college credit via AP, IB, and/or dual-enrollment programs, which are among the best ways to challenge high performers. It's important that states focus on actual attainment of college credit or the equivalent, not just participation in these programs, lest the incentives encourage the wrong behavior by schools: shoving students into AP, IB, and/or dual enrollment even if they are not prepared to succeed, leading to frustration on their part and potentially harming the experience of their higher-achieving peers. Let us also acknowledge the questionable value of many of today's dual-enrollment programs. Students are often taught not by college professors but by high school teachers, and the "college credit" earned doesn't always transfer to bona fide colleges. States should therefore encourage more high schools to offer AP and IB courses because those come with external exams, which ensure program quality and rigor.

#### **DOES MICHIGAN'S HIGH SCHOOL ACCOUNTABILITY SYSTEM PRIORITIZE HIGH ACHIEVERS?**

INDICATOR		RATINGS	NOTES
1.	Does the state rate high schools' academic achievement using a model that gives additional credit for students achieving at an advanced level?	$\sum_{i=1}^{n}$	Michigan does not give additional credit for students achieving at an advanced level. <sup>2</sup> (See Exhibit A.)
2.	Does the state rate high schools' growth using a model that includes the progress of all individual students, not just those below the "proficient" line?	$\star$	Michigan uses a student growth percentile model. <sup>3</sup> A student growth percentile model compares students to peers with similar achievement in the previous school year by ranking them based on their year-to-year growth.
3.	When calculating summative high school ratings, does the state assign at least as much weight to "growth for all students" as it does to achievement?	$\star$	"Growth for all students" and achievement each count for 50 percent of high schools' summative ratings. <sup>4</sup>
4.	Does the state rate high schools' success in helping students earn college credit before graduating via AP, IB, and/or dual-enrollment programs?		Michigan does not rate high schools' success in helping students earn college credit before graduating. <sup>5</sup>

# **EXHIBIT A^6**

Draft Status Yellow Red Green	Total Points 0 85 0 104 81.73%						
Description and Audits	01.70%						
Proficiency Participation Additi	onal Scorecard Components	Scorecard History					
STUDENT GROUP	ELA (VIEW DETAILS)	MATHEMATICS (VIEW DETAILS)	SCIENCE (VIEW DETAILS)	SOCIAL STUDIES	PROFICIENCY POINTS EARNED / POSSIBLE	CELL COLOR	DEFINITION
NI Students	Green - 2	Green - 2	Green - 2	Green - 2	8/8	Green - 2	Proficiency target was met and 2 points were earned toward Preliminary Status
Bottom 30%	Red - 0	Green - 2	Red - 0	Green - 2	4/8		Proficiency target was not met and no
American Indian or Alaska Native			2	-		Red - 0	points were earned toward Preliminary Status.
Asian	Green - 2	Green - 2	Green - 2	Green - 2	8/8		There were not enough students in the
Black or African American	Green - 2	Green - 2	Green - 2	Green - 2	8/8		subgroup to calculate proficiency (no
Hispanic Or Latino	Green - 2	Green - 2	Green - 2	Green - 2	8/8		points possible).
Native Hawaiian or Pacific Islander	•	-	5	-	-		
Two or More Races	Green - 2	Green - 2	Green - 2	Green - 2	8/8		
White	Green - 2	Green - 2	Green - 2	Green - 2	8/8	1	
Economically Disadvantaged	Green - 2	Green - 2	Green - 2	Green - 2	8/8		
English Language Learners	Green - 2	Green - 2	Green - 2	Green - 2	8/8		
Students with Disabilities	Green - 2	Green - 2	Green - 2	Green - 2	8/8		
Shared Educational Entity	-		-	-	-		

### **ENDNOTES**

- Michael J. Petrilli, et al., *High Stakes for High Achievers: State Accountability in the Age of ESSA*, pages 145–149, (District of Columbia: Thomas B. Fordham Institute, 2016), https://edexcellence.net/publications/high-stakes-forhigh-achievers.
- "2015-16 Accountability: Fall 2016 Student Assessment and Accountability Webcast," accessed October 9, 2016, http://www.michigan.gov/documents/mde/2016\_MDE\_Accountability\_WayneRESAWebcast\_FINAL-jl\_535226\_7. pdf.
- 3. Ibid.
- 4. Ibid.
- 5. Ibid.
- 6. Ibid.

# MINNESOTA



Minnesota's accountability system encourages high schools to focus on all students' academic progress. Rewarding schools where students achieve at a high level and earn college credit before graduating would improve the system.

# THE PURPOSE OF THIS ANALYSIS

The Every Student Succeeds Act (ESSA) grants states more authority over their school accountability systems than did its predecessor, No Child Left Behind (NCLB). Consequently, states now have an opportunity to design school rating systems that improve upon the NCLB model, especially when it comes to high achievers.

NCLB meant well (as did many state accountability systems that preceded it), but it had a pernicious flaw: it strongly incentivized schools to focus exclusively on low-performing students' "proficiency" and high school graduation rates, ignoring the educational needs of high achievers, who were likely to pass state reading and math tests and earn a diploma regardless of what happened in the classroom. This may be why the United States has seen significant achievement growth and much higher graduation rates for its lowest-performing students over the last twenty years but smaller gains for its top students.

Starting in 2011, former secretary of education Arne Duncan offered waivers to states that wanted the flexibility to redesign their accountability systems. In particular, states were allowed to incorporate the use of real student growth measures into their school determinations. This was a much fairer way of evaluating schools' impact on student achievement than looking only at proficiency rates, which are strongly correlated with student demographics, family circumstance, and prior achievement. And, just as significantly, well-designed growth measures can eliminate the temptation for schools to ignore their high achievers.

In 2015, Congress replaced NCLB and its waivers with the ESSA, which maintains NCLB's requirement that states assess students annually in grades 3–8 and once in high school. Under ESSA, states must now use four types of indicators to rate high schools: academic achievement (which can include student growth); graduation rates; growth toward English proficiency for English language learners; and at least one other valid, reliable indicator of school quality or student success. Furthermore, each of the academic indicators (1–3) must carry "substantial" weight and, in the aggregate, must count "much more" than the fourth.

To help states make the most of the ESSA opportunity, we have reviewed how well their present, intended, or most recently employed accountability systems serve high achievers. If a state's system doesn't do a satisfactory job of incentivizing schools to focus on high achievers, we believe that strengthens the case for changing it materially.

States may think we're being premature in evaluating their systems during this time of massive change. Please understand that our primary objective is to identify the design features of an accountability system that works for all students—which we hope will become the prevailing model now that ESEA is reauthorized and states' testing regimes are becoming stable once again.

Here we examine Minnesota's system for rating high school performance during the 2015–16 school year—the most recent year for which information is available. We do not examine the quality of the state's standards, tests, or sanctions for low performance.

Part I of this report, released in August 2016, examined Minnesota's rating systems for elementary and middle schools.<sup>1</sup>

#### How States Can Prioritize High Achievers in Their High School Accountability Systems

In our view, states can and should take four steps to ensure that the needs of high achievers are prioritized under ESSA.

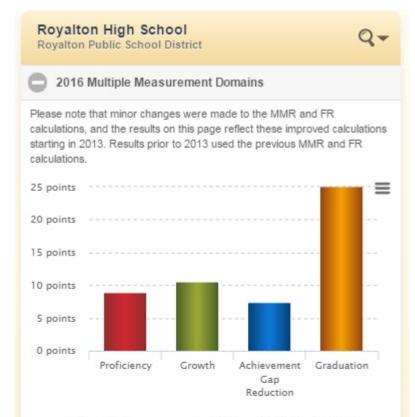
- 1. For the first academic indicator required by ESSA (academic achievement), give high schools incentives for getting more students to an advanced level. Under ESSA, states will continue to track the percentage of students who attain proficiency on state tests. They should also give high schools incentives for getting students to an advanced level (such as level four on Smarter Balanced or level five on PARCC). For example, they might create an achievement index that gives schools partial credit for getting students to a basic level, full credit for getting students to a proficient level, and additional credit for getting students to an advanced level. (It's not entirely clear from the Department of Education's proposed regulations whether this will be allowed, though we don't see anything in the law prohibiting it.)
- 2. Use the flexibility provided by ESSA to rate high schools using a true growth model—that is, one that includes the progress of individual students at all achievement levels and not just those who are low-performing or below the "proficient" line. Regrettably, some states still don't consider individual student growth, don't use it at the high school level, or use a growth-to-proficiency system that continues to encourage schools to ignore the needs of students above (or far above) the proficient level. Using true growth models—such as those that estimate a school's value added or median growth percentile—is preferable.
- 3. When determining summative high school ratings, make growth—across the achievement spectrum count at least as much as achievement. The Department of Education's proposed regulations under ESSA require states to combine multiple factors into summative school ratings, probably through an index. Each of the first three indicators (achievement, graduation rate, and progress toward English proficiency) must carry "substantial" weight. In our view, states should (and, under ESSA, are free to) make growth count at least as much as achievement does. Otherwise, schools will continue to face an incentive to ignore their high performers. (States that don't yet roll their indicators up to a summative rating for the school receive a "not applicable" designation here.)

4. Include an indicator that gives high schools an incentive to help able students earn college credit before they graduate. One "indicator of school quality or student success" should be the percentage of students who earn college credit via AP, IB, and/or dual-enrollment programs, which are among the best ways to challenge high performers. It's important that states focus on actual attainment of college credit or the equivalent, not just participation in these programs, lest the incentives encourage the wrong behavior by schools: shoving students into AP, IB, and/or dual enrollment even if they are not prepared to succeed, leading to frustration on their part and potentially harming the experience of their higher-achieving peers. Let us also acknowledge the questionable value of many of today's dual-enrollment programs. Students are often taught not by college professors but by high school teachers, and the "college credit" earned doesn't always transfer to bona fide colleges. States should therefore encourage more high schools to offer AP and IB courses because those come with external exams, which ensure program quality and rigor.

### **DOES MINNESOTA'S HIGH SCHOOL ACCOUNTABILITY SYSTEM PRIORITIZE HIGH ACHIEVERS?**

IND	ICATOR	RATINGS	NOTES
1.	Does the state rate high schools' academic achievement using a model that gives additional credit for students achieving at an advanced level?		Minnesota does not give additional credit for students achieving at an advanced level. <sup>2</sup>
2.	Does the state rate high schools' growth using a model that includes the progress of all individual students, not just those below the "proficient" line?	$\star$	Minnesota uses a student growth percentile model. <sup>3</sup> A student growth percentile model compares students to peers with similar achievement in the previous school year by ranking them based on their year-to-year growth.
3.	When calculating summative high school ratings, does the state assign at least as much weight to "growth for all students" as it does to achievement?	$\star$	At the high school level, both "growth for all students" and achievement count for 25 percent of a school's summative rating. (See Exhibits A and B.)
4.	Does the state rate high schools' success in helping students earn college credit before graduating via AP, IB, and/or dual-enrollment programs?		Minnesota does not rate high schools' success in helping students earn college credit before graduating. <sup>4</sup>

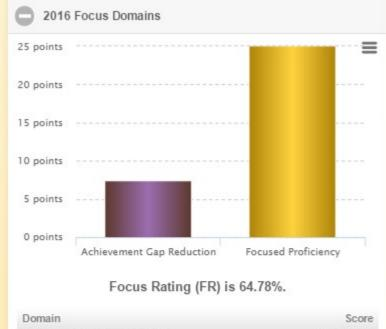
# **EXHIBIT A^5**



#### Multiple Measurements Rating (MMR) is 51.82%.

Domain	Score
Proficiency	8.89 points
Weighted percentage of subgroups reaching targets	35.6%
Growth	10.53 points
Average Growth Z-Score	-0.2165
Achievement Gap Reduction	7.39 points
Achievement Gap Reduction Score	0.4648
Graduation	25.00 points
Weighted percentage of subgroups reaching targets	100.0%
TOTAL POINTS	51.82 points
Possible points	100 points

# **EXHIBIT B**<sup>6</sup>



Domain	Score
Achievement Gap Reduction	7.39 points
Achievement Gap Reduction Score	0.4648
Focused Proficiency	25.00 points
Weighted percentage of subgroups reaching targets	100.0%
TOTAL POINTS	32.39 points
Possible points	50 points

Scores

MMR: 51.82% FR: 64.78%

#### Multiple Measurement Designation

This school has not been designated as a Priority, Focus, Continuous Improvement, Celebration Eligible or Reward School.

#### Current Comparison Group

High School

**Title | Status** 

Did not apply for Title I funding in 2017 (2016-17 school year)

# 152

### **ENDNOTES**

- Michael J. Petrilli, et al., *High Stakes for High Achievers: State Accountability in the Age of ESSA*, pages 150–154, (District of Columbia: Thomas B. Fordham Institute, 2016), https://edexcellence.net/publications/high-stakes-forhigh-achievers.
- "Minnesota Report Card Information Guide," Minnesota Department of Education, accessed July 13, 2016, page 6, http://education.state.mn.us/mdeprod/groups/educ/documents/hiddencontent/bwrl/mdm0/~edisp/ mde034431.pdf.
- "Elementary and Secondary Education Act (ESEA) Flexibility Waiver Frequently Asked Questions," Minnesota Department of Education, accessed July 13, 2016, http://education.state.mn.us/MDE/SchSup/ESEAFlex/ FedAccount/041739.
- 4. "Minnesota Report Card Information Guide."
- 5. "Royalton High School," Minnesota Department of Education, accessed October 10, 2016, http://rc.education. state.mn.us/#MMR/orgId--10485020000\_year--2016\_p--7.
- 6. Ibid.

# MISSISSIPPI



Several features of Mississippi's accountability system encourage high schools to pay attention to their high-achieving students. Rewarding schools that help students achieve at an advanced level on state tests would further improve the system.

# THE PURPOSE OF THIS ANALYSIS

The Every Student Succeeds Act (ESSA) grants states more authority over their school accountability systems than did its predecessor, No Child Left Behind (NCLB). Consequently, states now have an opportunity to design school rating systems that improve upon the NCLB model, especially when it comes to high achievers.

NCLB meant well (as did many state accountability systems that preceded it), but it had a pernicious flaw: it strongly incentivized schools to focus exclusively on low-performing students' "proficiency" and high school graduation rates, ignoring the educational needs of high achievers, who were likely to pass state reading and math tests and earn a diploma regardless of what happened in the classroom. This may be why the United States has seen significant achievement growth and much higher graduation rates for its lowest-performing students over the last twenty years but smaller gains for its top students.

Starting in 2011, former secretary of education Arne Duncan offered waivers to states that wanted the flexibility to redesign their accountability systems. In particular, states were allowed to incorporate the use of real student growth measures into their school determinations. This was a much fairer way of evaluating schools' impact on student achievement than looking only at proficiency rates, which are strongly correlated with student demographics, family circumstance, and prior achievement. And, just as significantly, well-designed growth measures can eliminate the temptation for schools to ignore their high achievers.

In 2015, Congress replaced NCLB and its waivers with the ESSA, which maintains NCLB's requirement that states assess students annually in grades 3–8 and once in high school. Under ESSA, states must now use four types of indicators to rate high schools: academic achievement (which can include student growth); graduation rates; growth toward English proficiency for English language learners; and at least one other valid, reliable indicator of school quality or student success. Furthermore, each of the academic indicators (1–3) must carry "substantial" weight and, in the aggregate, must count "much more" than the fourth.

To help states make the most of the ESSA opportunity, we have reviewed how well their present, intended, or most recently employed accountability systems serve high achievers. If a state's system doesn't do a satisfactory job of incentivizing schools to focus on high achievers, we believe that strengthens the case for changing it materially.

States may think we're being premature in evaluating their systems during this time of massive change. Please understand that our primary objective is to identify the design features of an accountability system that works for all students—which we hope will become the prevailing model now that ESEA is reauthorized and states' testing regimes are becoming stable once again.

Here we examine Mississippi's system for rating high school performance during the 2015–16 school year—the most recent year for which information is available. We do not examine the quality of the state's standards, tests, or sanctions for low performance.

Part I of this report, released in August 2016, examined Mississippi's rating systems for elementary and middle schools.

#### How States Can Prioritize High Achievers in Their High School Accountability Systems

In our view, states can and should take four steps to ensure that the needs of high achievers are prioritized under ESSA.

- 1. For the first academic indicator required by ESSA (academic achievement), give high schools incentives for getting more students to an advanced level. Under ESSA, states will continue to track the percentage of students who attain proficiency on state tests. They should also give high schools incentives for getting students to an advanced level (such as level four on Smarter Balanced or level five on PARCC). For example, they might create an achievement index that gives schools partial credit for getting students to a basic level, full credit for getting students to a proficient level, and additional credit for getting students to an advanced level. (It's not entirely clear from the Department of Education's proposed regulations whether this will be allowed, though we don't see anything in the law prohibiting it.)
- 2. Use the flexibility provided by ESSA to rate high schools using a true growth model—that is, one that includes the progress of individual students at all achievement levels and not just those who are low-performing or below the "proficient" line. Regrettably, some states still don't consider individual student growth, don't use it at the high school level, or use a growth-to-proficiency system that continues to encourage schools to ignore the needs of students above (or far above) the proficient level. Using true growth models—such as those that estimate a school's value added or median growth percentile—is preferable.
- 3. When determining summative high school ratings, make growth—across the achievement spectrum count at least as much as achievement. The Department of Education's proposed regulations under ESSA require states to combine multiple factors into summative school ratings, probably through an index. Each of the first three indicators (achievement, graduation rate, and progress toward English proficiency) must carry "substantial" weight. In our view, states should (and, under ESSA, are free to) make growth count at least as much as achievement does. Otherwise, schools will continue to face an incentive to ignore their high performers. (States that don't yet roll their indicators up to a summative rating for the school receive a "not applicable" designation here.)

4. Include an indicator that gives high schools an incentive to help able students earn college credit before they graduate. One "indicator of school quality or student success" should be the percentage of students who earn college credit via AP, IB, and/or dual-enrollment programs, which are among the best ways to challenge high performers. It's important that states focus on actual attainment of college credit or the equivalent, not just participation in these programs, lest the incentives encourage the wrong behavior by schools: shoving students into AP, IB, and/or dual enrollment even if they are not prepared to succeed, leading to frustration on their part and potentially harming the experience of their higher-achieving peers. Let us also acknowledge the questionable value of many of today's dual-enrollment programs. Students are often taught not by college professors but by high school teachers, and the "college credit" earned doesn't always transfer to bona fide colleges. States should therefore encourage more high schools to offer AP and IB courses because those come with external exams, which ensure program quality and rigor.

#### **DOES MISSISSIPPI'S HIGH SCHOOL ACCOUNTABILITY SYSTEM PRIORITIZE HIGH ACHIEVERS?**

IND	ICATOR	RATINGS	NOTES
1.	Does the state rate high schools' academic achievement using a model that gives additional credit for students achieving at an advanced level?		Mississippi does not give additional credit for students achieving at an advanced level. <sup>2</sup>
2.	Does the state rate high schools' growth using a model that includes the progress of all individual students, not just those below the "proficient" line?	$\star$	Mississippi uses a categorical growth model. <sup>3</sup> A categorical growth model compares the performance-level categories students fall into from one year to the next.
3.	When calculating summative high school ratings, does the state assign at least as much weight to "growth for all students" as it does to achievement?	$\star$	At the high school level, both "growth for all students" and achievement (in reading and math) count for 22 percent of a school's summative rating. (See Exhibit A.)
4.	Does the state rate high schools' success in helping students earn college credit before graduating via AP, IB, and/or dual-enrollment programs?		Mississippi rates high schools' success in helping students earn college credit before graduating through AP and IB coursework. <sup>4</sup>

# **EXHIBIT** $A^5$

# Exhibit A: Components of a School's or District's Accountability Grade, as of 2013-2014 Assessment Year

Components	Without 12th Grade	With 12th Grade	
Components	700 Possible Points	900 Possible Points	
Reading Proficiency	100	100	
Reading Growth-All Students	100	100	
Reading Growth-Low 25% of Students	100	100	
Math Proficiency	100	100	
Math Growth-All Students	100	100	
Math Growth-Low 25% of Students	100	100	
Science Proficiency	100	50	
U.S. History Proficiency		50	
Graduation Rate-All Students*		200	

\*MDE uses a federally approved four-year graduation rate calculation (MISS. CODE ANN. Section 37-17-6 [1972]). See page 26 of the report.

NOTE: MDE does not currently use "college and career readiness" and "acceleration" to calculate a school's or district's grade. However, according to MDE, these components will be included beginning with school year 2015-2016 results. See pages 52-53 of the report for more information on these components.

SOURCE: MDE.

# Exhibit B: MDE Cut-Points for Schools and Districts, as of 2013-2014 Assessment Year

Letter	Cut-Point Range			
Grade	Without 12th grade	With 12 <sup>th</sup> grade		
A	518 or higher	695 or higher		
В	455-517	623-694		
С	400-454	540-622		
D	325-399	422-539		
F	324 or lower	421 or lower		

SOURCE: MDE.

### **ENDNOTES**

- Michael J. Petrilli, et al., *High Stakes for High Achievers: State Accountability in the Age of ESSA*, pages 155–160, (District of Columbia: Thomas B. Fordham Institute, 2016), https://edexcellence.net/publications/high-stakes-forhigh-achievers.
- 2. "Report to the Mississippi Legislature: A Review of the Accountability Standards of the Mississippi Department of Education," Mississippi PEER Committee, pages 16–18, accessed July 26, 2016, http://www.peer.state.ms.us/reports/rpt596.pdf.
- "Mississippi Public School Accountability Standards 2014," Mississippi Department of Education, page 28, accessed July 26, 2016, http://www.mde.k12.ms.us/docs/accreditation-library/2014-mpsas-20140811.
   pdf?sfvrsn=2.
- 4. "Report to the Mississippi Legislature: A Review of the Accountability Standards of the Mississippi Department of Education," pages 13 and 52.
- 5. Ibid., page ix.

# MISSOURI



The Missouri School Improvement Program rewards districts where students achieve at an advanced level. But developing a growth measure for the high school years would give policymakers a better sense of district performance.

# THE PURPOSE OF THIS ANALYSIS

The Every Student Succeeds Act (ESSA) grants states more authority over their school accountability systems than did its predecessor, No Child Left Behind (NCLB). Consequently, states now have an opportunity to design school rating systems that improve upon the NCLB model, especially when it comes to high achievers.

NCLB meant well (as did many state accountability systems that preceded it), but it had a pernicious flaw: it strongly incentivized schools to focus exclusively on low-performing students' "proficiency" and high school graduation rates, ignoring the educational needs of high achievers, who were likely to pass state reading and math tests and earn a diploma regardless of what happened in the classroom. This may be why the United States has seen significant achievement growth and much higher graduation rates for its lowest-performing students over the last twenty years but smaller gains for its top students.

Starting in 2011, former secretary of education Arne Duncan offered waivers to states that wanted the flexibility to redesign their accountability systems. In particular, states were allowed to incorporate the use of real student growth measures into their school determinations. This was a much fairer way of evaluating schools' impact on student achievement than looking only at proficiency rates, which are strongly correlated with student demographics, family circumstance, and prior achievement. And, just as significantly, well-designed growth measures can eliminate the temptation for schools to ignore their high achievers.

In 2015, Congress replaced NCLB and its waivers with the ESSA, which maintains NCLB's requirement that states assess students annually in grades 3–8 and once in high school. Under ESSA, states must now use four types of indicators to rate high schools: academic achievement (which can include student growth); graduation rates; growth toward English proficiency for English language learners; and at least one other valid, reliable indicator of school quality or student success. Furthermore, each of the academic indicators (1–3) must carry "substantial" weight and, in the aggregate, must count "much more" than the fourth.

To help states make the most of the ESSA opportunity, we have reviewed how well their present, intended, or most recently employed accountability systems serve high achievers. If a state's system doesn't do a satisfactory job of incentivizing schools to focus on high achievers, we believe that strengthens the case for changing it materially.

States may think we're being premature in evaluating their systems during this time of massive change. Please understand that our primary objective is to identify the design features of an accountability system that works for all students—which we hope will become the prevailing model now that ESEA is reauthorized and states' testing regimes are becoming stable once again.

Here we examine Missouri's system for rating high school performance during the 2014–15 school year—the most recent year for which information is available. We do not examine the quality of the state's standards, tests, or sanctions for low performance.

Part I of this report, released in August 2016, examined Missouri's rating systems for elementary and middle schools.

### How States Can Prioritize High Achievers in Their High School Accountability Systems

In our view, states can and should take four steps to ensure that the needs of high achievers are prioritized under ESSA.

- 1. For the first academic indicator required by ESSA (academic achievement), give high schools incentives for getting more students to an advanced level. Under ESSA, states will continue to track the percentage of students who attain proficiency on state tests. They should also give high schools incentives for getting students to an advanced level (such as level four on Smarter Balanced or level five on PARCC). For example, they might create an achievement index that gives schools partial credit for getting students to a basic level, full credit for getting students to a proficient level, and additional credit for getting students to an advanced level. (It's not entirely clear from the Department of Education's proposed regulations whether this will be allowed, though we don't see anything in the law prohibiting it.)
- 2. Use the flexibility provided by ESSA to rate high schools using a true growth model—that is, one that includes the progress of individual students at all achievement levels and not just those who are low-performing or below the "proficient" line. Regrettably, some states still don't consider individual student growth, don't use it at the high school level, or use a growth-to-proficiency system that continues to encourage schools to ignore the needs of students above (or far above) the proficient level. Using true growth models—such as those that estimate a school's value added or median growth percentile—is preferable.
- 3. When determining summative high school ratings, make growth—across the achievement spectrum count at least as much as achievement. The Department of Education's proposed regulations under ESSA require states to combine multiple factors into summative school ratings, probably through an index. Each of the first three indicators (achievement, graduation rate, and progress toward English proficiency) must carry "substantial" weight. In our view, states should (and, under ESSA, are free to) make growth count at least as much as achievement does. Otherwise, schools will continue to face an incentive to ignore their high performers. (States that don't yet roll their indicators up to a summative rating for the school receive a "not applicable" designation here.)

4. Include an indicator that gives high schools an incentive to help able students earn college credit before they graduate. One "indicator of school quality or student success" should be the percentage of students who earn college credit via AP, IB, and/or dual-enrollment programs, which are among the best ways to challenge high performers. It's important that states focus on actual attainment of college credit or the equivalent, not just participation in these programs, lest the incentives encourage the wrong behavior by schools: shoving students into AP, IB, and/or dual enrollment even if they are not prepared to succeed, leading to frustration on their part and potentially harming the experience of their higher-achieving peers. Let us also acknowledge the questionable value of many of today's dual-enrollment programs. Students are often taught not by college professors but by high school teachers, and the "college credit" earned doesn't always transfer to bona fide colleges. States should therefore encourage more high schools to offer AP and IB courses because those come with external exams, which ensure program quality and rigor.

### DOES MISSOURI'S HIGH SCHOOL ACCOUNTABILITY SYSTEM PRIORITIZE HIGH ACHIEVERS?

IND	ICATOR	RATINGS	NOTES
1.	Does the state rate high schools' academic achievement using a model that gives additional credit for students achieving at an advanced level?	$\star$	Missouri gives additional credit for students achieving at an advanced level. <sup>2</sup>
2.	Does the state rate high schools' growth using a model that includes the progress of all individual students, not just those below the "proficient" line?		Missouri does not estimate growth at the high school level. <sup>3</sup>
3.	When calculating summative high school ratings, does the state assign at least as much weight to "growth for all students" as it does to achievement?		Missouri does not estimate growth at the high school level.
4.	Does the state rate high schools' success in helping students earn college credit before graduating via AP, IB, and/or dual-enrollment programs?	$\star$	Missouri rates districts' success in helping students earn college credit before graduating via AP, IB, and/or dual enrollment programs. <sup>4</sup> (See Exhibit A.)

# **EXHIBIT** $A^5$

# MSIP 5 Performance Standard 3: Indicator 4 College and Career Readiness (CCR) (K-12 LEAs only)

College and Career Readiness (K-12 Districts) — The district provides adequate post-secondary preparation for all students.

4. The percent of graduates who earned a qualifying score on an Advanced Placement (AP), International Baccalaureate (IB), or Technical Skills Attainment (TSA) assessments and/or receive college credit through early college, dual enrollment, or approved dual credit courses meets or exceeds the state standard or demonstrates required improvement.

Status		Progress		
2020 Target	10	Exceeding	7.5	
On Track	7.5	On Track	4	
Approaching	6	Approaching	2	
Floor	0	Floor	0	

161

# 162

# **ENDNOTES**

- Michael J. Petrilli, et al., *High Stakes for High Achievers: State Accountability in the Age of ESSA*, pages 161–165, (District of Columbia: Thomas B. Fordham Institute, 2016), https://edexcellence.net/publications/high-stakes-forhigh-achievers.
- "Comprehensive Guide to the Missouri School Improvement System," Missouri Department of Elementary & Secondary Education, page 18, accessed July 22, 2016, http://dese.mo.gov/sites/default/files/MSIP\_5\_2015\_ Comprehensive\_Guide.pdf.
- 3. lbid., 15.
- 4. Ibid., 6.
- 5. "Comprehensive Guide to the Missouri School Improvement System."

# Μοντανα



ZERO STARS OUT OF THREE

With no accountability system to speak of, Montana does nothing to encourage high schools to focus on high-achieving students—or any other group.

# THE PURPOSE OF THIS ANALYSIS

The Every Student Succeeds Act (ESSA) grants states more authority over their school accountability systems than did its predecessor, No Child Left Behind (NCLB). Consequently, states now have an opportunity to design school rating systems that improve upon the NCLB model, especially when it comes to high achievers.

NCLB meant well (as did many state accountability systems that preceded it), but it had a pernicious flaw: it strongly incentivized schools to focus exclusively on low-performing students' "proficiency" and high school graduation rates, ignoring the educational needs of high achievers, who were likely to pass state reading and math tests and earn a diploma regardless of what happened in the classroom. This may be why the United States has seen significant achievement growth and much higher graduation rates for its lowest-performing students over the last twenty years but smaller gains for its top students.

Starting in 2011, former secretary of education Arne Duncan offered waivers to states that wanted the flexibility to redesign their accountability systems. In particular, states were allowed to incorporate the use of real student growth measures into their school determinations. This was a much fairer way of evaluating schools' impact on student achievement than looking only at proficiency rates, which are strongly correlated with student demographics, family circumstance, and prior achievement. And, just as significantly, well-designed growth measures can eliminate the temptation for schools to ignore their high achievers.

In 2015, Congress replaced NCLB and its waivers with the ESSA, which maintains NCLB's requirement that states assess students annually in grades 3–8 and once in high school. Under ESSA, states must now use four types of indicators to rate high schools: academic achievement (which can include student growth); graduation rates; growth toward English proficiency for English language learners; and at least one other valid, reliable indicator of school quality or student success. Furthermore, each of the academic indicators (1–3) must carry "substantial" weight and, in the aggregate, must count "much more" than the fourth.

To help states make the most of the ESSA opportunity, we have reviewed how well their present, intended, or most recently employed accountability systems serve high achievers. If a state's system doesn't do a satisfactory job of incentivizing schools to focus on high achievers, we believe that strengthens the case for changing it materially.

States may think we're being premature in evaluating their systems during this time of massive change. Please understand that our primary objective is to identify the design features of an accountability system that works for all students—which we hope will become the prevailing model now that ESEA is reauthorized and states' testing regimes are becoming stable once again.

Here we examine Montana's system for rating high school performance during the 2015–16 school year—the most recent year for which information is available. We do not examine the quality of the state's standards, tests, or sanctions for low performance.

Part I of this report, released in August 2016, examined Montana's rating systems for elementary and middle schools.

#### How States Can Prioritize High Achievers in Their High School Accountability Systems

In our view, states can and should take four steps to ensure that the needs of high achievers are prioritized under ESSA.

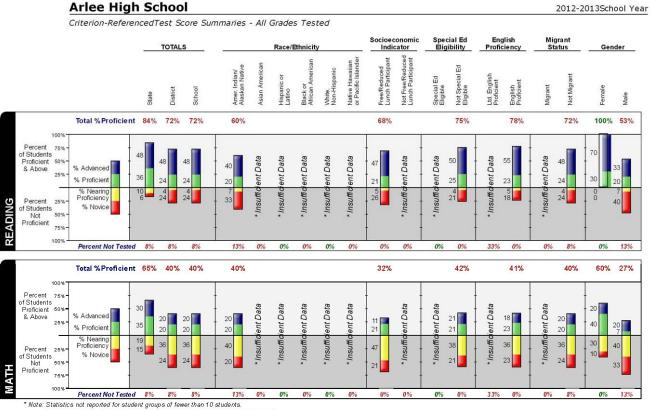
- 1. For the first academic indicator required by ESSA (academic achievement), give high schools incentives for getting more students to an advanced level. Under ESSA, states will continue to track the percentage of students who attain proficiency on state tests. They should also give high schools incentives for getting students to an advanced level (such as level four on Smarter Balanced or level five on PARCC). For example, they might create an achievement index that gives schools partial credit for getting students to a basic level, full credit for getting students to a proficient level, and additional credit for getting students to an advanced level. (It's not entirely clear from the Department of Education's proposed regulations whether this will be allowed, though we don't see anything in the law prohibiting it.)
- 2. Use the flexibility provided by ESSA to rate high schools using a true growth model—that is, one that includes the progress of individual students at all achievement levels and not just those who are low-performing or below the "proficient" line. Regrettably, some states still don't consider individual student growth, don't use it at the high school level, or use a growth-to-proficiency system that continues to encourage schools to ignore the needs of students above (or far above) the proficient level. Using true growth models—such as those that estimate a school's value added or median growth percentile—is preferable.
- 3. When determining summative high school ratings, make growth—across the achievement spectrum count at least as much as achievement. The Department of Education's proposed regulations under ESSA require states to combine multiple factors into summative school ratings, probably through an index. Each of the first three indicators (achievement, graduation rate, and progress toward English proficiency) must carry "substantial" weight. In our view, states should (and, under ESSA, are free to) make growth count at least as much as achievement does. Otherwise, schools will continue to face an incentive to ignore their high performers. (States that don't yet roll their indicators up to a summative rating for the school receive a "not applicable" designation here.)

4. Include an indicator that gives high schools an incentive to help able students earn college credit before they graduate. One "indicator of school quality or student success" should be the percentage of students who earn college credit via AP, IB, and/or dual-enrollment programs, which are among the best ways to challenge high performers. It's important that states focus on actual attainment of college credit or the equivalent, not just participation in these programs, lest the incentives encourage the wrong behavior by schools: shoving students into AP, IB, and/or dual enrollment even if they are not prepared to succeed, leading to frustration on their part and potentially harming the experience of their higher-achieving peers. Let us also acknowledge the questionable value of many of today's dual-enrollment programs. Students are often taught not by college professors but by high school teachers, and the "college credit" earned doesn't always transfer to bona fide colleges. States should therefore encourage more high schools to offer AP and IB courses because those come with external exams, which ensure program quality and rigor.

# DOES MONTANA'S HIGH SCHOOL ACCOUNTABILITY SYSTEM PRIORITIZE HIGH ACHIEVERS?

IND	ICATOR	RATINGS	NOTES
1.	Does the state rate high schools' academic achievement using a model that gives additional credit for students achieving at an advanced level?		Montana does not rate high schools' academic achievement, though it does report these data. <sup>2</sup> (See Exhibit A.)
2.	Does the state rate high schools' growth using a model that includes the progress of all individual students, not just those below the "proficient" line?		Montana does not have a growth model. <sup>3</sup>
3.	When calculating summative high school ratings, does the state assign at least as much weight to "growth for all students" as it does to achievement?	NA	Montana does not calculate summative school ratings.
4.	Does the state rate high schools' success in helping students earn college credit before graduating via AP, IB, and/or dual-enrollment programs?		Montana does not rate high schools' success in helping students earn college credit before graduating.

# **EXHIBIT A^4**



Percentages within student groups may not add up to 100% because of rounding.

Results include all students tested, not just those students enrolled for a full academic year, both for regular and alternate tests.

Created - October 18, 2016

### **ENDNOTES**

- Michael J. Petrilli, et al., *High Stakes for High Achievers: State Accountability in the Age of ESSA*, pages 166–170, (District of Columbia: Thomas B. Fordham Institute, 2016), https://edexcellence.net/publications/high-stakes-forhigh-achievers.
- 2. "Adequate Yearly Progress Manual 2012-13 School Year," Montana Office of Public Instruction, pages 6-7, accessed July 21, 2016, http://opi.mt.gov/PDF/AYP/2013/2013-AYP-Manual.pdf.
- "IT Strategic Plan 2014," Montana Office of Public Instruction, page 5, accessed July 21, 2016, https://sitsd. mt.gov/Portals/77/docs/IT%20Plans/Agencies%20IT%20Plans/2014%20plans/Office%20Public%20 Instruct%20IT%20Plan%201014.pdf.
- 4. "Arlee High School Criterion-Referenced Test Score Summaries All Grades Tested," Montana Office of Public Instruction, accessed July 21, 2016, http://opi.mt.gov/Reports-Data/nclb-reports.php.

# NEBRASKA



Nebraska's accountability system rewards high schools that help students achieve at an advanced level, but because the state doesn't estimate growth at the high school level, it is difficult to know how much progress these students are making.

# THE PURPOSE OF THIS ANALYSIS

The Every Student Succeeds Act (ESSA) grants states more authority over their school accountability systems than did its predecessor, No Child Left Behind (NCLB). Consequently, states now have an opportunity to design school rating systems that improve upon the NCLB model, especially when it comes to high achievers.

NCLB meant well (as did many state accountability systems that preceded it), but it had a pernicious flaw: it strongly incentivized schools to focus exclusively on low-performing students' "proficiency" and high school graduation rates, ignoring the educational needs of high achievers, who were likely to pass state reading and math tests and earn a diploma regardless of what happened in the classroom. This may be why the United States has seen significant achievement growth and much higher graduation rates for its lowest-performing students over the last twenty years but smaller gains for its top students.

Starting in 2011, former secretary of education Arne Duncan offered waivers to states that wanted the flexibility to redesign their accountability systems. In particular, states were allowed to incorporate the use of real student growth measures into their school determinations. This was a much fairer way of evaluating schools' impact on student achievement than looking only at proficiency rates, which are strongly correlated with student demographics, family circumstance, and prior achievement. And, just as significantly, well-designed growth measures can eliminate the temptation for schools to ignore their high achievers.

In 2015, Congress replaced NCLB and its waivers with the ESSA, which maintains NCLB's requirement that states assess students annually in grades 3–8 and once in high school. Under ESSA, states must now use four types of indicators to rate high schools: academic achievement (which can include student growth); graduation rates; growth toward English proficiency for English language learners; and at least one other valid, reliable indicator of school quality or student success. Furthermore, each of the academic indicators (1–3) must carry "substantial" weight and, in the aggregate, must count "much more" than the fourth.

To help states make the most of the ESSA opportunity, we have reviewed how well their present, intended, or most recently employed accountability systems serve high achievers. If a state's system doesn't do a satisfactory job of incentivizing schools to focus on high achievers, we believe that strengthens the case for changing it materially.

States may think we're being premature in evaluating their systems during this time of massive change. Please understand that our primary objective is to identify the design features of an accountability system that works for all students—which we hope will become the prevailing model now that ESEA is reauthorized and states' testing regimes are becoming stable once again.

Here we examine Nebraska's system for rating high school performance during the 2014–15 school year—the most recent year for which information is available. We do not examine the quality of the state's standards, tests, or sanctions for low performance.

Part I of this report, released in August 2016, examined Nebraska's rating systems for elementary and middle schools.

#### How States Can Prioritize High Achievers in Their High School Accountability Systems

In our view, states can and should take four steps to ensure that the needs of high achievers are prioritized under ESSA.

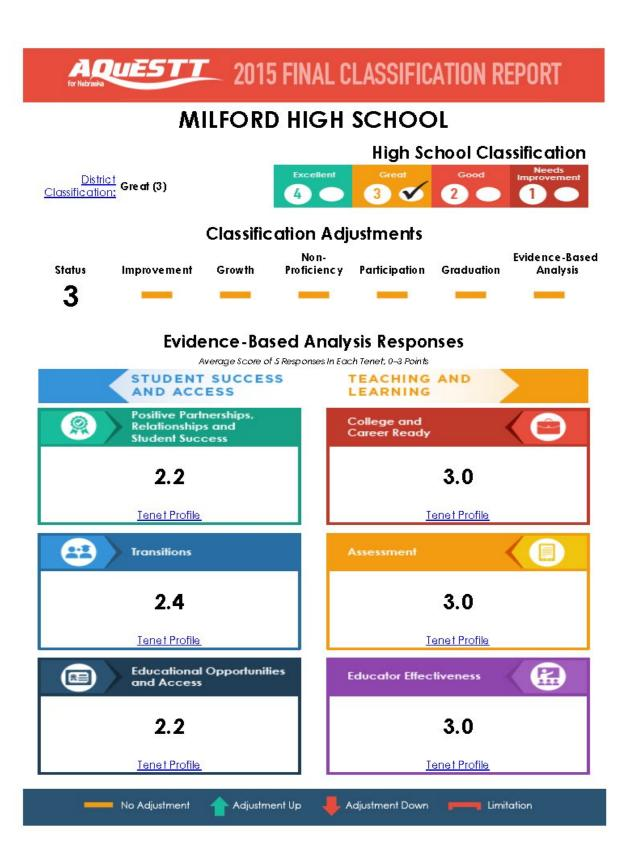
- 1. For the first academic indicator required by ESSA (academic achievement), give high schools incentives for getting more students to an advanced level. Under ESSA, states will continue to track the percentage of students who attain proficiency on state tests. They should also give high schools incentives for getting students to an advanced level (such as level four on Smarter Balanced or level five on PARCC). For example, they might create an achievement index that gives schools partial credit for getting students to a basic level, full credit for getting students to a proficient level, and additional credit for getting students to an advanced level. (It's not entirely clear from the Department of Education's proposed regulations whether this will be allowed, though we don't see anything in the law prohibiting it.)
- 2. Use the flexibility provided by ESSA to rate high schools using a true growth model—that is, one that includes the progress of individual students at all achievement levels and not just those who are low-performing or below the "proficient" line. Regrettably, some states still don't consider individual student growth, don't use it at the high school level, or use a growth-to-proficiency system that continues to encourage schools to ignore the needs of students above (or far above) the proficient level. Using true growth models—such as those that estimate a school's value added or median growth percentile—is preferable.
- 3. When determining summative high school ratings, make growth—across the achievement spectrum count at least as much as achievement. The Department of Education's proposed regulations under ESSA require states to combine multiple factors into summative school ratings, probably through an index. Each of the first three indicators (achievement, graduation rate, and progress toward English proficiency) must carry "substantial" weight. In our view, states should (and, under ESSA, are free to) make growth count at least as much as achievement does. Otherwise, schools will continue to face an incentive to ignore their high performers. (States that don't yet roll their indicators up to a summative rating for the school receive a "not applicable" designation here.)

4. Include an indicator that gives high schools an incentive to help able students earn college credit before they graduate. One "indicator of school quality or student success" should be the percentage of students who earn college credit via AP, IB, and/or dual-enrollment programs, which are among the best ways to challenge high performers. It's important that states focus on actual attainment of college credit or the equivalent, not just participation in these programs, lest the incentives encourage the wrong behavior by schools: shoving students into AP, IB, and/or dual enrollment even if they are not prepared to succeed, leading to frustration on their part and potentially harming the experience of their higher-achieving peers. Let us also acknowledge the questionable value of many of today's dual-enrollment programs. Students are often taught not by college professors but by high school teachers, and the "college credit" earned doesn't always transfer to bona fide colleges. States should therefore encourage more high schools to offer AP and IB courses because those come with external exams, which ensure program quality and rigor.

### DOES NEBRASKA'S HIGH SCHOOL ACCOUNTABILITY SYSTEM PRIORITIZE HIGH ACHIEVERS?

IND	ICATOR	RATINGS	NOTES
1.	Does the state rate high schools' academic achievement using a model that gives additional credit for students achieving at an advanced level?	$\star$	Nebraska rates schools' academic achievement by averaging students' raw test scores, thereby giving additional credit for students who achieve at an advanced level. <sup>2</sup>
2.	Does the state rate high schools' growth using a model that includes the progress of all individual students, not just those below the "proficient" line?		Nebraska does not estimate growth at the high school level. <sup>3</sup> (See Exhibit A.)
3.	When calculating summative high school ratings, does the state assign at least as much weight to "growth for all students" as it does to achievement?		Nebraska does not estimate growth at the high school level. <sup>4</sup> (See Exhibit A.)
4.	Does the state rate high schools' success in helping students earn college credit before graduating via AP, IB, and/or dual-enrollment programs?		Nebraska does not rate high schools' success in helping students earn college credit before graduating. <sup>5</sup>

# **EXHIBIT** $A^6$



# **ENDNOTES**

- Michael J. Petrilli, et al., *High Stakes for High Achievers: State Accountability in the Age of ESSA*, pages 171–176, (District of Columbia: Thomas B. Fordham Institute, 2016), https://edexcellence.net/publications/high-stakes-forhigh-achievers.
- "AQuESTT Classification System," Nebraska Department of Education, pages 4–5, accessed August 1, 2016, http://drs.education.ne.gov/guidedinquiry/AQuESTT/AQuESTT%20Final%20Classification%20Business%20 Rules.pdf.
- 3. Ibid., 5–7.
- 4. Ibid.
- 5. Ibid.
- "AQuESTT 2015 Final Classification Report" Nebraska Association of School Boards, accessed August 1, 2016, https://meeting.nasbonline.org/public/Meeting/Attachments/DisplayAttachment.aspx?AttachmentID=145686.

# NEVADA



Nevada's accountability system rewards high schools that help students earn college credit before graduating. Assigning more weight to student growth would improve the system.

# THE PURPOSE OF THIS ANALYSIS

The Every Student Succeeds Act (ESSA) grants states more authority over their school accountability systems than did its predecessor, No Child Left Behind (NCLB). Consequently, states now have an opportunity to design school rating systems that improve upon the NCLB model, especially when it comes to high achievers.

NCLB meant well (as did many state accountability systems that preceded it), but it had a pernicious flaw: it strongly incentivized schools to focus exclusively on low-performing students' "proficiency" and high school graduation rates, ignoring the educational needs of high achievers, who were likely to pass state reading and math tests and earn a diploma regardless of what happened in the classroom. This may be why the United States has seen significant achievement growth and much higher graduation rates for its lowest-performing students over the last twenty years but smaller gains for its top students.

Starting in 2011, former secretary of education Arne Duncan offered waivers to states that wanted the flexibility to redesign their accountability systems. In particular, states were allowed to incorporate the use of real student growth measures into their school determinations. This was a much fairer way of evaluating schools' impact on student achievement than looking only at proficiency rates, which are strongly correlated with student demographics, family circumstance, and prior achievement. And, just as significantly, well-designed growth measures can eliminate the temptation for schools to ignore their high achievers.

In 2015, Congress replaced NCLB and its waivers with the ESSA, which maintains NCLB's requirement that states assess students annually in grades 3–8 and once in high school. Under ESSA, states must now use four types of indicators to rate high schools: academic achievement (which can include student growth); graduation rates; growth toward English proficiency for English language learners; and at least one other valid, reliable indicator of school quality or student success. Furthermore, each of the academic indicators (1–3) must carry "substantial" weight and, in the aggregate, must count "much more" than the fourth.

To help states make the most of the ESSA opportunity, we have reviewed how well their present, intended, or most recently employed accountability systems serve high achievers. If a state's system doesn't do a satisfactory job of incentivizing schools to focus on high achievers, we believe that strengthens the case for changing it materially.

States may think we're being premature in evaluating their systems during this time of massive change. Please understand that our primary objective is to identify the design features of an accountability system that works for all students—which we hope will become the prevailing model now that ESEA is reauthorized and states' testing regimes are becoming stable once again.

Here we examine Nevada's system for rating high school performance during the 2013–14 school year—the most recent year for which information is available. We do not examine the quality of the state's standards, tests, or sanctions for low performance.

Part I of this report, released in August 2016, examined Nevada's rating systems for elementary and middle schools.

#### How States Can Prioritize High Achievers in Their High School Accountability Systems

In our view, states can and should take four steps to ensure that the needs of high achievers are prioritized under ESSA.

- 1. For the first academic indicator required by ESSA (academic achievement), give high schools incentives for getting more students to an advanced level. Under ESSA, states will continue to track the percentage of students who attain proficiency on state tests. They should also give high schools incentives for getting students to an advanced level (such as level four on Smarter Balanced or level five on PARCC). For example, they might create an achievement index that gives schools partial credit for getting students to a basic level, full credit for getting students to a proficient level, and additional credit for getting students to an advanced level. (It's not entirely clear from the Department of Education's proposed regulations whether this will be allowed, though we don't see anything in the law prohibiting it.)
- 2. Use the flexibility provided by ESSA to rate high schools using a true growth model—that is, one that includes the progress of individual students at all achievement levels and not just those who are low-performing or below the "proficient" line. Regrettably, some states still don't consider individual student growth, don't use it at the high school level, or use a growth-to-proficiency system that continues to encourage schools to ignore the needs of students above (or far above) the proficient level. Using true growth models—such as those that estimate a school's value added or median growth percentile—is preferable.
- 3. When determining summative high school ratings, make growth—across the achievement spectrum count at least as much as achievement. The Department of Education's proposed regulations under ESSA require states to combine multiple factors into summative school ratings, probably through an index. Each of the first three indicators (achievement, graduation rate, and progress toward English proficiency) must carry "substantial" weight. In our view, states should (and, under ESSA, are free to) make growth count at least as much as achievement does. Otherwise, schools will continue to face an incentive to ignore their high performers. (States that don't yet roll their indicators up to a summative rating for the school receive a "not applicable" designation here.)

174

4. Include an indicator that gives high schools an incentive to help able students earn college credit before they graduate. One "indicator of school quality or student success" should be the percentage of students who earn college credit via AP, IB, and/or dual-enrollment programs, which are among the best ways to challenge high performers. It's important that states focus on actual attainment of college credit or the equivalent, not just participation in these programs, lest the incentives encourage the wrong behavior by schools: shoving students into AP, IB, and/or dual enrollment even if they are not prepared to succeed, leading to frustration on their part and potentially harming the experience of their higher-achieving peers. Let us also acknowledge the questionable value of many of today's dual-enrollment programs. Students are often taught not by college professors but by high school teachers, and the "college credit" earned doesn't always transfer to bona fide colleges. States should therefore encourage more high schools to offer AP and IB courses because those come with external exams, which ensure program quality and rigor.

### **DOES NEVADA'S HIGH SCHOOL ACCOUNTABILITY SYSTEM PRIORITIZE HIGH ACHIEVERS?**

IND	ICATOR	RATINGS	NOTES
1.	Does the state rate high schools' academic achievement using a model that gives additional credit for students achieving at an advanced level?		Nevada does not give additional credit for students achieving at an advanced level. <sup>2</sup>
2.	Does the state rate high schools' growth using a model that includes the progress of all individual students, not just those below the "proficient" line?	$\bigstar$	Nevada uses a student growth percentile model. <sup>3</sup> A student growth percentile model compares students to peers with similar achievement in the previous school year by ranking them based on their year-to-year growth.
3.	When calculating summative high school ratings, does the state assign at least as much weight to "growth for all students" as it does to achievement?		At the high school level, achievement counts for 20 percent of summative school ratings, while "growth for all students" counts for just 10 percent. (See Exhibit A.)
4.	Does the state rate high schools' success in helping students earn college credit before graduating via AP, IB, and/or dual-enrollment programs?	$\bigstar$	High schools earn points for students who score a three or higher on at least one AP exam. <sup>4</sup> (See Exhibit A.)

# **EXHIBIT A^5**

High School Index (100 points possible)				
Status/Growth (30 points possible)				
	Math	Reading		
Overall % of 10th Grade Students Meeting Proficiency Expectations	5	5		
Cumulative % of 11th Grade Students Meeting Proficiency Expectations	5	5		
School Median Growth Percentile for 10th Grade (MGP)	5	5		
Gap (10 points possible)				
Cumulative % of 11th Grade IEP, ELL, FRL Proficiency Gap	5	5		
Graduation (30 points possible)		ðð		
Overall Graduation Rate	15			
Graduation Rate Gap for IEP, ELL and FRL Students	15			
College and Career Readiness (16 points poss	sible)			
% of Students in NV Colleges Requiring Remediation 4				
% of Students Earning an Advanced Diploma 4		4		
AP Proficiency 4		4		
ACT/SAT Participation	4			
Other Indicators (14 points possible)				
Average Daily Attendance (ADA)	10			
% of 9th Grade Students who are Credit Deficient	4			

# **ENDNOTES**

- Michael J. Petrilli, et al., *High Stakes for High Achievers: State Accountability in the Age of ESSA*, pages 177–182, (District of Columbia: Thomas B. Fordham Institute, 2016), https://edexcellence.net/publications/high-stakes-forhigh-achievers.
- 2. "Nevada School Performance Framework Performance Indicators High School," Nevada Department of Education, accessed July 25, 2016, http://nspf.doe.nv.gov/Home/AboutHS.
- 3. Ibid.
- 4. Ibid.
- 5. Ibid.

# **New Hampshire**



New Hampshire's high school accountability system is based on proficiency and graduation rates, giving schools a strong incentive to ignore their high-achieving students.

# THE PURPOSE OF THIS ANALYSIS

The Every Student Succeeds Act (ESSA) grants states more authority over their school accountability systems than did its predecessor, No Child Left Behind (NCLB). Consequently, states now have an opportunity to design school rating systems that improve upon the NCLB model, especially when it comes to high achievers.

NCLB meant well (as did many state accountability systems that preceded it), but it had a pernicious flaw: it strongly incentivized schools to focus exclusively on low-performing students' "proficiency" and high school graduation rates, ignoring the educational needs of high achievers, who were likely to pass state reading and math tests and earn a diploma regardless of what happened in the classroom. This may be why the United States has seen significant achievement growth and much higher graduation rates for its lowest-performing students over the last twenty years but smaller gains for its top students.

Starting in 2011, former secretary of education Arne Duncan offered waivers to states that wanted the flexibility to redesign their accountability systems. In particular, states were allowed to incorporate the use of real student growth measures into their school determinations. This was a much fairer way of evaluating schools' impact on student achievement than looking only at proficiency rates, which are strongly correlated with student demographics, family circumstance, and prior achievement. And, just as significantly, well-designed growth measures can eliminate the temptation for schools to ignore their high achievers.

In 2015, Congress replaced NCLB and its waivers with the ESSA, which maintains NCLB's requirement that states assess students annually in grades 3–8 and once in high school. Under ESSA, states must now use four types of indicators to rate high schools: academic achievement (which can include student growth); graduation rates; growth toward English proficiency for English language learners; and at least one other valid, reliable indicator of school quality or student success. Furthermore, each of the academic indicators (1–3) must carry "substantial" weight and, in the aggregate, must count "much more" than the fourth.

To help states make the most of the ESSA opportunity, we have reviewed how well their present, intended, or most recently employed accountability systems serve high achievers. If a state's system doesn't do a satisfactory job of incentivizing schools to focus on high achievers, we believe that strengthens the case for changing it materially.

States may think we're being premature in evaluating their systems during this time of massive change. Please understand that our primary objective is to identify the design features of an accountability system that works for all students—which we hope will become the prevailing model now that ESEA is reauthorized and states' testing regimes are becoming stable once again.

Here we examine New Hampshire's system for rating high school performance during the 2013–14 school year—the most recent year for which information is available. We do not examine the quality of the state's standards, tests, or sanctions for low performance.

Part I of this report, released in August 2016, examined New Hampshire's rating systems for elementary and middle schools.<sup>1</sup>

#### How States Can Prioritize High Achievers in Their High School Accountability Systems

In our view, states can and should take four steps to ensure that the needs of high achievers are prioritized under ESSA.

- 1. For the first academic indicator required by ESSA (academic achievement), give high schools incentives for getting more students to an advanced level. Under ESSA, states will continue to track the percentage of students who attain proficiency on state tests. They should also give high schools incentives for getting students to an advanced level (such as level four on Smarter Balanced or level five on PARCC). For example, they might create an achievement index that gives schools partial credit for getting students to a basic level, full credit for getting students to a proficient level, and additional credit for getting students to an advanced level. (It's not entirely clear from the Department of Education's proposed regulations whether this will be allowed, though we don't see anything in the law prohibiting it.)
- 2. Use the flexibility provided by ESSA to rate high schools using a true growth model—that is, one that includes the progress of individual students at all achievement levels and not just those who are low-performing or below the "proficient" line. Regrettably, some states still don't consider individual student growth, don't use it at the high school level, or use a growth-to-proficiency system that continues to encourage schools to ignore the needs of students above (or far above) the proficient level. Using true growth models—such as those that estimate a school's value added or median growth percentile—is preferable.
- 3. When determining summative high school ratings, make growth—across the achievement spectrum count at least as much as achievement. The Department of Education's proposed regulations under ESSA require states to combine multiple factors into summative school ratings, probably through an index. Each of the first three indicators (achievement, graduation rate, and progress toward English proficiency) must carry "substantial" weight. In our view, states should (and, under ESSA, are free to) make growth count at least as much as achievement does. Otherwise, schools will continue to face an incentive to ignore their high performers

(States that don't yet roll their indicators up to a summative rating for the school receive a "not applicable" designation here.)

4. Include an indicator that gives high schools an incentive to help able students earn college credit before they graduate. One "indicator of school quality or student success" should be the percentage of students who earn college credit via AP, IB, and/or dual-enrollment programs, which are among the best ways to challenge high performers. It's important that states focus on actual attainment of college credit or the equivalent, not just participation in these programs, lest the incentives encourage the wrong behavior by schools: shoving students into AP, IB, and/or dual enrollment even if they are not prepared to succeed, leading to frustration on their part and potentially harming the experience of their higher-achieving peers. Let us also acknowledge the questionable value of many of today's dual-enrollment programs. Students are often taught not by college professors but by high school teachers, and the "college credit" earned doesn't always transfer to bona fide colleges. States should therefore encourage more high schools to offer AP and IB courses because those come with external exams, which ensure program quality and rigor.

INDICATOR		RATINGS	NOTES
1.	Does the state rate high schools' academic achievement using a model that gives additional credit for students achieving at an advanced level?		New Hampshire does not give additional credit for students achieving at an advanced level. (See Exhibit A.)
2.	Does the state rate high schools' growth using a model that includes the progress of all individual students, not just those below the "proficient" line?	$\sim$	New Hampshire does not estimate student growth at the high school level. <sup>2</sup>
3.	When calculating summative high school ratings, does the state assign at least as much weight to "growth for all students" as it does to achievement?		New Hampshire does not estimate student growth at the high school level. <sup>3</sup>
4.	Does the state rate high schools' success in helping students earn college credit before graduating via AP, IB, and/or dual-enrollment programs?		New Hampshire does not rate high schools' success in helping students earn college credit before graduating.

#### DOES NEW HAMPSHIRE'S HIGH SCHOOL ACCOUNTABILITY SYSTEM PRIORITIZE HIGH ACHIEVERS?

#### **EXHIBIT A^4**

#### % Met AMA01 Target Points Earned PARTICIPATION (IN NECAP AND ACCESS FOR ELLS) N Index Score TOTAL READING: TOTAL Ν Participation Rate Points Earned Whole School (all Index groups) 177 91 Math Whole School 198 96 4 Math ELLs EL - AMA01 0 100 Math SWD 33 4 EL - Index 0 Math Low SES 59 93 SWD - Index 32 73 Math:All others 105 97 Low SES - Index 50 95 4 Reading Whole School 198 97 4 All Others - Index 95 95 4 Reading ELs 1 READING AVERAGE POINTS 3.5 WEIGHTING = TIMES 3.5 Reading SWD 33 100 4 Reading Low SES 59 93 ы Index Score TOTAL Points Earned MATHEMATICS: Reading: All Others 105 99 л Whole School (all Index groups) Reading - ACCESS 175 58 PARTICIPATION AVERAGE POINTS 3.3 WEIGHTING = TIMES 3.3 EL - Index 0 GRADUATION RATE: N Graduation Rate TOTAL Points Earned (4 yr cohort) Class of 2013 SWD - Index 32 36 Whole School 198 88 3 ELs Low SES - Index 50 58 SWD Low SES 70 91 4 All Others All Others - Index 93 66 1 GRADUATION AVERAGE POINTS 3.0 3.0 WEIGHTING = TIMES 1 MATHEMATICS AVERAGE POINTS 1.0 GRADUATION RATE: (5 yr cohort) Class of 2012 Ν Graduation Rate TOTAL Points Earned WEIGHTING = TIMES 1 1.0 Whole School 0 ELs 0 SCIENCE: TOTAL N Index Score SWD 0 Points Earned Low SES Whole School (all Index groups) 179 61 1 All Others 0 EL - Index GRADUATION AVERAGE POINTS SWD - Index 35 45 WEIGHTING = TIMES 1 Low SES - Index 37 58 DROPOUT RATE: N Dropout Rate Points Earned TOTAL All Others - Index 106 68 (4 yr cohort) Class of 2013 Whole School 198 5 4 FLS SCIENCE AVERAGE POINTS 1.0 SWD 14 Low SES 70 6 3 WEIGHTING = TIMES 1 1.0 All Others 89 0 4 DROPOUT RATE AVERAGE POINTS 3.3 WEIGHTING = TIMES 1 3.3 WRITING: Ν Index Score TOTAL Points Earned KINGSWOOD REGIONAL HIGH SCHOOL SCHOOL PERFORMANCE INDICATORS TOTAL 18.6 Whole School (all Index groups) 178 80 Score for Adequacy Decision: Total/8.0 2.3 EL - Index 0 SWD - Index 32 62 Low SES - Index 51 82 3 All Others - Index 95 86 3 WRITING AVERAGE POINTS 2.5 WEIGHTING = TIMES 2.5 EXCESSIVE ABSENCE: Percent of students absent more than 10% of enrolled time Excessive Absence Rate Ν TOTAL Points Eamed Whole School 776 28 1 4 ELs SWD 124 31 Low SES 205 36 1 All Others 443 23

EXCESSIVE ABSENCE AVERAGE POINTS

E POINTS 1.0 WEIGHTING = TIMES 1

1.0

2013 - 2014 NEW HAMPSHIRE PERFORMANCE INDICATORS REPORT KINGSWOOD REGIONAL HIGH SCHOOL (22425) IN GOVERNOR WENTWORTH REGIONAL SCHOOL PROFILE: Enrollment: 777 Grades : 9 to 12 ELL (English Learners): 1 % SWD (Students with Disabilities): 0 % Low SES: 34 %

#### **ENDNOTES**

- Michael J. Petrilli, et al., *High Stakes for High Achievers: State Accountability in the Age of ESSA*, pages 183–187, (District of Columbia: Thomas B. Fordham Institute, 2016), https://edexcellence.net/publications/high-stakes-forhigh-achievers.
- 2. "2014 Adequacy Report," New Hampshire Department of Education, page 7, accessed July 20, 2016, http://education.nh.gov/instruction/school\_improve/documents/adequacy-report14.pdf.
- 3. Ibid.
- "2013-2014 New Hampshire Performance Indicators Report Kingswood Regional High School," New Hampshire Department of Education, accessed July 20, 2016, https://my.doe.nh.gov/profiles/accountability/ performanceindicatorreport.aspx?year=2015&d=208&s=22425&rpt=PerformanceHigh.

# **NEW JERSEY**

New Jersey's accountability system rewards high schools that help students earn college credit before graduating. It should also reward those that help them achieve at an advanced level on state tests.

**ONE STAR OUT OF THREE** 

#### THE PURPOSE OF THIS ANALYSIS

The Every Student Succeeds Act (ESSA) grants states more authority over their school accountability systems than did its predecessor, No Child Left Behind (NCLB). Consequently, states now have an opportunity to design school rating systems that improve upon the NCLB model, especially when it comes to high achievers.

NCLB meant well (as did many state accountability systems that preceded it), but it had a pernicious flaw: it strongly incentivized schools to focus exclusively on low-performing students' "proficiency" and high school graduation rates, ignoring the educational needs of high achievers, who were likely to pass state reading and math tests and earn a diploma regardless of what happened in the classroom. This may be why the United States has seen significant achievement growth and much higher graduation rates for its lowest-performing students over the last twenty years but smaller gains for its top students.

Starting in 2011, former secretary of education Arne Duncan offered waivers to states that wanted the flexibility to redesign their accountability systems. In particular, states were allowed to incorporate the use of real student growth measures into their school determinations. This was a much fairer way of evaluating schools' impact on student achievement than looking only at proficiency rates, which are strongly correlated with student demographics, family circumstance, and prior achievement. And, just as significantly, well-designed growth measures can eliminate the temptation for schools to ignore their high achievers.

In 2015, Congress replaced NCLB and its waivers with the ESSA, which maintains NCLB's requirement that states assess students annually in grades 3–8 and once in high school. Under ESSA, states must now use four types of indicators to rate high schools: academic achievement (which can include student growth); graduation rates; growth toward English proficiency for English language learners; and at least one other valid, reliable indicator of school quality or student success. Furthermore, each of the academic indicators (1–3) must carry "substantial" weight and, in the aggregate, must count "much more" than the fourth.

To help states make the most of the ESSA opportunity, we have reviewed how well their present, intended, or most recently employed accountability systems serve high achievers. If a state's system doesn't do a satisfactory job of incentivizing schools to focus on high achievers, we believe that strengthens the case for changing it materially.

States may think we're being premature in evaluating their systems during this time of massive change. Please understand that our primary objective is to identify the design features of an accountability system that works for all students—which we hope will become the prevailing model now that ESEA is reauthorized and states' testing regimes are becoming stable once again.

Here we examine New Jersey's system for rating high school performance during the 2014–15 school year—the most recent year for which information is available. We do not examine the quality of the state's standards, tests, or sanctions for low performance.

Part I of this report, released in August 2016, examined New Jersey's rating systems for elementary and middle schools.<sup>1</sup>

#### How States Can Prioritize High Achievers in Their High School Accountability Systems

In our view, states can and should take four steps to ensure that the needs of high achievers are prioritized under ESSA.

- 1. For the first academic indicator required by ESSA (academic achievement), give high schools incentives for getting more students to an advanced level. Under ESSA, states will continue to track the percentage of students who attain proficiency on state tests. They should also give high schools incentives for getting students to an advanced level (such as level four on Smarter Balanced or level five on PARCC). For example, they might create an achievement index that gives schools partial credit for getting students to a basic level, full credit for getting students to a proficient level, and additional credit for getting students to an advanced level. (It's not entirely clear from the Department of Education's proposed regulations whether this will be allowed, though we don't see anything in the law prohibiting it.)
- 2. Use the flexibility provided by ESSA to rate high schools using a true growth model—that is, one that includes the progress of individual students at all achievement levels and not just those who are low-performing or below the "proficient" line. Regrettably, some states still don't consider individual student growth, don't use it at the high school level, or use a growth-to-proficiency system that continues to encourage schools to ignore the needs of students above (or far above) the proficient level. Using true growth models—such as those that estimate a school's value added or median growth percentile—is preferable.
- 3. When determining summative high school ratings, make growth—across the achievement spectrum count at least as much as achievement. The Department of Education's proposed regulations under ESSA require states to combine multiple factors into summative school ratings, probably through an index. Each of the first three indicators (achievement, graduation rate, and progress toward English proficiency) must carry "substantial" weight. In our view, states should (and, under ESSA, are free to) make growth count at least as much as achievement does. Otherwise, schools will continue to face an incentive to ignore their high performers. (States that don't yet roll their indicators up to a summative rating for the school receive a "not applicable" designation here.)

4. Include an indicator that gives high schools an incentive to help able students earn college credit before they graduate. One "indicator of school quality or student success" should be the percentage of students who earn college credit via AP, IB, and/or dual-enrollment programs, which are among the best ways to challenge high performers. It's important that states focus on actual attainment of college credit or the equivalent, not just participation in these programs, lest the incentives encourage the wrong behavior by schools: shoving students into AP, IB, and/or dual enrollment even if they are not prepared to succeed, leading to frustration on their part and potentially harming the experience of their higher-achieving peers. Let us also acknowledge the questionable value of many of today's dual-enrollment programs. Students are often taught not by college professors but by high school teachers, and the "college credit" earned doesn't always transfer to bona fide colleges. States should therefore encourage more high schools to offer AP and IB courses because those come with external exams, which ensure program quality and rigor.

#### DOES NEW JERSEY'S HIGH SCHOOL ACCOUNTABILITY SYSTEM PRIORITIZE HIGH ACHIEVERS?

IND	ICATOR	RATINGS	NOTES
1.	Does the state rate high schools' academic achievement using a model that gives additional credit for students achieving at an advanced level?	$\sum_{i=1}^{n}$	New Jersey does not give additional credit for students achieving at an advanced level. (See Exhibit A.)
2.	Does the state rate high schools' growth using a model that includes the progress of all individual students, not just those below the "proficient" line?		New Jersey does not estimate growth at the high school level.
3.	When calculating summative high school ratings, does the state assign at least as much weight to "growth for all students" as it does to achievement?	NA	New Jersey does not have a system for calculating summative school ratings. <sup>2</sup>
4.	Does the state rate high schools' success in helping students earn college credit before graduating via AP, IB, and/or dual-enrollment programs?		New Jersey rates high schools' success in helping students earn college credit before graduation, via AP or IB. (See Exhibit B.)

#### **EXHIBIT A<sup>3</sup>**

PERFORMANCE	State of New Jersey 2014-15
A CADEMI C A CHIE VEMENT	
ATLANTIC ATLANTIC CITY	GRADE SPAN 09-12

01-0110-010 ATLANTIC CITY HIGH SCHOOL 1400 N ALBANY AVENUE ATLANTIC CITY, NJ 08401-6153

The Academic Achievement section measures the content knowledge that students have in English Language Arts/Literacy (ELA/L), Mathematics and Biology as demonstrated in 2014-2015 *Partnership for Assessment of Readiness for College and Careers* (PARCC) assessments and the End-of-Course Biology assessment. The below chart consist of three columns with measures. The first column - Schoolwide Performance - below includes the percentage of students who met or exceeded expectations in ELA/L or Math. The middle column - Peer School Percentile - indicates how the school's outcomes compare to its group of peer schools. The last column - Status in ELA/L or Math. The middle column - Peer School Percentile - indicates how the school's outcomes compare to its group of peer schools. The last column - Status in ELA/L or Math. The middle column - Peer School Percentile - indicates how the school's outcomes compare to its group of peer schools. The last column - Status in ELA/L or Math. The middle column - Peer School Percentile - indicates how the school's outcomes compare to its group of peer schools. The last column - Status in ELA/L or Math. Statewide Percentile - indicates how the school's outcomes compare to schools across the state in ELA/L.

ESEA Waiver - English Language Arts/Literacy

Academic Achievement	Schoolwide Performance	Peer Percentile	State Percentile
HS English Language Arts/Literacy Met or Exceeded Expectation	27%	68	30
Math Met or Exceeded Expectation	14%		

Sub group s	Valid Scores	% Meeting Stand ard s	Participation Goal	Participation Rate	Met Participation?
Schoolwide	680	27%	95%	84.4%	NO
White	90	51.1%	95%	88.7%	YES*
African American	161	11.8%	95%	73.6%	NO
Hispanic	255	14.9%	95%	82.8%	NO
American Indian	173				1.75
Asian	159	49.7%	95%	96.8%	YES
Two or More Races	5.53	2 2 			1. <del>17</del>
Students with Disability		-			
English Learner Students	-	-	()		(
Economically Disadvantaged Students	515	23.1%	95%	82.5%	NO

YES\* = Met Participation Rate (Participation Averaging applied)

Data is presented for subgroups when the count is high enough under ESEA Waiver suppression rules.

Page 3 of 24

#### **EXHIBIT \mathbf{B}^4**

	State of <b>P</b>	lew Jersey	y .			
PERFORMANCE	20	14-15				
Report						01-0110-010
COLLEGE AND CAREER READINESS				ATLAI	NTIC CITY HIG	HSCHOOL
ATLANTIC	GRADE SPA	N 09-12			1400 N ALBAN	Y AVENUE
ATLANTIC CITY					ANTIC CITY, N.	
Students in high schools begin to demonstrate college 1						
college entrance exams and challenging themselves with rig	orous course work. The ta	ole below pre	sents five such	n indicators: the per	centage of stude	ents enrolled in the
12th grade who took the SAT or ACT, the percentage of 10t	th and 11th graders who too	k the PSAT,	the percentage	e of students who so	cored above the l	SAT benchmark of
1550, the percentage of 11th and 12th graders who took at lea	ast one AP or IB test in Eng	lish, math, so	cial studies or	science, and the per	centage of those	AP or IB tests that
were scored a 3 or higher.				10. 10		
The below chart consist of five columns with measures.	The first column - School	wide Perform	ance - represe	nts the outcomes fo	or these particul:	ar indicators in the
school. The second column - Peer School Percentile - indi						
Percentile - indicates how the school's performance compare						
these indicators. The last column - Met Target? - indicates w						
of the peer school percentiles, the average of statewide percent					,	sound are averaged
vince pear converpercanales, are avalage vistatewide parea	1 0					
College and Career Readiness Indicators	Schoolwide Performance	Peer Percentile	Statewide Percentile	Statewide Target	Met Target?	

College and Career Readiness Indicators	Performance	Percentile	Percentile	Statewide Target	Met Target?
Percent of Students Participating in SAT or ACT	65%	32	19	80%	NO
Percent of Students Participating in PSAT or PLAN	100%	100	100	60%	YES
Percent of Students Scoring Above 1550 on SAT	31%	94	40	40%	NO
Percent of Students Taking at least one AP Test or IB Test in English, Math, Social Studies or Science	24%	68	57	35%	NO
Percent of AP Tests >= 3 or IB Test>= 4 in English, Math, Social Studies or Science	49%	92	35	75%	NO
Summary		77	50		20%
College Readiness Test Participation			AP/IB I	Participation - 'Un	ique' Studen

The first column of the table below presents the percentage of students enrolled in the 12th grade who took the SAT or ACT and the percentage of students enrolled in 10th and 11th grade who took the PSAT. The second column provides the average across the school's peer group for these two metrics.

2014-15 Percent of Students	School	Peer Avg.	State Avg
Participating in SAT	63.5%	77.8%	79.1%
Participating in ACT	15.1%		25.2%
Participating in PSAT or PLAN	100.0%	76.4%	79.6%
Participating in Dual Enrollment	0.0%		14.9%

The table below presents the proportion of 'unique' students enrolled in at least 11th and 12th grade i.e, each student is counted once regardless of how many AP or IB courses he/she may take. The table also presents the proportion of how many 'unique' students took at least one AP or IB test to the school's enrollment in 11th and 12th grade.

2014-15 Percent of Students Taking	School	Peer Avg.	State Avg.
One or More Course	33.9%	22.9%	36.3%
One or More Test	26.6%	22.5%	30.7%
At least one AP or IB Test in English, Math, Social Studies or Science	23.9%	19.3%	25.3%

Note: Students who are enrolled in AP/IB coursework or take AP/IB tests in grades other than 11th and 12th are included in the numerator of this calculation.

Page 13 of 24

#### **ENDNOTES**

- Michael J. Petrilli, et al., *High Stakes for High Achievers: State Accountability in the Age of ESSA*, pages 188–192, (District of Columbia: Thomas B. Fordham Institute, 2016), https://edexcellence.net/publications/high-stakes-forhigh-achievers.
- 2. "NJ School Performance Reports Interpretive Guide," page 3, accessed August 10, 2016, http://www.nj.gov/ education/pr/1415/NJSchoolPerformanceInterpretiveGuide.pdf.
- "2014-2015 School Performance Report-Atlantic City High School," New Jersey Department of Education, page 3, accessed August 10, 2016, http://www.nj.gov/education/pr/1415/01/01010010.pdf.
- 4. lbid., 13.

# NEW MEXICO



New Mexico has a sophisticated accountability system that encourages high schools to focus on all students' academic progress and rewards schools where students earn college credit before graduating. Replacing the first measure of "current standing" with a performance index would further improve the system.

#### THE PURPOSE OF THIS ANALYSIS

The Every Student Succeeds Act (ESSA) grants states more authority over their school accountability systems than did its predecessor, No Child Left Behind (NCLB). Consequently, states now have an opportunity to design school rating systems that improve upon the NCLB model, especially when it comes to high achievers.

NCLB meant well (as did many state accountability systems that preceded it), but it had a pernicious flaw: it strongly incentivized schools to focus exclusively on low-performing students' "proficiency" and high school graduation rates, ignoring the educational needs of high achievers, who were likely to pass state reading and math tests and earn a diploma regardless of what happened in the classroom. This may be why the United States has seen significant achievement growth and much higher graduation rates for its lowest-performing students over the last twenty years but smaller gains for its top students.

Starting in 2011, former secretary of education Arne Duncan offered waivers to states that wanted the flexibility to redesign their accountability systems. In particular, states were allowed to incorporate the use of real student growth measures into their school determinations. This was a much fairer way of evaluating schools' impact on student achievement than looking only at proficiency rates, which are strongly correlated with student demographics, family circumstance, and prior achievement. And, just as significantly, well-designed growth measures can eliminate the temptation for schools to ignore their high achievers.

In 2015, Congress replaced NCLB and its waivers with the ESSA, which maintains NCLB's requirement that states assess students annually in grades 3–8 and once in high school. Under ESSA, states must now use four types of indicators to rate high schools: academic achievement (which can include student growth); graduation rates; growth toward English proficiency for English language learners; and at least one other valid, reliable indicator of school quality or student success. Furthermore, each of the academic indicators (1–3) must carry "substantial" weight and, in the aggregate, must count "much more" than the fourth.

To help states make the most of the ESSA opportunity, we have reviewed how well their present, intended, or most recently employed accountability systems serve high achievers. If a state's system doesn't do a satisfactory job of incentivizing schools to focus on high achievers, we believe that strengthens the case for changing it materially.

States may think we're being premature in evaluating their systems during this time of massive change. Please understand that our primary objective is to identify the design features of an accountability system that works for all students—which we hope will become the prevailing model now that ESEA is reauthorized and states' testing regimes are becoming stable once again.

Here we examine New Mexico's system for rating high school performance during the 2015–16 school year—the most recent year for which information is available. We do not examine the quality of the state's standards, tests, or sanctions for low performance.

Part I of this report, released in August 2016, examined New Mexico's rating systems for elementary and middle schools.<sup>1</sup>

#### How States Can Prioritize High Achievers in Their High School Accountability Systems

In our view, states can and should take four steps to ensure that the needs of high achievers are prioritized under ESSA.

- 1. For the first academic indicator required by ESSA (academic achievement), give high schools incentives for getting more students to an advanced level. Under ESSA, states will continue to track the percentage of students who attain proficiency on state tests. They should also give high schools incentives for getting students to an advanced level (such as level four on Smarter Balanced or level five on PARCC). For example, they might create an achievement index that gives schools partial credit for getting students to a basic level, full credit for getting students to a proficient level, and additional credit for getting students to an advanced level. (It's not entirely clear from the Department of Education's proposed regulations whether this will be allowed, though we don't see anything in the law prohibiting it.)
- 2. Use the flexibility provided by ESSA to rate high schools using a true growth model—that is, one that includes the progress of individual students at all achievement levels and not just those who are low-performing or below the "proficient" line. Regrettably, some states still don't consider individual student growth, don't use it at the high school level, or use a growth-to-proficiency system that continues to encourage schools to ignore the needs of students above (or far above) the proficient level. Using true growth models—such as those that estimate a school's value added or median growth percentile—is preferable.
- 3. When determining summative high school ratings, make growth—across the achievement spectrum count at least as much as achievement. The Department of Education's proposed regulations under ESSA require states to combine multiple factors into summative school ratings, probably through an index. Each of the first three indicators (achievement, graduation rate, and progress toward English proficiency) must carry "substantial" weight. In our view, states should (and, under ESSA, are free to) make growth count at least as much as achievement does. Otherwise, schools will continue to face an incentive to ignore their high performers. (States that don't yet roll their indicators up to a summative rating for the school receive a "not applicable" designation here.)

4. Include an indicator that gives high schools an incentive to help able students earn college credit before they graduate. One "indicator of school quality or student success" should be the percentage of students who earn college credit via AP, IB, and/or dual-enrollment programs, which are among the best ways to challenge high performers. It's important that states focus on actual attainment of college credit or the equivalent, not just participation in these programs, lest the incentives encourage the wrong behavior by schools: shoving students into AP, IB, and/or dual enrollment even if they are not prepared to succeed, leading to frustration on their part and potentially harming the experience of their higher-achieving peers. Let us also acknowledge the questionable value of many of today's dual-enrollment programs. Students are often taught not by college professors but by high school teachers, and the "college credit" earned doesn't always transfer to bona fide colleges. States should therefore encourage more high schools to offer AP and IB courses because those come with external exams, which ensure program quality and rigor.

#### **DOES NEW MEXICO'S HIGH SCHOOL ACCOUNTABILITY SYSTEM PRIORITIZE HIGH ACHIEVERS?**

IND	ICATOR	RATINGS	NOTES
1.	Does the state rate high schools' academic achievement using a model that gives additional credit for students achieving at an advanced level?		New Mexico's first measure of "current standing" does not give additional credit for students achieving at an advanced level. <sup>2</sup> (See Exhibit A.)
2.	Does the state rate high schools' growth using a model that includes the progress of all individual students, not just those below the "proficient" line?	$\mathbf{\mathbf{\mathbf{\mathbf{\mathbf{\mathbf{\mathbf{\mathbf{\mathbf{\mathbf{\mathbf{\mathbf{\mathbf{\mathbf{\mathbf{\mathbf{\mathbf{\mathbf{$	New Mexico uses several multivariate value-added models. <sup>3</sup> Multivariate value-added models estimate a school's contribution to students' academic growth by comparing their actual growth to their expected growth based on prior achievement and other factors.
3.	When calculating summative high school ratings, does the state assign at least as much weight to "growth for all students" as it does to achievement?	$\bigstar$	At the high school level, "growth for all students" and growth for the three highest achieving quartiles count for 30 percent of a school's summative rating, while achievement counts for 20 percent. (See Exhibits A and B.)
4.	Does the state rate high schools' success in helping students earn college credit before graduating via AP, IB, and/or dual-enrollment programs?	$\star$	New Mexico rates high schools' success in helping students earn college credit before graduating. <sup>4</sup> (See Exhibits A and B.)

#### **EXHIBIT A^5**

Overall Model and Points - Elementary and Middle Schools		Po	oints
Current Standing	Percent Proficient	20*	
How did students perform in the most recent school year? Students are tested on how well they met targets for their grade level (Proficient).	Value-added conditioning of proficiencies, accounting for school characteristics for the past 3 years.	20*	40
School Growth In the past 3 years did the school increase grade level performance? For example, did this year's 3 <sup>rd</sup> graders improve over last year's 3 <sup>rd</sup> graders?	Value-added conditioning of performance, taking into account school characteristics for the past 3 years.	10	10
Growth of Higher Performing Students (Q3) How well did the school help individual students improve? The highest performing students are those whose prior scores placed them in the top three quarters (75%) of their school.	Individual Student Growth over the past 3 years is compared to the average for the state.	20	20
Growth of Lowest Performing Students (Q1) How well did the school help individual students improve? The lowest performing students are those whose prior scores placed them in the bottom quarter (25%) of their school.	Individual Student Growth over the past 3 years is compared to average for the state.	20	20
Opportunity to Learn	Attendance for all students	5	
Does the school foster an environment that facilitates learning? Are teachers using recognized instructional methods, and do students want to come to school?	Classroom survey	5	10
Total			100
Student and Parent Engagement Does the school show exceptional aptitude for involving students and parents in education, reducing truancy, and promoting extracurricular activities?	Bonus Points		+5

\*These values will change in 2017 to the original weighting scheme of 25 / 15.

### **EXHIBIT B^6**

School Grade Report 2016	t Card		Final	Grade	
dorado High		_			
strict: Albuquerque Public Schools ade Range: 9 - 12 Code: 1515 St	This: atewide C Benc	School			
urrent Standing ow did students perform in the most recent school year? What percen i students are on grade level? Did students improve more or less than opected?	t12.5	•	Grade C	School Points 13.82	Possible Points 30
chool Growth d the school as a whole improve student performance more or less an expected?	5.8		с	5.36	10
tudent Growth of Highest Performing Students re the highest performing students in math and reading improving more less than expected? The highest performing students are in the top ree quarters (75%) of past performance of their school.	3.6		в	4.89	10
tudent Growth of Lowest Performing Students re the lowest performing students in math and reading improving more less than expected? The lowest performing students are in the botton warter (25%) of past performance in their school.		7.7	F	5.69	10
pportunity to Learn o parents and students believe their school is a good place to learn? Is udent attendance high?	_	6.0	в	7.04	8
raduation re students graduating in four years? What percent of students are aduating in 4, 5, or 6 years? And is the school improving its graduation te over time?		12.8	D	11.08	17
ollege and Career Readiness that percent of students are participating in college preparation or preer pathway programs while in high school? What percent are eeting expectations when presented with those opportunities?		9.0	A	11.87	15
onus Points oes the school earn additional credit for reducing truancy, promoting tracurricular activities, and engaging parents and students?	1.6			5.00	5
	3-Year Average 74.3	Final School Grad 75.0 to < 100.0 65.0 to < 75.0 50.0 to < 65.0 25.0 to < 65.0	de A B C	Total Points 64.75	

#### **ENDNOTES**

- Michael J. Petrilli, et al., *High Stakes for High Achievers: State Accountability in the Age of ESSA*, pages 193–198, (District of Columbia: Thomas B. Fordham Institute, 2016), https://edexcellence.net/publications/high-stakes-forhigh-achievers.
- "School Grading Technical Guide," New Mexico Public Education Department, page 15, accessed October 10, 2016, http://aae.ped.state.nm.us/SchoolGradingLinks/1516/TECHNICAL%20ASSISTANCE%20FOR%20 EDUCATORS/School%20Grading%20Technical%20Guide%20%202016.pdf.
- 3. Ibid., 18.
- 4. Ibid., 26–27.
- 5. "School Grading Technical Guide," 33.
- "School Grade Report Card 2016 Albuquerque Public Schools Eldorado High," New Mexico Public Education Department, page 1, accessed October 10, 2016, http://aae.ped.state.nm.us/docs/1516/SchoolGrading/001\_515\_ ALBUQUERQUE\_PUBLIC\_SCHOOLS\_ELDORADO\_HIGH\_SchoolGrading\_2016.pdf.

# NEW YORK

The "high level concepts" released by the New York State Education Department suggest its planned accountability system will give schools a stronger incentive to focus on their high-achieving students.

**THREE STARS OUT OF THREE** 

#### THE PURPOSE OF THIS ANALYSIS

The Every Student Succeeds Act (ESSA) grants states more authority over their school accountability systems than did its predecessor, No Child Left Behind (NCLB). Consequently, states now have an opportunity to design school rating systems that improve upon the NCLB model, especially when it comes to high achievers.

NCLB meant well (as did many state accountability systems that preceded it), but it had a pernicious flaw: it strongly incentivized schools to focus exclusively on low-performing students' "proficiency" and high school graduation rates, ignoring the educational needs of high achievers, who were likely to pass state reading and math tests and earn a diploma regardless of what happened in the classroom. This may be why the United States has seen significant achievement growth and much higher graduation rates for its lowest-performing students over the last twenty years but smaller gains for its top students.

Starting in 2011, former secretary of education Arne Duncan offered waivers to states that wanted the flexibility to redesign their accountability systems. In particular, states were allowed to incorporate the use of real student growth measures into their school determinations. This was a much fairer way of evaluating schools' impact on student achievement than looking only at proficiency rates, which are strongly correlated with student demographics, family circumstance, and prior achievement. And, just as significantly, well-designed growth measures can eliminate the temptation for schools to ignore their high achievers.

In 2015, Congress replaced NCLB and its waivers with the ESSA, which maintains NCLB's requirement that states assess students annually in grades 3–8 and once in high school. Under ESSA, states must now use four types of indicators to rate high schools: academic achievement (which can include student growth); graduation rates; growth toward English proficiency for English language learners; and at least one other valid, reliable indicator of school quality or student success. Furthermore, each of the academic indicators (1–3) must carry "substantial" weight and, in the aggregate, must count "much more" than the fourth.

To help states make the most of the ESSA opportunity, we have reviewed how well their present, intended, or most recently employed accountability systems serve high achievers. If a state's system doesn't do a satisfactory job of incentivizing schools to focus on high achievers, we believe that strengthens the case for changing it materially.

States may think we're being premature in evaluating their systems during this time of massive change. Please understand that our primary objective is to identify the design features of an accountability system that works for all students—which we hope will become the prevailing model now that ESEA is reauthorized and states' testing regimes are becoming stable once again.

Here we examine New York's plan for rating high school performance under ESSA.<sup>1</sup> We do not examine the quality of the state's standards, tests, or sanctions for low performance.

Part I of this report, released in August 2016, examined New York's rating systems for elementary and middle schools.<sup>2</sup>

#### How States Can Prioritize High Achievers in Their High School Accountability Systems

In our view, states can and should take four steps to ensure that the needs of high achievers are prioritized under ESSA.

- 1. For the first academic indicator required by ESSA (academic achievement), give high schools incentives for getting more students to an advanced level. Under ESSA, states will continue to track the percentage of students who attain proficiency on state tests. They should also give high schools incentives for getting students to an advanced level (such as level four on Smarter Balanced or level five on PARCC). For example, they might create an achievement index that gives schools partial credit for getting students to a basic level, full credit for getting students to a proficient level, and additional credit for getting students to an advanced level. (It's not entirely clear from the Department of Education's proposed regulations whether this will be allowed, though we don't see anything in the law prohibiting it.)
- 2. Use the flexibility provided by ESSA to rate high schools using a true growth model—that is, one that includes the progress of individual students at all achievement levels and not just those who are low-performing or below the "proficient" line. Regrettably, some states still don't consider individual student growth, don't use it at the high school level, or use a growth-to-proficiency system that continues to encourage schools to ignore the needs of students above (or far above) the proficient level. Using true growth models—such as those that estimate a school's value added or median growth percentile—is preferable.
- 3. When determining summative high school ratings, make growth—across the achievement spectrum count at least as much as achievement. The Department of Education's proposed regulations under ESSA require states to combine multiple factors into summative school ratings, probably through an index. Each of the first three indicators (achievement, graduation rate, and progress toward English proficiency) must carry "substantial" weight. In our view, states should (and, under ESSA, are free to) make growth count at least as much as achievement does. Otherwise, schools will continue to face an incentive to ignore their high performers. (States that don't yet roll their indicators up to a summative rating for the school receive a "not applicable" designation here.)

4. Include an indicator that gives high schools an incentive to help able students earn college credit before they graduate. One "indicator of school quality or student success" should be the percentage of students who earn college credit via AP, IB, and/or dual-enrollment programs, which are among the best ways to challenge high performers. It's important that states focus on actual attainment of college credit or the equivalent, not just participation in these programs, lest the incentives encourage the wrong behavior by schools: shoving students into AP, IB, and/or dual enrollment even if they are not prepared to succeed, leading to frustration on their part and potentially harming the experience of their higher-achieving peers. Let us also acknowledge the questionable value of many of today's dual-enrollment programs. Students are often taught not by college professors but by high school teachers, and the "college credit" earned doesn't always transfer to bona fide colleges. States should therefore encourage more high schools to offer AP and IB courses because those come with external exams, which ensure program quality and rigor.

IND	ICATOR	RATINGS	NOTES
1.	Does the state rate high schools' academic achievement using a model that gives additional credit for students achieving at an advanced level?	$\star$	In addition to using a performance index, New York will give "extra credit" for students who perform at an advanced level. <sup>3</sup> (See Exhibit A.)
2.	Does the state rate high schools' growth using a model that includes the progress of all individual students, not just those below the "proficient" line?	$\star$	New York will use a student growth percentile model. <sup>4</sup> A student growth percentile model compares students to peers with similar achievement in the previous school year by ranking them based on their year-to-year growth.
3.	When calculating summative high school ratings, does the state assign at least as much weight to "growth for all students" as it does to achievement?	NA	New York will not calculate summative ratings for most high schools. <sup>5</sup>
4.	Does the state rate high schools' success in helping students earn college credit before graduating via AP, IB, and/or dual-enrollment programs?	$\star$	New York plans to rate high schools based on students' participation in advanced coursework and performance on nationally recognized tests. <sup>6</sup> We encourage state policymakers to focus on performance rather than participation, so schools don't have an incentive to enroll students in courses for which they may not be prepared.

#### DOES NEW YORK'S HIGH SCHOOL ACCOUNTABILITY SYSTEM PRIORITIZE HIGH ACHIEVERS?

#### **EXHIBIT** $\mathbf{A}^7$

### Performance Index (PI)

- For each school and district, NYSED calculates a Performance Index value for all the accountable subgroups (30 or more tested students) for all the accountability measures at the elementary/middle and secondary levels.
- A Performance Index is a value from 0 to 200 that is assigned to an accountability group, indicating how that group performed on a required State assessment (or approved alternative) in English language arts, mathematics, or science.
- PI = %Level 2 + %Level 3 + %Level 4 + %Level 3 + %Level 4

engage<sup>ny</sup>

### Performance Index: Example

		Count of students performing at level:					
Grade	Student Count	Level 1	Level 2	Level 3	Level 4		
5	35	12	7	10	6		
6	42	4	14	14	10		
7	30	6	10	10	4		
Total	107	22	31	34	20		

 $PI = [(31+34+20+34+20) \div 107] \times 100 = 130$ 

For Common Core Regents Exams, the five performance levels are converted into four accountability levels and the PI is determined.

engage<sup>ny</sup> Our Students. Their Morrant.

#### **ENDNOTES**

- 1. New York's rating is based on "high level concepts" documents released by the State Education Department on October 18, 2016. According to the NYSED website, feedback on these concepts will be gathered during the remainder of 2016 and into 2017. That feedback "will inform the draft ESSA plan to be presented to the Board of Regents for approval. After the Board approves the plan, the Department will submit the plan to the Governor for review and the U.S. Department for Education for approval in 2017." See here for more: http://www.nysed.gov/ news/2016/state-education-department-proposes-high-level-concepts-draft-every-student-succeeds-act. (Note that New York would not have rated as highly had we rated its existing system.)
- Michael J. Petrilli, et al., High Stakes for High Achievers: State Accountability in the Age of ESSA, pages 199–203, (District of Columbia: Thomas B. Fordham Institute, 2016), https://edexcellence.net/publications/high-stakes-forhigh-achievers.
- "High Concept Idea Summaries: Accountability Measurements and Methodology," New York State Department of Education, page 5, accessed October 20, 2016, http://www.p12.nysed.gov/accountability/essa.html.
- 4. "2014–15 Technical Report for Growth Measures," New York State Education Department, accessed July 27, 2016, https://www.engageny.org/file/147081/download/2014-15-technical-report-for-growth-measures.
   pdf?token=4Kdm3PMf.
- 5. "New York State Education at a Glance," accessed October 21,2016, http://data.nysed.gov/.
- 6. "High Concept Idea Summaries: Accountability Measurements and Methodology," page 13.
- 7. "Focus Districts: Identification, Requirements, and Interventions," slide 12, accessed July 17, 2016, http://www.p12. nysed.gov/accountability/PPTFocusDistrictWebinar020116.pptx.

## **NORTH CAROLINA**



North Carolina includes high-achieving students in its growth model but does little else to encourage high schools to pay attention to them.

#### THE PURPOSE OF THIS ANALYSIS

The Every Student Succeeds Act (ESSA) grants states more authority over their school accountability systems than did its predecessor, No Child Left Behind (NCLB). Consequently, states now have an opportunity to design school rating systems that improve upon the NCLB model, especially when it comes to high achievers.

NCLB meant well (as did many state accountability systems that preceded it), but it had a pernicious flaw: it strongly incentivized schools to focus exclusively on low-performing students' "proficiency" and high school graduation rates, ignoring the educational needs of high achievers, who were likely to pass state reading and math tests and earn a diploma regardless of what happened in the classroom. This may be why the United States has seen significant achievement growth and much higher graduation rates for its lowest-performing students over the last twenty years but smaller gains for its top students.

Starting in 2011, former secretary of education Arne Duncan offered waivers to states that wanted the flexibility to redesign their accountability systems. In particular, states were allowed to incorporate the use of real student growth measures into their school determinations. This was a much fairer way of evaluating schools' impact on student achievement than looking only at proficiency rates, which are strongly correlated with student demographics, family circumstance, and prior achievement. And, just as significantly, well-designed growth measures can eliminate the temptation for schools to ignore their high achievers.

In 2015, Congress replaced NCLB and its waivers with the ESSA, which maintains NCLB's requirement that states assess students annually in grades 3–8 and once in high school. Under ESSA, states must now use four types of indicators to rate high schools: academic achievement (which can include student growth); graduation rates; growth toward English proficiency for English language learners; and at least one other valid, reliable indicator of school quality or student success. Furthermore, each of the academic indicators (1–3) must carry "substantial" weight and, in the aggregate, must count "much more" than the fourth.

To help states make the most of the ESSA opportunity, we have reviewed how well their present, intended, or most recently employed accountability systems serve high achievers. If a state's system doesn't do a satisfactory job of incentivizing schools to focus on high achievers, we believe that strengthens the case for changing it materially.

States may think we're being premature in evaluating their systems during this time of massive change. Please understand that our primary objective is to identify the design features of an accountability system that works for all students—which we hope will become the prevailing model now that ESEA is reauthorized and states' testing regimes are becoming stable once again.

Here we examine North Carolina's system for rating high school performance during the 2015–16 school year—the most recent year for which information is available. We do not examine the quality of the state's standards, tests, or sanctions for low performance.

Part I of this report, released in August 2016, examined North Carolina's rating systems for elementary and middle schools.

#### How States Can Prioritize High Achievers in Their High School Accountability Systems

In our view, states can and should take four steps to ensure that the needs of high achievers are prioritized under ESSA.

- 1. For the first academic indicator required by ESSA (academic achievement), give high schools incentives for getting more students to an advanced level. Under ESSA, states will continue to track the percentage of students who attain proficiency on state tests. They should also give high schools incentives for getting students to an advanced level (such as level four on Smarter Balanced or level five on PARCC). For example, they might create an achievement index that gives schools partial credit for getting students to a basic level, full credit for getting students to a proficient level, and additional credit for getting students to an advanced level. (It's not entirely clear from the Department of Education's proposed regulations whether this will be allowed, though we don't see anything in the law prohibiting it.)
- 2. Use the flexibility provided by ESSA to rate high schools using a true growth model—that is, one that includes the progress of individual students at all achievement levels and not just those who are low-performing or below the "proficient" line. Regrettably, some states still don't consider individual student growth, don't use it at the high school level, or use a growth-to-proficiency system that continues to encourage schools to ignore the needs of students above (or far above) the proficient level. Using true growth models—such as those that estimate a school's value added or median growth percentile—is preferable.
- 3. When determining summative high school ratings, make growth—across the achievement spectrum count at least as much as achievement. The Department of Education's proposed regulations under ESSA require states to combine multiple factors into summative school ratings, probably through an index. Each of the first three indicators (achievement, graduation rate, and progress toward English proficiency) must carry "substantial" weight. In our view, states should (and, under ESSA, are free to) make growth count at least as much as achievement does. Otherwise, schools will continue to face an incentive to ignore their high performers. (States that don't yet roll their indicators up to a summative rating for the school receive a "not applicable" designation here.)

4. Include an indicator that gives high schools an incentive to help able students earn college credit before they graduate. One "indicator of school quality or student success" should be the percentage of students who earn college credit via AP, IB, and/or dual-enrollment programs, which are among the best ways to challenge high performers. It's important that states focus on actual attainment of college credit or the equivalent, not just participation in these programs, lest the incentives encourage the wrong behavior by schools: shoving students into AP, IB, and/or dual enrollment even if they are not prepared to succeed, leading to frustration on their part and potentially harming the experience of their higher-achieving peers. Let us also acknowledge the questionable value of many of today's dual-enrollment programs. Students are often taught not by college professors but by high school teachers, and the "college credit" earned doesn't always transfer to bona fide colleges. States should therefore encourage more high schools to offer AP and IB courses because those come with external exams, which ensure program quality and rigor.

#### **DOES NORTH CAROLINA'S HIGH SCHOOL ACCOUNTABILITY SYSTEM PRIORITIZE HIGH ACHIEVERS?**

IND	ICATOR	RATINGS	NOTES
1.	Does the state rate high schools' academic achievement using a model that gives additional credit for students achieving at an advanced level?	$\sum_{i=1}^{n}$	North Carolina does not give additional credit for students achieving at an advanced level. <sup>2</sup>
2.	Does the state rate high schools' growth using a model that includes the progress of all individual students, not just those below the "proficient" line?	$\star$	North Carolina uses a multivariate value-added model. <sup>3</sup> A multivariate value-added model estimates a school's contribution to students' academic growth by comparing their actual growth to their expected growth based on prior achievement and other factors.
3.	When calculating summative high school ratings, does the state assign at least as much weight to "growth for all students" as it does to achievement?		At the high school level, achievement counts for 80 percent of a school's summative rating, while "growth for all students" counts for just 20 percent. (See Exhibit A.)
4.	Does the state rate high schools' success in helping students earn college credit before graduating via AP, IB, and/or dual-enrollment programs?		North Carolina does not rate high schools' success in helping students earn college credit before graduating. <sup>4</sup>

#### **EXHIBIT A**<sup>5</sup>

### Select School Year 2015

School Performance Grade: School Performance Grades were issued as required by the NC General Assembly. All public schools in North Carolina have been assigned an A through Fielter grade based on achievement and growth. The achievement score is worth 80% of the school performance grade, and the growth score is worth 80% of the school performance grade. After combining these 2 values, the score is placed on the following scale:

A: 85-100 points B: 70-84 points C: 55-69 points D: 40-54 points F: Less than 40 points


Schools may be designated with an A+NG if, after being assigned an "A" using the school performance grade calculations, the school does not demonstrate significant gaps between subgroups that exceeds the state gap on achievement/graduation rates.

In the event that a school meets or exceeds growth and their final score and grade are reduced when growth is combined with achievement. growth will not be included in the final score and grade. The achievement score will be used as the final score and grade. For schools that do not meet growth. If their score and grade are reduced, growth will remain in the final score and grade calculation. For more information about the growth score, please double click in the row of the schoolyou are interested in.

In addition to the final score and grade, schook containing any grades K-8 that administer math and English language arts/reading assessments are also given separate scores and grades based on the ochievement and growth of math results and English language arts/ reading results using the same formula and scale as the overall School Performance Grade.

To protect student privacy, any percentage that is greater than or equal to 95 appears as 95% and any percentage that is less than 5% is displayed as ".".

Some schools may not receive a School Performance Grade. These



School Performance Score = (.8 x Achievement Score) + (.2 x Growth Score)

#### 204

#### **ENDNOTES**

- Michael J. Petrilli, et al., *High Stakes for High Achievers: State Accountability in the Age of ESSA*, pages 204–208, (District of Columbia: Thomas B. Fordham Institute, 2016), https://edexcellence.net/publications/high-stakes-forhigh-achievers.
- 2. "Accountability Brief," North Carolina Department of Public Instruction, pages 1–2, accessed July 18, 2016, http://www.ncpublicschools.org/docs/accountability/reporting/schlprfrmbrf15.pdf.
- 3. Ibid.
- 4. Ibid.
- 5. "A.L. Brown High School Performance Grade and Score," North Carolina Department of Public Instruction, accessed July 18, 2016, https://ncreportcards.ondemand.sas.com/SASVisualAnalyticsViewer/ VisualAnalyticsViewer\_guest.jsp?reportPath=/ReportCard/NC\_SRC&reportName=NC+Report+Cards.

## **NORTH DAKOTA**



With an accountability system based on proficiency rates, North Dakota gives high schools a strong incentive to ignore their high-achieving students.

#### THE PURPOSE OF THIS ANALYSIS

The Every Student Succeeds Act (ESSA) grants states more authority over their school accountability systems than did its predecessor, No Child Left Behind (NCLB). Consequently, states now have an opportunity to design school rating systems that improve upon the NCLB model, especially when it comes to high achievers.

NCLB meant well (as did many state accountability systems that preceded it), but it had a pernicious flaw: it strongly incentivized schools to focus exclusively on low-performing students' "proficiency" and high school graduation rates, ignoring the educational needs of high achievers, who were likely to pass state reading and math tests and earn a diploma regardless of what happened in the classroom. This may be why the United States has seen significant achievement growth and much higher graduation rates for its lowest-performing students over the last twenty years but smaller gains for its top students.

Starting in 2011, former secretary of education Arne Duncan offered waivers to states that wanted the flexibility to redesign their accountability systems. In particular, states were allowed to incorporate the use of real student growth measures into their school determinations. This was a much fairer way of evaluating schools' impact on student achievement than looking only at proficiency rates, which are strongly correlated with student demographics, family circumstance, and prior achievement. And, just as significantly, well-designed growth measures can eliminate the temptation for schools to ignore their high achievers.

In 2015, Congress replaced NCLB and its waivers with the ESSA, which maintains NCLB's requirement that states assess students annually in grades 3–8 and once in high school. Under ESSA, states must now use four types of indicators to rate high schools: academic achievement (which can include student growth); graduation rates; growth toward English proficiency for English language learners; and at least one other valid, reliable indicator of school quality or student success. Furthermore, each of the academic indicators (1–3) must carry "substantial" weight and, in the aggregate, must count "much more" than the fourth.

To help states make the most of the ESSA opportunity, we have reviewed how well their present, intended, or most recently employed accountability systems serve high achievers. If a state's system doesn't do a satisfactory job of incentivizing schools to focus on high achievers, we believe that strengthens the case for changing it materially.

States may think we're being premature in evaluating their systems during this time of massive change. Please understand that our primary objective is to identify the design features of an accountability system that works for all students—which we hope will become the prevailing model now that ESEA is reauthorized and states' testing regimes are becoming stable once again.

Here we examine North Dakota's system for rating high school performance during the 2014–15 school year—the most recent year for which information is available. We do not examine the quality of the state's standards, tests, or sanctions for low performance.

Part I of this report, released in August 2016, examined North Dakota's rating systems for elementary and middle schools.

#### HOW STATES CAN PRIORITIZE HIGH ACHIEVERS IN THEIR HIGH SCHOOL ACCOUNTABILITY SYSTEMS

In our view, states can and should take four steps to ensure that the needs of high achievers are prioritized under ESSA.

- 1. For the first academic indicator required by ESSA (academic achievement), give high schools incentives for getting more students to an advanced level. Under ESSA, states will continue to track the percentage of students who attain proficiency on state tests. They should also give high schools incentives for getting students to an advanced level (such as level four on Smarter Balanced or level five on PARCC). For example, they might create an achievement index that gives schools partial credit for getting students to a basic level, full credit for getting students to a proficient level, and additional credit for getting students to an advanced level. (It's not entirely clear from the Department of Education's proposed regulations whether this will be allowed, though we don't see anything in the law prohibiting it.)
- 2. Use the flexibility provided by ESSA to rate high schools using a true growth model—that is, one that includes the progress of individual students at all achievement levels and not just those who are low-performing or below the "proficient" line. Regrettably, some states still don't consider individual student growth, don't use it at the high school level, or use a growth-to-proficiency system that continues to encourage schools to ignore the needs of students above (or far above) the proficient level. Using true growth models—such as those that estimate a school's value added or median growth percentile—is preferable.
- 3. When determining summative high school ratings, make growth—across the achievement spectrum count at least as much as achievement. The Department of Education's proposed regulations under ESSA require states to combine multiple factors into summative school ratings, probably through an index. Each of the first three indicators (achievement, graduation rate, and progress toward English proficiency) must carry "substantial" weight. In our view, states should (and, under ESSA, are free to) make growth count at least as much as achievement does. Otherwise, schools will continue to face an incentive to ignore their high performers. (States that don't yet roll their indicators up to a summative rating for the school receive a "not applicable" designation here.)

4. Include an indicator that gives high schools an incentive to help able students earn college credit before they graduate. One "indicator of school quality or student success" should be the percentage of students who earn college credit via AP, IB, and/or dual-enrollment programs, which are among the best ways to challenge high performers. It's important that states focus on actual attainment of college credit or the equivalent, not just participation in these programs, lest the incentives encourage the wrong behavior by schools: shoving students into AP, IB, and/or dual enrollment even if they are not prepared to succeed, leading to frustration on their part and potentially harming the experience of their higher-achieving peers. Let us also acknowledge the questionable value of many of today's dual-enrollment programs. Students are often taught not by college professors but by high school teachers, and the "college credit" earned doesn't always transfer to bona fide colleges. States should therefore encourage more high schools to offer AP and IB courses because those come with external exams, which ensure program quality and rigor.

#### **DOES NORTH DAKOTA'S HIGH SCHOOL ACCOUNTABILITY SYSTEM PRIORITIZE HIGH ACHIEVERS?**

IND	ICATOR	RATINGS	NOTES
1.	Does the state rate high schools' academic achievement using a model that gives additional credit for students achieving at an advanced level?		North Dakota does not give additional credit for students achieving at an advanced level. <sup>2</sup>
2.	Does the state rate high schools' growth using a model that includes the progress of all individual students, not just those below the "proficient" line?		North Dakota has yet to develop a growth model. <sup>3</sup>
3.	When calculating summative high school ratings, does the state assign at least as much weight to "growth for all students" as it does to achievement?	NA	North Dakota does not have a system for calculating summative school ratings.
4.	Does the state rate high schools' success in helping students earn college credit before graduating via AP, IB, and/or dual-enrollment programs?		North Dakota does not rate high schools' success in helping students earn college credit before graduating. (See Exhibit A.)

#### **EXHIBIT A^4**

dequate Yearly Pro	gress								Sec	ction
			Scho	ol Year 201	2.2014	Scho	ol Year 2014	-2015		
Mathematics			State	District	School	State	District	School	•	
Proficiency	' Goal		100.0%	100.0%	100.0%					
Actual Per	ent Proficient:		76.7%	62.0%	24.2%					
Participatio	on Goal		95.0%	95.0%	95.0%	95.0%	95.0%	95.0%		
Actual Pero	ent Participation:		98.5%	99.2%	98.3%	98.6%	99.0%	97.9%		
Reading										
Proficiency	Goal		100.0%	100.0%	100.0%					
Actual Pero	ent Proficient:		74.4%	52.9%	35.6%					
Participatio	on Goal		95.0%	95.0%	95.0%	95.0%	95.0%	95.0%		
Actual Pero	ent Participation:		98.4%	99.3%	98.3%	98.5%	99.0%	98.2%		
Attendance										
Secondary	Goal									
Actual Rate	2:									
Graduation										
Secondary	Goal		89.0%	89.0%	89.0%	89.0%	89.0%	89.0%		
Actual Rate	e:		87.2%	68.6%	68.6%	88.6%	68.9%	68.9%		
Did entity make AYF	97		NO	NO	NO	NO	YES	YES		
		School Yea	ar 2013-201	1			Scho	ol Year 2014	-2015	
	Math	Math	Reading	Reading	Grad	Math	Math	Reading	Reading	Gra
easons for School not making A	/P: Partic.	Prof.	Partic.	Prof.		Partic.	Prof.	Partic.	Prof.	
All students		*		*	+					
White	i	i	i	i	i					

All students					т				
White	i	i	i	i	i				
American Indian		*		*	+				
Black									
Hispanic									
Asian									
Students w/Limited English Prof. (LEP)		*		*	+	i		i	i
Low Income		*		*	+				
Students w/disabilities (IEP)		*		*	+				
		•	•	•		-	•	•	

	School Year	School Year
Secondary Indicators:	2013-2014	2014-2015
Graduation Rate	+	
Attendance Rate		

\* indicates an area for which AYP was not met

+ indicates met AYP based on the 4-, 5-, or 6-year graduation improvement target

DK, i = Insufficient data to determine AYP status

Partic. = Participation Rate

Prof. = Proficiency Rate

Adequate Yearly Progress was not determined based on achievement during school year 2014-15.

#### **ENDNOTES**

- Michael J. Petrilli, et al., *High Stakes for High Achievers: State Accountability in the Age of ESSA*, pages 209–213, (District of Columbia: Thomas B. Fordham Institute, 2016), https://edexcellence.net/publications/high-stakes-forhigh-achievers.
- "A Guide to the 2014-15 Annual Adequate Yearly Progress Report: August 2015," North Dakota Department of Public Instruction, pages 14–16, accessed July 27, 2016, https://www.nd.gov/dpi/uploads/91/Ayp1415Guide.pdf.
- 3. Ibid.
- 4. "North Dakota School Plant Profile 2014-2015 Turtle Mountain Community High School," North Dakota Department of Public Instruction, page 6, accessed July 27, 2016, https://www.nd.gov/dpi/reports/profile/1415/ ProfilePlant/4000785670912.pdf.

### Оню

THREE STARS OUT OF THREE

Ohio's accountability system is among the best in the country at encouraging high schools to pay attention to their high-achievers. Other states should take heed.

#### THE PURPOSE OF THIS ANALYSIS

The Every Student Succeeds Act (ESSA) grants states more authority over their school accountability systems than did its predecessor, No Child Left Behind (NCLB). Consequently, states now have an opportunity to design school rating systems that improve upon the NCLB model, especially when it comes to high achievers.

NCLB meant well (as did many state accountability systems that preceded it), but it had a pernicious flaw: it strongly incentivized schools to focus exclusively on low-performing students' "proficiency" and high school graduation rates, ignoring the educational needs of high achievers, who were likely to pass state reading and math tests and earn a diploma regardless of what happened in the classroom. This may be why the United States has seen significant achievement growth and much higher graduation rates for its lowest-performing students over the last twenty years but smaller gains for its top students.

Starting in 2011, former secretary of education Arne Duncan offered waivers to states that wanted the flexibility to redesign their accountability systems. In particular, states were allowed to incorporate the use of real student growth measures into their school determinations. This was a much fairer way of evaluating schools' impact on student achievement than looking only at proficiency rates, which are strongly correlated with student demographics, family circumstance, and prior achievement. And, just as significantly, well-designed growth measures can eliminate the temptation for schools to ignore their high achievers.

In 2015, Congress replaced NCLB and its waivers with the ESSA, which maintains NCLB's requirement that states assess students annually in grades 3–8 and once in high school. Under ESSA, states must now use four types of indicators to rate high schools: academic achievement (which can include student growth); graduation rates; growth toward English proficiency for English language learners; and at least one other valid, reliable indicator of school quality or student success. Furthermore, each of the academic indicators (1–3) must carry "substantial" weight and, in the aggregate, must count "much more" than the fourth.

To help states make the most of the ESSA opportunity, we have reviewed how well their present, intended, or most recently employed accountability systems serve high achievers. If a state's system doesn't do a satisfactory job of incentivizing schools to focus on high achievers, we believe that strengthens the case for changing it materially.

States may think we're being premature in evaluating their systems during this time of massive change. Please understand that our primary objective is to identify the design features of an accountability system that works for all students—which we hope will become the prevailing model now that ESEA is reauthorized and states' testing regimes are becoming stable once again.

Here we examine Ohio's system for rating high school performance during the 2015–16 school year—the most recent year for which information is available. We do not examine the quality of the state's standards, tests, or sanctions for low performance.

Part I of this report, released in August 2016, examined Ohio's rating systems for elementary and middle schools.

#### How States Can Prioritize High Achievers in Their High School Accountability Systems

In our view, states can and should take four steps to ensure that the needs of high achievers are prioritized under ESSA.

- 1. For the first academic indicator required by ESSA (academic achievement), give high schools incentives for getting more students to an advanced level. Under ESSA, states will continue to track the percentage of students who attain proficiency on state tests. They should also give high schools incentives for getting students to an advanced level (such as level four on Smarter Balanced or level five on PARCC). For example, they might create an achievement index that gives schools partial credit for getting students to a basic level, full credit for getting students to a proficient level, and additional credit for getting students to an advanced level. (It's not entirely clear from the Department of Education's proposed regulations whether this will be allowed, though we don't see anything in the law prohibiting it.)
- 2. Use the flexibility provided by ESSA to rate high schools using a true growth model—that is, one that includes the progress of individual students at all achievement levels and not just those who are low-performing or below the "proficient" line. Regrettably, some states still don't consider individual student growth, don't use it at the high school level, or use a growth-to-proficiency system that continues to encourage schools to ignore the needs of students above (or far above) the proficient level. Using true growth models—such as those that estimate a school's value added or median growth percentile—is preferable.
- 3. When determining summative high school ratings, make growth-across the achievement spectrumcount at least as much as achievement. The Department of Education's proposed regulations under ESSA require states to combine multiple factors into summative school ratings, probably through an index. Each of the first three indicators (achievement, graduation rate, and progress toward English proficiency) must carry "substantial" weight. In our view, states should (and, under ESSA, are free to) make growth count at least as much as achievement does. Otherwise, schools will continue to face an incentive to ignore their high performers. (States that don't yet roll their indicators up to a summative rating for the school receive a "not applicable" designation here.)

4. Include an indicator that gives high schools an incentive to help able students earn college credit before they graduate. One "indicator of school quality or student success" should be the percentage of students who earn college credit via AP, IB, and/or dual-enrollment programs, which are among the best ways to challenge high performers. It's important that states focus on actual attainment of college credit or the equivalent, not just participation in these programs, lest the incentives encourage the wrong behavior by schools: shoving students into AP, IB, and/or dual enrollment even if they are not prepared to succeed, leading to frustration on their part and potentially harming the experience of their higher-achieving peers. Let us also acknowledge the questionable value of many of today's dual-enrollment programs. Students are often taught not by college professors but by high school teachers, and the "college credit" earned doesn't always transfer to bona fide colleges. States should therefore encourage more high schools to offer AP and IB courses because those come with external exams, which ensure program quality and rigor.

#### **INDICATOR** RATINGS **NOTES** Does the state rate high schools' academic Ohio uses an achievement index to give additional credit for students achieving at "accelerated," "advanced," and achievement using a model that gives additional "advanced plus" levels.<sup>2</sup> (See Exhibit A.) credit for students achieving at an advanced level? Ohio uses a multivariate value-added model.<sup>5</sup> A 2. Does the state rate high schools' growth using a multivariate value-added model estimates a school's model that includes the progress of all individual contribution to students' academic growth by comparing students, not just those below the "proficient" their actual growth to their expected growth based on line? prior achievement and other factors. When calculating summative high school 3. ratings, does the state assign at least as much Ohio will not calculate summative school ratings until 2018.4 weight to "growth for all students" as it does to achievement? Does the state rate high schools' success in helping Starting in 2016, schools will earn points for students who 4. students earn college credit before graduating via earn a three on AP tests, a four on IB tests, or at least three dual enrollment credits.<sup>b</sup> AP, IB, and/or dual-enrollment programs?

#### **DOES OHIO'S HIGH SCHOOL ACCOUNTABILITY SYSTEM PRIORITIZE HIGH ACHIEVERS?**

### **EXHIBIT A^6**

2015 - 2016 Report Card for Ada High School	
SCHOOL GRADE Coming in 2018	
Achievement The Achievement component represents the number of students who passed the state tests and how well they performed on them.	The Progress component looks closely at the growth that all students are making based on their past performances.
Performance Index C	Value Added Adde
65.0%	Students with DisabilitiesC Lowest 20% in AchievementC
Gap Closing The Gap Closing component shows how well schools are meeting the performance expectations for our most vulnerable populations of students in English language arts, math and graduation.	Graduation Rate         COMPONENT GRADE           The Graduation Rate component looks at the precent of students who are successfully finishing high school with a diploma in four or five years.         B
Annual Measurable Objectives 55.6%F	Graduation Rates 90.5% of students graduated in 4 years
K-3 Literacy The K-3 Literacy component locks at how successful the school is at getting struggling readers on track to	Whether training in a technical field or preparing
proficiency in third grade and beyond.	ted to work of college, the repared of stocess component looks at how well prepared Ohio's students are for all future opportunities.
K-3 Literacy Improvement	

#### 214

#### **ENDNOTES**

- Michael J. Petrilli, et al., *High Stakes for High Achievers: State Accountability in the Age of ESSA*, pages 214–219, (District of Columbia: Thomas B. Fordham Institute, 2016), https://edexcellence.net/publications/high-stakes-forhigh-achievers.
- "Achievement Measure" Technical Documentation-2015-2016 Performance Index (PI) Score, Ohio Department of Education, page 1, accessed July, 1, 2016, http://education.ohio.gov/Topics/Data/Report-Card-Resources/ Achievement-Measure.
- "Common Questions about Ohio's Value-Added Student Growth Measure," Ohio Department of Education, page 1, accessed May 9, 2016, https://education.ohio.gov/getattachment/Topics/Data/Accountability-Resources/Value-Added-Technical-Reports-1/Questions-Value-Added-Student-Growth.pdf.aspx.
- "State Percentages for 2016 Ohio School Report Card", Ohio Department of Education, accessed July 5, 2016 http://education.ohio.gov/Topics/Data/Report-Card-Resources/Ohio-Report-Cards/State-Percentages-for-2016-Ohio-School-Report-Card.
- "Prepared for Success Measure" Ohio Department of Education, accessed July 1, 2016 http://education.ohio.gov/ Topics/Data/Report-Card-Resources/Prepared-for-Success-Measure.
- 6. "Ohio School Report Cards," Ohio Department of Education, assessed October 10, 2016, http://reportcard. education.ohio.gov/Pages/School-Report.aspx?SchoolIRN=000067.

### OKLAHOMA



Oklahoma's accountability system rewards high schools that help students earn college credit before graduating, but its growth and achievement indicators give schools an incentive to ignore high achievers.

#### THE PURPOSE OF THIS ANALYSIS

The Every Student Succeeds Act (ESSA) grants states more authority over their school accountability systems than did its predecessor, No Child Left Behind (NCLB). Consequently, states now have an opportunity to design school rating systems that improve upon the NCLB model, especially when it comes to high achievers.

NCLB meant well (as did many state accountability systems that preceded it), but it had a pernicious flaw: it strongly incentivized schools to focus exclusively on low-performing students' "proficiency" and high school graduation rates, ignoring the educational needs of high achievers, who were likely to pass state reading and math tests and earn a diploma regardless of what happened in the classroom. This may be why the United States has seen significant achievement growth and much higher graduation rates for its lowest-performing students over the last twenty years but smaller gains for its top students.

Starting in 2011, former secretary of education Arne Duncan offered waivers to states that wanted the flexibility to redesign their accountability systems. In particular, states were allowed to incorporate the use of real student growth measures into their school determinations. This was a much fairer way of evaluating schools' impact on student achievement than looking only at proficiency rates, which are strongly correlated with student demographics, family circumstance, and prior achievement. And, just as significantly, well-designed growth measures can eliminate the temptation for schools to ignore their high achievers.

In 2015, Congress replaced NCLB and its waivers with the ESSA, which maintains NCLB's requirement that states assess students annually in grades 3–8 and once in high school. Under ESSA, states must now use four types of indicators to rate high schools: academic achievement (which can include student growth); graduation rates; growth toward English proficiency for English language learners; and at least one other valid, reliable indicator of school quality or student success. Furthermore, each of the academic indicators (1–3) must carry "substantial" weight and, in the aggregate, must count "much more" than the fourth.

To help states make the most of the ESSA opportunity, we have reviewed how well their present, intended, or most recently employed accountability systems serve high achievers. If a state's system doesn't do a satisfactory job of incentivizing schools to focus on high achievers, we believe that strengthens the case for changing it materially.

States may think we're being premature in evaluating their systems during this time of massive change. Please understand that our primary objective is to identify the design features of an accountability system that works for all students—which we hope will become the prevailing model now that ESEA is reauthorized and states' testing regimes are becoming stable once again.

Here we examine Oklahoma's system for rating high school performance during the 2014–15 school year—the most recent year for which information is available. We do not examine the quality of the state's standards, tests, or sanctions for low performance.

Part I of this report, released in August 2016, examined Oklahoma's rating systems for elementary and middle schools.<sup>1</sup>

#### How States Can Prioritize High Achievers in Their High School Accountability Systems

In our view, states can and should take four steps to ensure that the needs of high achievers are prioritized under ESSA.

- 1. For the first academic indicator required by ESSA (academic achievement), give high schools incentives for getting more students to an advanced level. Under ESSA, states will continue to track the percentage of students who attain proficiency on state tests. They should also give high schools incentives for getting students to an advanced level (such as level four on Smarter Balanced or level five on PARCC). For example, they might create an achievement index that gives schools partial credit for getting students to a basic level, full credit for getting students to a proficient level, and additional credit for getting students to an advanced level. (It's not entirely clear from the Department of Education's proposed regulations whether this will be allowed, though we don't see anything in the law prohibiting it.)
- 2. Use the flexibility provided by ESSA to rate high schools using a true growth model—that is, one that includes the progress of individual students at all achievement levels and not just those who are low-performing or below the "proficient" line. Regrettably, some states still don't consider individual student growth, don't use it at the high school level, or use a growth-to-proficiency system that continues to encourage schools to ignore the needs of students above (or far above) the proficient level. Using true growth models—such as those that estimate a school's value added or median growth percentile—is preferable.
- 3. When determining summative high school ratings, make growth—across the achievement spectrum count at least as much as achievement. The Department of Education's proposed regulations under ESSA require states to combine multiple factors into summative school ratings, probably through an index. Each of the first three indicators (achievement, graduation rate, and progress toward English proficiency) must carry "substantial" weight. In our view, states should (and, under ESSA, are free to) make growth count at least as much as achievement does. Otherwise, schools will continue to face an incentive to ignore their high performers. (States that don't yet roll their indicators up to a summative rating for the school receive a "not applicable" designation here.)

### **DOES OKLAHOMA'S HIGH SCHOOL ACCOUNTABILITY SYSTEM PRIORITIZE HIGH ACHIEVERS?**

IND	ICATOR	RATINGS	NOTES
1.	Does the state rate high schools' academic achievement using a model that gives additional credit for students achieving at an advanced level?		Oklahoma does not give additional credit for students achieving at an advanced level. <sup>2</sup>
2.	Does the state rate high schools' growth using a model that includes the progress of all individual students, not just those below the "proficient" line?		Oklahoma uses a growth-to-proficiency model, which does not reward progress beyond the standard for proficiency. <sup>3</sup>
3.	When calculating summative high school ratings, does the state assign at least as much weight to "growth for all students" as it does to achievement?		Achievement counts for 50 percent of a high school's summative rating, while growth-to-proficiency for "all students" counts for just 25 percent. (See Exhibit A.)
4.	Does the state rate high schools' success in helping students earn college credit before graduating via AP, IB, and/or dual-enrollment programs?		Oklahoma gives bonus points to schools that help students earn college credit through AP and IB courses. <sup>4</sup> (See Exhibit A.)

**EXHIBIT A<sup>5</sup>** 

## **A-F Report Card** 2014-2015

Grades 09 - 12 District: OKLAHOMA CITY

55 1089 770 School: SOUTHEAST HS

	Letter Grade	Performance Index	# of Students	Subject
	A	91	371	English II/English III
94	В	84	464	Algebra I/Algebra II/Geometry
	F	58	182	Biology I
	С	76	185	US History
	В	81	1202	Overall 2015 Student Performance Grade
School Performanc		6) <sup>2</sup>	roficiency) (259	erall Student Growth (Progress Towards P
Grading Scale	Letter Grade	Performance Index	# of Students	Subject
	A	94	157	English II
Grade Letter Range Grade	A	93	201	Algebra I
	A	93	358	Overall 2015 Student Growth Grade
90-100 A		cv)(25%) <sup>3</sup>	ward Proficien	ttom Quartile Student Growth (Progress To
80-89 B	Letter Grade	Performance Index	# of Students	Subject
70-79 C	В	85	39	English II
60-69 D	A	92	50	Algebra I
Below 60 F	В	89	89	Overall Bottom Quartile Growth Grade
				us Points (Maximum 10 Points) <sup>4</sup>
		Points Earned		Category
			5 (92%)	Cohort Graduation Rate
	15%)	nce 94%, Participation >9	1 (Performar	Advanced Coursework
Overall Student Student Growth Performance	%)	nce 45%, Participation 61	0 (Performar	College Entrance Exam
25% 50%			1 (90%)	Low Performing Eighth Grade Cohort Rate
A-F Report			0 (72%)	EOIPerformance
A-r Report			1	Year to Year Growth
Card Breakdown				

<sup>1</sup> 2015 Student Achievement: 50% of the overall grade is based on the Oklahoma School Testing Program assessments in grades three (3) through high school.
<sup>2</sup> Overall Student Growth: 25% of the grade is based on annual student learning gains as measured by Oklahoma's standardized assessments in reading and
mathematics in grades three(3) through eight (8); and Algebra I and English II end-of-instruction tests.

<sup>3</sup> Bottom Quartile Student Growth: 25% of the grade is based on the growth of the bottom 25% of incoming students as measured by Oklahoma's standardized assessments in reading and mathematics in grades three(3) through eight(8); and Algebra I and English II end-of-instruction tests.

<sup>4</sup> Up to 10 bonus points are awarded for factors including attendance, dropout rate, advanced coursework, college entrance exams, graduation rate, overall performance and year to year growth. The categories for bonus points are determined by grades served at the site.

\*\*\* Insufficient number of students' scores to display results.

Note: If the percent of students tested is less than 95%, the overall grade is dropped one letter grade. If the percent of students tested is less than 90%, the grade is reduced to an F.

#### **ENDNOTES**

- Michael J. Petrilli, et al., *High Stakes for High Achievers: State Accountability in the Age of ESSA*, pages 220–224, (District of Columbia: Thomas B. Fordham Institute, 2016), https://edexcellence.net/publications/high-stakes-forhigh-achievers.
- "A to F Report Card Calculation Guide," Oklahoma State Department of Education, page 8, accessed July 25, 2016, http://sde.ok.gov/sde/sites/ok.gov.sde/files/documents/files/AtoFReportCardGuide.pdf.
- 3. lbid., 13.
- 4. Ibid., 26.
- "A-F Report Card 2014-2015 Southeast HS," Oklahoma State Department of Education, accessed July 25, 2016, http://afreportcards.ok.gov/Files/ReportCards2015/2015551089770.pdf.

## OREGON



Oregon's accountability system gives high schools few incentives to focus on their high-achieving students. Rewarding schools that help students earn college credit through AP, IB, or dual enrollment programs would improve the system.

### **THE PURPOSE OF THIS ANALYSIS**

The Every Student Succeeds Act (ESSA) grants states more authority over their school accountability systems than did its predecessor, No Child Left Behind (NCLB). Consequently, states now have an opportunity to design school rating systems that improve upon the NCLB model, especially when it comes to high achievers.

NCLB meant well (as did many state accountability systems that preceded it), but it had a pernicious flaw: it strongly incentivized schools to focus exclusively on low-performing students' "proficiency" and high school graduation rates, ignoring the educational needs of high achievers, who were likely to pass state reading and math tests and earn a diploma regardless of what happened in the classroom. This may be why the United States has seen significant achievement growth and much higher graduation rates for its lowest-performing students over the last twenty years but smaller gains for its top students.

Starting in 2011, former secretary of education Arne Duncan offered waivers to states that wanted the flexibility to redesign their accountability systems. In particular, states were allowed to incorporate the use of real student growth measures into their school determinations. This was a much fairer way of evaluating schools' impact on student achievement than looking only at proficiency rates, which are strongly correlated with student demographics, family circumstance, and prior achievement. And, just as significantly, well-designed growth measures can eliminate the temptation for schools to ignore their high achievers.

In 2015, Congress replaced NCLB and its waivers with the ESSA, which maintains NCLB's requirement that states assess students annually in grades 3–8 and once in high school. Under ESSA, states must now use four types of indicators to rate high schools: academic achievement (which can include student growth); graduation rates; growth toward English proficiency for English language learners; and at least one other valid, reliable indicator of school quality or student success. Furthermore, each of the academic indicators (1–3) must carry "substantial" weight and, in the aggregate, must count "much more" than the fourth.

To help states make the most of the ESSA opportunity, we have reviewed how well their present, intended, or most recently employed accountability systems serve high achievers. If a state's system doesn't do a satisfactory job of incentivizing schools to focus on high achievers, we believe that strengthens the case for changing it materially.

States may think we're being premature in evaluating their systems during this time of massive change. Please understand that our primary objective is to identify the design features of an accountability system that works for all students—which we hope will become the prevailing model now that ESEA is reauthorized and states' testing regimes are becoming stable once again.

Here we examine Oregon's system for rating high school performance during the 2013–14 school year—the most recent year for which information is available. We do not examine the quality of the state's standards, tests, or sanctions for low performance.

Part I of this report, released in August 2016, examined Oregon's rating systems for elementary and middle schools.

#### How States Can Prioritize High Achievers in Their High School Accountability Systems

In our view, states can and should take four steps to ensure that the needs of high achievers are prioritized under ESSA.

- 1. For the first academic indicator required by ESSA (academic achievement), give high schools incentives for getting more students to an advanced level. Under ESSA, states will continue to track the percentage of students who attain proficiency on state tests. They should also give high schools incentives for getting students to an advanced level (such as level four on Smarter Balanced or level five on PARCC). For example, they might create an achievement index that gives schools partial credit for getting students to a basic level, full credit for getting students to a proficient level, and additional credit for getting students to an advanced level. (It's not entirely clear from the Department of Education's proposed regulations whether this will be allowed, though we don't see anything in the law prohibiting it.)
- 2. Use the flexibility provided by ESSA to rate high schools using a true growth model—that is, one that includes the progress of individual students at all achievement levels and not just those who are low-performing or below the "proficient" line. Regrettably, some states still don't consider individual student growth, don't use it at the high school level, or use a growth-to-proficiency system that continues to encourage schools to ignore the needs of students above (or far above) the proficient level. Using true growth models—such as those that estimate a school's value added or median growth percentile—is preferable.
- 3. When determining summative high school ratings, make growth—across the achievement spectrum count at least as much as achievement. The Department of Education's proposed regulations under ESSA require states to combine multiple factors into summative school ratings, probably through an index. Each of the first three indicators (achievement, graduation rate, and progress toward English proficiency) must carry "substantial" weight. In our view, states should (and, under ESSA, are free to) make growth count at least as much as achievement does. Otherwise, schools will continue to face an incentive to ignore their high performers. (States that don't yet roll their indicators up to a summative rating for the school receive a "not applicable" designation here.)

221

#### **DOES OREGON'S HIGH SCHOOL ACCOUNTABILITY SYSTEM PRIORITIZE HIGH ACHIEVERS?**

INDICATOR		RATINGS	NOTES
1.	Does the state rate high schools' academic achievement using a model that gives additional credit for students achieving at an advanced level?		Oregon does not give additional credit for students achieving at an advanced level. <sup>2</sup>
2.	Does the state rate high schools' growth using a model that includes the progress of all individual students, not just those below the "proficient" line?	$\star$	Oregon uses a student growth percentile model. <sup>3</sup> A student growth percentile model compares students to peers with similar achievement in the previous school year by ranking them based on their year-to-year growth.
3.	When calculating summative high school ratings, does the state assign at least as much weight to "growth for all students" as it does to achievement?	$\bigstar$	At the high school level, "growth for all students" and achievement each count for 20 percent of a school's summative rating. <sup>4</sup> (See Exhibit A.)
4.	Does the state rate high schools' success in helping students earn college credit before graduating via AP, IB, and/or dual-enrollment programs?		Oregon does not rate schools' success in helping students earn college credit before graduating. (See Exhibit A.)

## **EXHIBIT** $A^5$

#### Table 20. Rating Indicators and Weights by School Type

	Weights by School Type					
Rating Indicator	Elementary/Middle	Combined	High			
Achievement	25	20	20			
Growth	50	30	20			
Subgroup Growth	25	15	10			
Graduation		25	35			
Subgroup Graduation	Not Applicable	10	15			

## **EXHIBIT B^6**



2013-2014 Report Card Rating Details Public Version - Final - October 9, 2014

District: Portland SD 1J School: Wilson High School

The purpose of the Report Card Rating Details report is to describe the rating methodology and display the data used by the school accountability system to determine the overall school rating that is shown on each school's Report Card. The Oregon Department of Education (ODE) piloted the school accountability system in 2011-2012 to identify Priority, Focus, and Model schools as part of the ESEA Waiver. For more details on the school report cards, please visit the following link: http://www.ode.state.or.us/go/schoolRC.

Performance Indicator	Level	% of Points Earned	Weight	Weighted Points	Level Assignment	Weighted Percent	
Academic Achievement					Level 5	87.0 or above	
(page 3)	Level 4	80.0%	20	16.0	Level 4	70.0 to 86.9	
				-	Level 3	47.0 to 69.9	
Academic Growth	Level 4	70.0%	20	14.0	Level 2	26.5 to 46.9	
(page 4)			200.00		Level 1	Less than 26.5	
Subgroup Growth Level 3		56.7%	10	5.7	Levels are calcu		
Graduation <sup>^</sup> Level 4		80.0%	35	28.0	percentage of points earned of the total points eligible. F schools with data on all		
Subgroup Graduation	Level 3	53.3%	15	8.0	indicators, the total points possible are: • 20 for Academic Achieveme		
Number of Missed Participation Targets* (page 8)         3           Schools that have Level 1 for Graduation can have an Overall Level no higher than Level 2.         3           Schools do not receive points for participation.         3           However, a school's overall Level is lowered by one evel for each consecutive year that it did not meet all participation targets, starting in 2012-13.         3           ** Schools are not rated in categories where they do not meet minimum student count requirements.         3		NA			<ul> <li>20 for Academi</li> <li>10 for Subgrou</li> <li>35 for Graduati</li> </ul>	p Growth on	
		Totals**		71.7	15 for Subgroup Gradua* The total score is matched scoring guide above to determine the school rating.		
			Weighted Percent 71			+	

## **Overall Level: Level 3**

## 224

#### **ENDNOTES**

- Michael J. Petrilli, et al., *High Stakes for High Achievers: State Accountability in the Age of ESSA*, pages 225–229, (District of Columbia: Thomas B. Fordham Institute, 2016), https://edexcellence.net/publications/high-stakes-forhigh-achievers.
- "Report Card Rating Policy and Technical Manual," Oregon Department of Education, pages 7–9, accessed July 5, 2016, http://www.ode.state.or.us/wma/data/schoolanddistrict/reportcard/docs/rc\_rating\_policy\_technical\_manual\_1314.pdf.
- 3. Ibid., 10.
- 4. lbid., 11–15.
- 5. Ibid., 28.
- 6. "Oregon Department of Education School and District Report Cards" Oregon Department of Education, accessed July 11, 2016 http://www.ode.state.or.us/data/reportcard/reports.aspx.

## PENNSYLVANIA



Pennsylvania's high school accountability system is one of the best in the country for high achievers. Other states should take heed.

## THE PURPOSE OF THIS ANALYSIS

The Every Student Succeeds Act (ESSA) grants states more authority over their school accountability systems than did its predecessor, No Child Left Behind (NCLB). Consequently, states now have an opportunity to design school rating systems that improve upon the NCLB model, especially when it comes to high achievers.

NCLB meant well (as did many state accountability systems that preceded it), but it had a pernicious flaw: it strongly incentivized schools to focus exclusively on low-performing students' "proficiency" and high school graduation rates, ignoring the educational needs of high achievers, who were likely to pass state reading and math tests and earn a diploma regardless of what happened in the classroom. This may be why the United States has seen significant achievement growth and much higher graduation rates for its lowest-performing students over the last twenty years but smaller gains for its top students.

Starting in 2011, former secretary of education Arne Duncan offered waivers to states that wanted the flexibility to redesign their accountability systems. In particular, states were allowed to incorporate the use of real student growth measures into their school determinations. This was a much fairer way of evaluating schools' impact on student achievement than looking only at proficiency rates, which are strongly correlated with student demographics, family circumstance, and prior achievement. And, just as significantly, well-designed growth measures can eliminate the temptation for schools to ignore their high achievers.

In 2015, Congress replaced NCLB and its waivers with the ESSA, which maintains NCLB's requirement that states assess students annually in grades 3–8 and once in high school. Under ESSA, states must now use four types of indicators to rate high schools: academic achievement (which can include student growth); graduation rates; growth toward English proficiency for English language learners; and at least one other valid, reliable indicator of school quality or student success. Furthermore, each of the academic indicators (1–3) must carry "substantial" weight and, in the aggregate, must count "much more" than the fourth.

schools to focus on high achievers, we believe that strengthens the case for changing it materially.

To help states make the most of the ESSA opportunity, we have reviewed how well their present, intended, or most recently employed accountability systems serve high achievers. If a state's system doesn't do a satisfactory job of incentivizing

States may think we're being premature in evaluating their systems during this time of massive change. Please understand that our primary objective is to identify the design features of an accountability system that works for all students—which we hope will become the prevailing model now that ESEA is reauthorized and states' testing regimes are becoming stable once again.

Here we examine Pennsylvania's system for rating high school performance during the 2015–16 school year—the most recent year for which information is available. We do not examine the quality of the state's standards, tests, or sanctions for low performance.

Part I of this report, released in August 2016, examined Pennsylvania's rating systems for elementary and middle schools.

#### How States Can Prioritize High Achievers in Their High School Accountability Systems

In our view, states can and should take four steps to ensure that the needs of high achievers are prioritized under ESSA.

- 1. For the first academic indicator required by ESSA (academic achievement), give high schools incentives for getting more students to an advanced level. Under ESSA, states will continue to track the percentage of students who attain proficiency on state tests. They should also give high schools incentives for getting students to an advanced level (such as level four on Smarter Balanced or level five on PARCC). For example, they might create an achievement index that gives schools partial credit for getting students to a basic level, full credit for getting students to a proficient level, and additional credit for getting students to an advanced level. (It's not entirely clear from the Department of Education's proposed regulations whether this will be allowed, though we don't see anything in the law prohibiting it.)
- 2. Use the flexibility provided by ESSA to rate high schools using a true growth model—that is, one that includes the progress of individual students at all achievement levels and not just those who are low-performing or below the "proficient" line. Regrettably, some states still don't consider individual student growth, don't use it at the high school level, or use a growth-to-proficiency system that continues to encourage schools to ignore the needs of students above (or far above) the proficient level. Using true growth models—such as those that estimate a school's value added or median growth percentile—is preferable.
- 3. When determining summative high school ratings, make growth—across the achievement spectrum count at least as much as achievement. The Department of Education's proposed regulations under ESSA require states to combine multiple factors into summative school ratings, probably through an index. Each of the first three indicators (achievement, graduation rate, and progress toward English proficiency) must carry "substantial" weight. In our view, states should (and, under ESSA, are free to) make growth count at least as much as achievement does. Otherwise, schools will continue to face an incentive to ignore their high performers. (States that don't yet roll their indicators up to a summative rating for the school receive a "not applicable" designation here.)

226

### **DOES PENNSYLVANIA'S HIGH SCHOOL ACCOUNTABILITY SYSTEM PRIORITIZE HIGH ACHIEVERS?**

IND	ICATOR	RATINGS	NOTES
1.	Does the state rate high schools' academic achievement using a model that gives additional credit for students achieving at an advanced level?	$\star$	Pennsylvania gives additional credit for students achieving at an advanced level. <sup>2</sup>
2.	Does the state rate high schools' growth using a model that includes the progress of all individual students, not just those below the "proficient" line?	$\star$	Pennsylvania uses a multivariate value-added model. <sup>3</sup> A multivariate value-added model estimates a school's contribution to students' academic growth by comparing their actual growth to their expected growth based on prior achievement and other factors.
3.	When calculating summative high school ratings, does the state assign at least as much weight to "growth for all students" as it does to achievement?	$\star$	At the high school level, "growth for all students" and achievement both count for 40 percent of a school's summative rating. <sup>4</sup>
4.	Does the state rate high schools' success in helping students earn college credit before graduating via AP, IB, and/or dual-enrollment programs?	$\bigstar$	Pennsylvania rates high schools' success in helping students earn college credit before graduating via AP, IB, and/or dual enrollment programs. <sup>5</sup>

## 228

#### **ENDNOTES**

- Michael J. Petrilli, et al., *High Stakes for High Achievers: State Accountability in the Age of ESSA*, pages 230–234, (District of Columbia: Thomas B. Fordham Institute, 2016), https://edexcellence.net/publications/high-stakes-forhigh-achievers.
- 2. "Pennsylvania School Performance Profile Frequently Asked Questions," Pennsylvania Department of Education, page 6, accessed July 13, 2016, http://paschoolperformance.org/FAQ.
- 3. "Pennsylvania Value Added Assessment System (PVAAS)," Pennsylvania Department of Education, accessed July
   13, 2016, http://www.education.pa.gov/K-12/Assessment%20and%20Accountability/Pennsylvania%20Value%20
   Added%20Assessment%20System/Pages/default.aspx#.VzDjC9IrIdU.
- 4. "Pennsylvania School Performance Profile Frequently Asked Questions," page 3.
- 5. Ibid., 6–7.

## **RHODE ISLAND**



Rhode Island plans to reward high schools where students earn college credit before graduating, but it does little else to encourage a focus on high achievers.

## THE PURPOSE OF THIS ANALYSIS

The Every Student Succeeds Act (ESSA) grants states more authority over their school accountability systems than did its predecessor, No Child Left Behind (NCLB). Consequently, states now have an opportunity to design school rating systems that improve upon the NCLB model, especially when it comes to high achievers.

NCLB meant well (as did many state accountability systems that preceded it), but it had a pernicious flaw: it strongly incentivized schools to focus exclusively on low-performing students' "proficiency" and high school graduation rates, ignoring the educational needs of high achievers, who were likely to pass state reading and math tests and earn a diploma regardless of what happened in the classroom. This may be why the United States has seen significant achievement growth and much higher graduation rates for its lowest-performing students over the last twenty years but smaller gains for its top students.

Starting in 2011, former secretary of education Arne Duncan offered waivers to states that wanted the flexibility to redesign their accountability systems. In particular, states were allowed to incorporate the use of real student growth measures into their school determinations. This was a much fairer way of evaluating schools' impact on student achievement than looking only at proficiency rates, which are strongly correlated with student demographics, family circumstance, and prior achievement. And, just as significantly, well-designed growth measures can eliminate the temptation for schools to ignore their high achievers.

In 2015, Congress replaced NCLB and its waivers with the ESSA, which maintains NCLB's requirement that states assess students annually in grades 3–8 and once in high school. Under ESSA, states must now use four types of indicators to rate high schools: academic achievement (which can include student growth); graduation rates; growth toward English proficiency for English language learners; and at least one other valid, reliable indicator of school quality or student success. Furthermore, each of the academic indicators (1–3) must carry "substantial" weight and, in the aggregate, must count "much more" than the fourth.

To help states make the most of the ESSA opportunity, we have reviewed how well their present, intended, or most recently employed accountability systems serve high achievers. If a state's system doesn't do a satisfactory job of incentivizing schools to focus on high achievers, we believe that strengthens the case for changing it materially.

States may think we're being premature in evaluating their systems during this time of massive change. Please understand that our primary objective is to identify the design features of an accountability system that works for all students—which we hope will become the prevailing model now that ESEA is reauthorized and states' testing regimes are becoming stable once again.

Here we examine Rhode Island's plan for rating high school performance under ESSA. We do not examine the quality of the state's standards, tests, or sanctions for low performance.

Part I of this report, released in August 2016, examined Rhode Island's rating systems for elementary and middle schools.

### How States Can Prioritize High Achievers in Their High School Accountability Systems

In our view, states can and should take four steps to ensure that the needs of high achievers are prioritized under ESSA.

- 1. For the first academic indicator required by ESSA (academic achievement), give high schools incentives for getting more students to an advanced level. Under ESSA, states will continue to track the percentage of students who attain proficiency on state tests. They should also give high schools incentives for getting students to an advanced level (such as level four on Smarter Balanced or level five on PARCC). For example, they might create an achievement index that gives schools partial credit for getting students to a basic level, full credit for getting students to a proficient level, and additional credit for getting students to an advanced level. (It's not entirely clear from the Department of Education's proposed regulations whether this will be allowed, though we don't see anything in the law prohibiting it.)
- 2. Use the flexibility provided by ESSA to rate high schools using a true growth model—that is, one that includes the progress of individual students at all achievement levels and not just those who are low-performing or below the "proficient" line. Regrettably, some states still don't consider individual student growth, don't use it at the high school level, or use a growth-to-proficiency system that continues to encourage schools to ignore the needs of students above (or far above) the proficient level. Using true growth models—such as those that estimate a school's value added or median growth percentile—is preferable.
- 3. When determining summative high school ratings, make growth—across the achievement spectrum count at least as much as achievement. The Department of Education's proposed regulations under ESSA require states to combine multiple factors into summative school ratings, probably through an index. Each of the first three indicators (achievement, graduation rate, and progress toward English proficiency) must carry "substantial" weight. In our view, states should (and, under ESSA, are free to) make growth count at least as much as achievement does. Otherwise, schools will continue to face an incentive to ignore their high performers. (States that don't yet roll their indicators up to a summative rating for the school receive a "not applicable" designation here.)

### DOES RHODE ISLAND'S HIGH SCHOOL ACCOUNTABILITY SYSTEM PRIORITIZE HIGH ACHIEVERS?

IND	ICATOR	RATINGS	NOTES
1.	Does the state rate high schools' academic achievement using a model that gives additional credit for students achieving at an advanced level?		Rhode Island will not give additional credit for students achieving at an advanced level. <sup>2</sup>
2.	Does the state rate high schools' growth using a model that includes the progress of all individual students, not just those below the "proficient" line?		Rhode Island will not rate growth at the high school level. <sup>3</sup>
3.	When calculating summative high school ratings, does the state assign at least as much weight to "growth for all students" as it does to achievement?		Growth will play no role in determining summative high school ratings. <sup>4</sup>
4.	Does the state rate high schools' success in helping students earn college credit before graduating via AP, IB, and/or dual-enrollment programs?	$\bigstar$	Rhode Island will rate high schools' success in helping students earn college credit before graduating. <sup>5</sup>

## **ENDNOTES**

- Michael J. Petrilli, et al., *High Stakes for High Achievers: State Accountability in the Age of ESSA*, pages 235–240, (District of Columbia: Thomas B. Fordham Institute, 2016), https://edexcellence.net/publications/high-stakes-forhigh-achievers.
- 2. "Rhode Island Accountability Process Revisions for School Year 2015 and 2016," Rhode Island Department of Education, accessed October 1, 2016, http://www.ride.ri.gov/Portals/O/Uploads/Documents/Information-and-Accountability-User-Friendly-Data/Accountability/RI-Accountability-Process-Revisions-for-SY15-16.pdf.
- 3. Ibid.
- 4. Ibid.
- "Frequently asked questions," Rhode Island Advanced Coursework Network, page 6, http://www.ride.ri.gov/ Portals/0/Uploads/Documents/Advanced%20Coursework/FAQ-AdvancedCoursework.pdf.

# **SOUTH CAROLINA**



South Carolina's accountability system does little to encourage high schools to focus on high achievers. Developing an individual growth measure for the high school years would improve the system.

## THE PURPOSE OF THIS ANALYSIS

The Every Student Succeeds Act (ESSA) grants states more authority over their school accountability systems than did its predecessor, No Child Left Behind (NCLB). Consequently, states now have an opportunity to design school rating systems that improve upon the NCLB model, especially when it comes to high achievers.

NCLB meant well (as did many state accountability systems that preceded it), but it had a pernicious flaw: it strongly incentivized schools to focus exclusively on low-performing students' "proficiency" and high school graduation rates, ignoring the educational needs of high achievers, who were likely to pass state reading and math tests and earn a diploma regardless of what happened in the classroom. This may be why the United States has seen significant achievement growth and much higher graduation rates for its lowest-performing students over the last twenty years but smaller gains for its top students.

Starting in 2011, former secretary of education Arne Duncan offered waivers to states that wanted the flexibility to redesign their accountability systems. In particular, states were allowed to incorporate the use of real student growth measures into their school determinations. This was a much fairer way of evaluating schools' impact on student achievement than looking only at proficiency rates, which are strongly correlated with student demographics, family circumstance, and prior achievement. And, just as significantly, well-designed growth measures can eliminate the temptation for schools to ignore their high achievers.

In 2015, Congress replaced NCLB and its waivers with the ESSA, which maintains NCLB's requirement that states assess students annually in grades 3–8 and once in high school. Under ESSA, states must now use four types of indicators to rate high schools: academic achievement (which can include student growth); graduation rates; growth toward English proficiency for English language learners; and at least one other valid, reliable indicator of school quality or student success. Furthermore, each of the academic indicators (1–3) must carry "substantial" weight and, in the aggregate, must count "much more" than the fourth.

schools to focus on high achievers, we believe that strengthens the case for changing it materially.

To help states make the most of the ESSA opportunity, we have reviewed how well their present, intended, or most recently employed accountability systems serve high achievers. If a state's system doesn't do a satisfactory job of incentivizing

States may think we're being premature in evaluating their systems during this time of massive change. Please understand that our primary objective is to identify the design features of an accountability system that works for all students—which we hope will become the prevailing model now that ESEA is reauthorized and states' testing regimes are becoming stable once again.

Here we examine South Carolina's system for rating high school performance during the 2014–15 school year—the most recent year for which information is available. We do not examine the quality of the state's standards, tests, or sanctions for low performance.

Part I of this report, released in August 2016, examined South Carolina's rating systems for elementary and middle schools.

#### How States Can Prioritize High Achievers in Their High School Accountability Systems

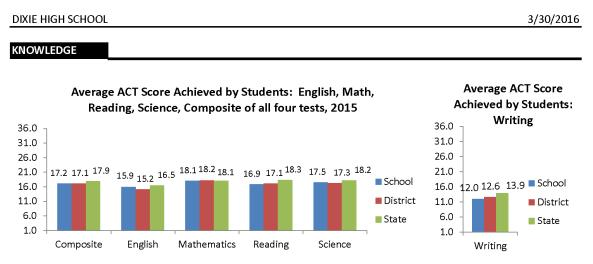
In our view, states can and should take four steps to ensure that the needs of high achievers are prioritized under ESSA.

- 1. For the first academic indicator required by ESSA (academic achievement), give high schools incentives for getting more students to an advanced level. Under ESSA, states will continue to track the percentage of students who attain proficiency on state tests. They should also give high schools incentives for getting students to an advanced level (such as level four on Smarter Balanced or level five on PARCC). For example, they might create an achievement index that gives schools partial credit for getting students to a basic level, full credit for getting students to a proficient level, and additional credit for getting students to an advanced level. (It's not entirely clear from the Department of Education's proposed regulations whether this will be allowed, though we don't see anything in the law prohibiting it.)
- 2. Use the flexibility provided by ESSA to rate high schools using a true growth model—that is, one that includes the progress of individual students at all achievement levels and not just those who are low-performing or below the "proficient" line. Regrettably, some states still don't consider individual student growth, don't use it at the high school level, or use a growth-to-proficiency system that continues to encourage schools to ignore the needs of students above (or far above) the proficient level. Using true growth models—such as those that estimate a school's value added or median growth percentile—is preferable.
- 3. When determining summative high school ratings, make growth—across the achievement spectrum count at least as much as achievement. The Department of Education's proposed regulations under ESSA require states to combine multiple factors into summative school ratings, probably through an index. Each of the first three indicators (achievement, graduation rate, and progress toward English proficiency) must carry "substantial" weight. In our view, states should (and, under ESSA, are free to) make growth count at least as much as achievement does. Otherwise, schools will continue to face an incentive to ignore their high performers. (States that don't yet roll their indicators up to a summative rating for the school receive a "not applicable" designation here.)

#### **DOES SOUTH CAROLINA'S HIGH SCHOOL ACCOUNTABILITY SYSTEM PRIORITIZE HIGH ACHIEVERS?**

INDICATOR		RATINGS	NOTES
1.	Does the state rate high schools' academic achievement using a model that gives additional credit for students achieving at an advanced level?		South Carolina does not rate high schools' academic achievement. <sup>2</sup>
2.	Does the state rate high schools' growth using a model that includes the progress of all individual students, not just those below the "proficient" line?		South Carolina has yet to develop a growth model for high schools. <sup>3</sup>
3.	When calculating summative high school ratings, does the state assign at least as much weight to "growth for all students" as it does to achievement?	NA	South Carolina does not calculate summative school ratings at this time. (See Exhibit A.)
4.	Does the state rate high schools' success in helping students earn college credit before graduating via AP, IB, and/or dual-enrollment programs?		South Carolina does a good job of reporting these data but does not rate high schools' success in this area. <sup>4</sup> (See Exhibit B.)

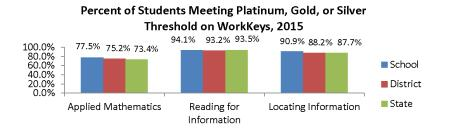
### **EXHIBIT** $A^5$



**The ACT**, a college readiness assessment, was given to every South Carolina 11th grader in 2015 with the exception of those eligible for alternate assessments. The ACT scores range from 0 to 36. The district and state averages are included for comparison. State averages for ACT data are based on regular public schools and do not include private schools in the state.

Percent of Students Meeting ACT College-Ready Benchmarks, 2015							
English Benchmark Math Benchmark Reading Benchmark Science Benchmark							
Score: 18	Score: 22	Score: 22	Score: 23	All 4 Subjects			
37.5	22.7	14.8	11.4	4.5			

ACT benchmarks are scores on the ACT subject-area tests that represent the level of achievement required for students to have a 50% chance of obtaining a B or higher or about a 75% chance of obtaining a C or higher in corresponding credit-bearing first-year college courses.



ACT WorkKeys is a job skills assessment system measuring "real world" skills that employers believe are critical in the workplace. The assessment is given to every South Carolina 11th grader with the exception of those eligible for alternative assessments. The assessment consists of three subtests: Applied Mathematics, Reading for Information, and Locating Information. Students can earn certificates at the Platinum, Gold, Silver, and Bronze level on WorkKeys assessments.

The ACT is a registered trademark of ACT, Inc.



236

## **EXHIBIT B**<sup>6</sup>

#### DIXIE HIGH SCHOOL

3/30/2016

#### OPPORTUNITIES

#### For students to meet the profile of the SC Graduate

	Our School	Change from Last Year	High Schools with students like ours
Students (n = 430)			
Percent of students participating in Medicaid, SNAP, or TANF; homeless, foster, or migrant students (poverty index)	65.6	Down from 73.7%	N/A
Attendance Rate	95.8	Down from 97.6%	94.0
With disabilities	10.7	Up from 9.1%	11.5
Out of school suspensions or expulsions for violent and/or criminal offenses	0.0	Down from 1.4%	0.9
Percentage of students served by gifted and talented programs	3.3	Down from 9.1%	19.5
Enrolled in AP/IB programs	0.0	Down from 4.4%	17.4
Successful in AP/IB programs	N/A	N/A	51.3
Career/tech students in co-curricular organizations	100.0	Up from 38.1%	1.7
Enrollment in career/technology courses	129	Down from 247	920
Students participating in work-based experiences	12.4	Up from 12.1%	15.1
Number of seniors who have completed FAFSA forms	53	N/A	241
Percentage of seniors completing college applications	97.3	N/A	67.4
Number of students in dual enrollment courses	24	N/A	63
Success rate of students in dual enrollment courses	100.0	N/A	95.2
Annual dropout rate	2.1	Down from 2.8%	2.6
Dropout recovery rate	14.3	N/A	6.5
Percentage of students retained	3.0	Up from 1.5%	2.7
Teachers (n = 26)			
Percentage of teachers with advanced degrees	50.0	Down from 55.2%	67.5
Percentage of teachers on continuing contract	84.6	Down from 86.2%	83.6
Teachers returning from previous year	83.0	Down from 84.8%	88.0
Teacher attendance rate	99.7	Down from 99.8%	95.3
Average teacher salary*	\$45,885	Up 0.7%	\$50,039
Professional development days / teacher	14.7 days	Up from 10.5 days	11.2 days
Percentage of classes not taught by highly qualified teachers	4.6	Down from 7.8%	1.7
Percentage of teacher vacancies for more than 9 weeks	3.7	N/A	0.6

#### **Evaluations by Teachers, Students, and Parents**

Evaluations by Teachers, Students and Parents						
	Teachers	Students*	Parents*			
Number of surveys returned	29	66	53			
Percent satisfied with learning environment	93.1	81.9	94.3			
Percent satisfied with social and physical environment	89.7	69.2	80.8			
Percent satisfied with school-home relations	86.2	83.1	58.5			

 $^{\ast}$  Only students in grade 11 and their parents were included.

Abbreviations for Missing Data

N/A-Not Applicable	N/AV-Not Available
--------------------	--------------------

N/C-Not Collected N/R-Not Reported

I/S-Insufficient Sample

### **ENDNOTES**

- Michael J. Petrilli, et al., *High Stakes for High Achievers: State Accountability in the Age of ESSA*, pages 241–246, (District of Columbia: Thomas B. Fordham Institute, 2016), https://edexcellence.net/publications/high-stakes-forhigh-achievers.
- "2013-2014 Accountability Manual," South Carolina Education Oversight Committee, page 36, accessed July 28, 2016, http://www.eoc.sc.gov/Reports%20%20Publications/Current%20Reports%202008-14/ Accountability/2013-14%20Accountability%20Manual/2013-14%20Accountability%20Manual.pdf.
- 3. lbid., 38.
- 4. Ibid., 36.
- 5. "2015 Dixie High School Annual Report Card," South Carolina Department of Education, page 2, accessed October 17, 2016, http://ed.sc.gov/assets/reportCards/2015/high/c/h0160003.pdf.
- 6. Ibid, 4.

## **SOUTH DAKOTA**



Regrettably, South Dakota's accountability system gives high schools a strong incentive to ignore their high-achieving students.

## THE PURPOSE OF THIS ANALYSIS

The Every Student Succeeds Act (ESSA) grants states more authority over their school accountability systems than did its predecessor, No Child Left Behind (NCLB). Consequently, states now have an opportunity to design school rating systems that improve upon the NCLB model, especially when it comes to high achievers.

NCLB meant well (as did many state accountability systems that preceded it), but it had a pernicious flaw: it strongly incentivized schools to focus exclusively on low-performing students' "proficiency" and high school graduation rates, ignoring the educational needs of high achievers, who were likely to pass state reading and math tests and earn a diploma regardless of what happened in the classroom. This may be why the United States has seen significant achievement growth and much higher graduation rates for its lowest-performing students over the last twenty years but smaller gains for its top students.

Starting in 2011, former secretary of education Arne Duncan offered waivers to states that wanted the flexibility to redesign their accountability systems. In particular, states were allowed to incorporate the use of real student growth measures into their school determinations. This was a much fairer way of evaluating schools' impact on student achievement than looking only at proficiency rates, which are strongly correlated with student demographics, family circumstance, and prior achievement. And, just as significantly, well-designed growth measures can eliminate the temptation for schools to ignore their high achievers.

In 2015, Congress replaced NCLB and its waivers with the ESSA, which maintains NCLB's requirement that states assess students annually in grades 3–8 and once in high school. Under ESSA, states must now use four types of indicators to rate high schools: academic achievement (which can include student growth); graduation rates; growth toward English proficiency for English language learners; and at least one other valid, reliable indicator of school quality or student success. Furthermore, each of the academic indicators (1–3) must carry "substantial" weight and, in the aggregate, must count "much more" than the fourth.

To help states make the most of the ESSA opportunity, we have reviewed how well their present, intended, or most recently employed accountability systems serve high achievers. If a state's system doesn't do a satisfactory job of incentivizing schools to focus on high achievers, we believe that strengthens the case for changing it materially.

States may think we're being premature in evaluating their systems during this time of massive change. Please understand that our primary objective is to identify the design features of an accountability system that works for all students—which we hope will become the prevailing model now that ESEA is reauthorized and states' testing regimes are becoming stable once again.

Here we examine South Dakota's system for rating high school performance during the 2015–16 school year—the most recent year for which information is available. We do not examine the quality of the state's standards, tests, or sanctions for low performance.

Part I of this report, released in August 2016, examined South Dakota's rating systems for elementary and middle schools.

#### How States Can Prioritize High Achievers in Their High School Accountability Systems

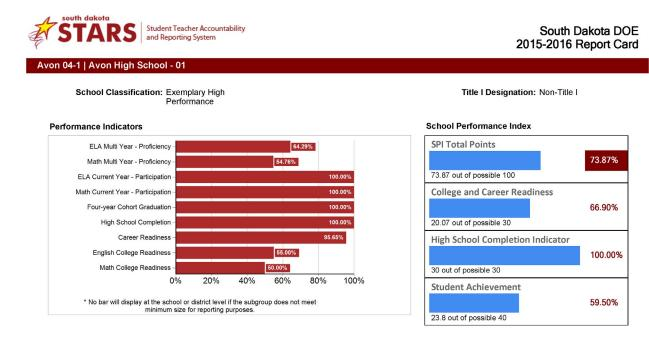
In our view, states can and should take four steps to ensure that the needs of high achievers are prioritized under ESSA.

- 1. For the first academic indicator required by ESSA (academic achievement), give high schools incentives for getting more students to an advanced level. Under ESSA, states will continue to track the percentage of students who attain proficiency on state tests. They should also give high schools incentives for getting students to an advanced level (such as level four on Smarter Balanced or level five on PARCC). For example, they might create an achievement index that gives schools partial credit for getting students to a basic level, full credit for getting students to a proficient level, and additional credit for getting students to an advanced level. (It's not entirely clear from the Department of Education's proposed regulations whether this will be allowed, though we don't see anything in the law prohibiting it.)
- 2. Use the flexibility provided by ESSA to rate high schools using a true growth model—that is, one that includes the progress of individual students at all achievement levels and not just those who are low-performing or below the "proficient" line. Regrettably, some states still don't consider individual student growth, don't use it at the high school level, or use a growth-to-proficiency system that continues to encourage schools to ignore the needs of students above (or far above) the proficient level. Using true growth models—such as those that estimate a school's value added or median growth percentile—is preferable.
- 3. When determining summative high school ratings, make growth—across the achievement spectrum count at least as much as achievement. The Department of Education's proposed regulations under ESSA require states to combine multiple factors into summative school ratings, probably through an index. Each of the first three indicators (achievement, graduation rate, and progress toward English proficiency) must carry "substantial" weight. In our view, states should (and, under ESSA, are free to) make growth count at least as much as achievement does. Otherwise, schools will continue to face an incentive to ignore their high performers. (States that don't yet roll their indicators up to a summative rating for the school receive a "not applicable" designation here.)

## **DOES SOUTH DAKOTA'S HIGH SCHOOL ACCOUNTABILITY SYSTEM PRIORITIZE HIGH ACHIEVERS?**

IND	ICATOR	RATINGS	NOTES
1.	Does the state rate high schools' academic achievement using a model that gives additional credit for students achieving at an advanced level?	$\sum_{i=1}^{n}$	South Dakota does not give additional credit for students achieving at an advanced level. <sup>2</sup> (See Exhibit A.)
2.	Does the state rate high schools' growth using a model that includes the progress of all individual students, not just those below the "proficient" line?		South Dakota does not estimate growth at the high school level. <sup>3</sup>
3.	When calculating summative high school ratings, does the state assign at least as much weight to "growth for all students" as it does to achievement?		Growth plays no role in determining summative high school ratings. <sup>4</sup> (See Exhibit B.)
4.	Does the state rate high schools' success in helping students earn college credit before graduating via AP, IB, and/or dual-enrollment programs?		South Dakota does not rate high schools' success in helping students earn college credit before graduating. <sup>5</sup>

## EXHIBIT A<sup>6</sup>



Report Generated: 9/27/2016

1 of 27

## **EXHIBIT \mathbf{B}^7**

Indicator	Maximum Points Available					
	2014-15			2015-16		
Student Achievement	Math 25		Math		20	
	ELA	25	ELA		20	
	Total	50	Total		40	
High School Completion	Completion	12.5	Completion		15	
	Graduation 12.5		Graduation		15	
	Total	25	Total		30	
College and Career Ready	College	25	College 2	20	College	30
	Career N/A		Career 1	.0	Career	0
	Total	25	Total 3	0	Total	30
Total	100		100		100	

## 244

## **ENDNOTES**

- Michael J. Petrilli, et al., *High Stakes for High Achievers: State Accountability in the Age of ESSA*, pages 247–251, (District of Columbia: Thomas B. Fordham Institute, 2016), https://edexcellence.net/publications/high-stakes-forhigh-achievers.
- 2. "Public School Accountability System," South Dakota Department of Education, pages 3–5, accessed July 5, 2016, http://doe.sd.gov/secretary/documents/AccModSum.pdf.
- 3. lbid., 5–6.
- 4. Ibid., 2.
- 5. lbid., 6–9.
- 6. "South Dakota Student Teaher Accountability and Reporting System," South Dakota Department of Education, page 1, accessed October 10, 2016, http://doe.sd.gov/NCLB/reports/2016/reportcard/2016school04001-01.pdf.
- 7. "Public School Accountability System," page 2.

## TENNESSEE



Tennessee includes high-achieving students in its growth model but does little else to encourage high schools to pay attention to them.

## THE PURPOSE OF THIS ANALYSIS

The Every Student Succeeds Act (ESSA) grants states more authority over their school accountability systems than did its predecessor, No Child Left Behind (NCLB). Consequently, states now have an opportunity to design school rating systems that improve upon the NCLB model, especially when it comes to high achievers.

NCLB meant well (as did many state accountability systems that preceded it), but it had a pernicious flaw: it strongly incentivized schools to focus exclusively on low-performing students' "proficiency" and high school graduation rates, ignoring the educational needs of high achievers, who were likely to pass state reading and math tests and earn a diploma regardless of what happened in the classroom. This may be why the United States has seen significant achievement growth and much higher graduation rates for its lowest-performing students over the last twenty years but smaller gains for its top students.

Starting in 2011, former secretary of education Arne Duncan offered waivers to states that wanted the flexibility to redesign their accountability systems. In particular, states were allowed to incorporate the use of real student growth measures into their school determinations. This was a much fairer way of evaluating schools' impact on student achievement than looking only at proficiency rates, which are strongly correlated with student demographics, family circumstance, and prior achievement. And, just as significantly, well-designed growth measures can eliminate the temptation for schools to ignore their high achievers.

In 2015, Congress replaced NCLB and its waivers with the ESSA, which maintains NCLB's requirement that states assess students annually in grades 3–8 and once in high school. Under ESSA, states must now use four types of indicators to rate high schools: academic achievement (which can include student growth); graduation rates; growth toward English proficiency for English language learners; and at least one other valid, reliable indicator of school quality or student success. Furthermore, each of the academic indicators (1–3) must carry "substantial" weight and, in the aggregate, must count "much more" than the fourth.

To help states make the most of the ESSA opportunity, we have reviewed how well their present, intended, or most recently employed accountability systems serve high achievers. If a state's system doesn't do a satisfactory job of incentivizing schools to focus on high achievers, we believe that strengthens the case for changing it materially.

States may think we're being premature in evaluating their systems during this time of massive change. Please understand that our primary objective is to identify the design features of an accountability system that works for all students—which we hope will become the prevailing model now that ESEA is reauthorized and states' testing regimes are becoming stable once again.

Here we examine Tennessee's system for rating high school performance during the 2014–15 school year—the most recent year for which information is available. We do not examine the quality of the state's standards, tests, or sanctions for low performance.

Part I of this report, released in August 2016, examined Tennessee's rating systems for elementary and middle schools.

#### How States Can Prioritize High Achievers in Their High School Accountability Systems

In our view, states can and should take four steps to ensure that the needs of high achievers are prioritized under ESSA.

- 1. For the first academic indicator required by ESSA (academic achievement), give high schools incentives for getting more students to an advanced level. Under ESSA, states will continue to track the percentage of students who attain proficiency on state tests. They should also give high schools incentives for getting students to an advanced level (such as level four on Smarter Balanced or level five on PARCC). For example, they might create an achievement index that gives schools partial credit for getting students to a basic level, full credit for getting students to a proficient level, and additional credit for getting students to an advanced level. (It's not entirely clear from the Department of Education's proposed regulations whether this will be allowed, though we don't see anything in the law prohibiting it.)
- 2. Use the flexibility provided by ESSA to rate high schools using a true growth model—that is, one that includes the progress of individual students at all achievement levels and not just those who are low-performing or below the "proficient" line. Regrettably, some states still don't consider individual student growth, don't use it at the high school level, or use a growth-to-proficiency system that continues to encourage schools to ignore the needs of students above (or far above) the proficient level. Using true growth models—such as those that estimate a school's value added or median growth percentile—is preferable.
- 3. When determining summative high school ratings, make growth—across the achievement spectrum count at least as much as achievement. The Department of Education's proposed regulations under ESSA require states to combine multiple factors into summative school ratings, probably through an index. Each of the first three indicators (achievement, graduation rate, and progress toward English proficiency) must carry "substantial" weight. In our view, states should (and, under ESSA, are free to) make growth count at least as much as achievement does. Otherwise, schools will continue to face an incentive to ignore their high performers. (States that don't yet roll their indicators up to a summative rating for the school receive a "not applicable" designation here.)

### **DOES TENNESSEE'S HIGH SCHOOL ACCOUNTABILITY SYSTEM PRIORITIZE HIGH ACHIEVERS?**

IND	ICATOR	RATINGS	NOTES
1.	Does the state rate high schools' academic achievement using a model that gives additional credit for students achieving at an advanced level?		Tennessee does not give additional credit for students achieving at an advanced level. <sup>2</sup>
2.	Does the state rate high schools' growth using a model that includes the progress of all individual students, not just those below the "proficient" line?	$\star$	Tennessee uses a multivariate value-added model. <sup>3</sup> A multivariate value-added model estimates a school's contribution to students' academic growth by comparing their actual growth to their expected growth based on prior achievement and other factors.
3.	When calculating summative high school ratings, does the state assign at least as much weight to "growth for all students" as it does to achievement?	NA	Tennessee does not calculate summative school ratings at this time, though state law requires that it adopt a system of letter grades by 2017–2018.
4.	Does the state rate high schools' success in helping students earn college credit before graduating via AP, IB, and/or dual-enrollment programs?		Tennessee does not rate high schools' success in helping students earn college credit before graduating. (See Exhibit A.)

## **EXHIBIT** $A^4$

## Profile

📕 % Below Basic 📕 % Basic

Achieveme Alcoa High

School Year 2014-2015

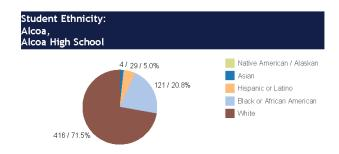
District Name Alcoa

School Name Alcoa High School

Alcoa, Alcoa High School		
	Education Commissioner	Dr. Candice McQuee
	District Name	Alco
	District Director	Dr. Brian Be
	District Grades Served	PK-12
	District Address 1	524 Faraday S
	District Address 2	Alcoa City Education Buil
	District City, ST ZIP	Alcoa, TN 37701-209
	School Name	Alcoa High Schoo
	School Grades Served	9-1
	School Address 1	1205 Lodge S
	School City, ST ZIP	Alcoa, TN 3770
	Safe School	0-5-0-6-

Students & Teachers: Alcoa, Alcoa High School				
Students	582			
Economically Disadvantaged Student Percent	36.3%			
Students with Disabilities	65			
Students with Disabilities Percent	11.2%			
Per-Pupil Expenditure	\$10,320.00			

🖉 % Proficient 🛛 🗧 % Advanced



Values reflect October 1 enrollment data



The Tennessee Value-Added Assessment System (TVAAS) is a statistical analysis used to measure the impact of districts, schools and teachers on the academic progress rates of groups of students from year-to-year. The TVAAS composites listed here are schools that assess growth at the school or district level based on student performance on statewide assess-ments across all available subjects and grades. For district that opted to test students in grades K2 in years in which they are available, those scores are included in the composite. The file available at the below link indicates which districts had early grades data included in their composites each year. <u>http://www.k-12.state.tn.us/update/other/Early-grades-TVAAS-districts.xtex</u>

TVAAS Composites are reported on a 1-5 scale and are one-year scores. Levels 4 and 5 indicate that a district or school is exceeding the expected growth, Level 3 indicates that they are making about the expected growth, and Levels 1 and 2 in dicate that they are making less than the expected growth. The Overal TVAAS Composite includes all available data from the K-2 (SAT-10) assessment and from all applicable TCAP and EOC tests. The TVAAS Literacy Composite includes all includes all the eracy-focused tests included in the Overal TVAAS Composite. The TVAAS Literacy Composite includes all numeracy-focused tests included in the Overal TVAAS Composite. The TVAAS Literacy and Numeracy Composite includes all tests included in the Literacy Composite and the Numeracy composite. More detailed TVAAS data can be viewed on the Public TVAAS Stet (<u>https://tvaas.sas.com/we/come.htm</u>).

ent: Alcoa, School				Average ACT Cor Alcoa High Schoo
Algebra I	7.7% 13.3%	35.2%	43.8%	Composite
Algebra II	18.4%	49.6%	27.2%	
Biology I	Biology I 9.0%		35.5%	
English I 9.4%		64.8%	20.8%	ACT is a national college and Science. Students re
English II	English II 19.7%		i 11.7%	posite score. All Tenness
English III	9.1% 23.79	<mark>%</mark> 31.3%	35.9%	
Chemistry	11.0% 23.0	% 37.0%	29.0%	

0.0 20.0 40.0 60.0 80.0 100.0 The Tennessee Comprehensive Assessment Program, or TCAP, is a set of statewide assessments

The reinfective completenesses to water a subset of statewide assessments in the reinfective and the subset of statewide assessment and a subset of statewide assessment and the subset of statewide assessment and the subset of the subset of

Average ACT Composite: Alcoa, Alcoa High School									
Composite							22.0		
	0.0	4.0	8.0	12.0	16.0	20.0	24.0	28.0	32.0 36.0

e admissions exam that includes subject level tests in English, Math, Reading eceive scores that range from 1 to 36 on each subject and an overall Com-see students are required to take the ACT in 11th grade.

Graduation Rate: Alcoa Alcoa High School	
Alcoa High School	99.2%

The Graduation Rate measures the percentage of students who graduated from high school within four years and a summer out of those students that entered the ninth grade four years earlier

## **ENDNOTES**

- Michael J. Petrilli, et al., *High Stakes for High Achievers: State Accountability in the Age of ESSA*, pages 252–256, (District of Columbia: Thomas B. Fordham Institute, 2016), https://edexcellence.net/publications/high-stakes-forhigh-achievers.
- 2. "State Report Card," Tennessee Department of Education, accessed July 21, 2016 http://www.tn.gov/education/ topic/report-card.
- 3. "Tennessee Value-Added Assessment System (TVAAS)," Tennessee Department of Education, accessed July 21, 2016, https://tvaas.sas.com/welcome.html?as=e&aj=e.
- 4. "Accountability Report 2014-2015 Alcoa High School Report Card," Tennessee Department of Education, accessed July 21, 2016, http://www.tn.gov/education/topic/report-card.

## TEXAS



Texas's high school accountability system is one of the best in the country for high-achieving students. Other states should take heed.

## THE PURPOSE OF THIS ANALYSIS

The Every Student Succeeds Act (ESSA) grants states more authority over their school accountability systems than did its predecessor, No Child Left Behind (NCLB). Consequently, states now have an opportunity to design school rating systems that improve upon the NCLB model, especially when it comes to high achievers.

NCLB meant well (as did many state accountability systems that preceded it), but it had a pernicious flaw: it strongly incentivized schools to focus exclusively on low-performing students' "proficiency" and high school graduation rates, ignoring the educational needs of high achievers, who were likely to pass state reading and math tests and earn a diploma regardless of what happened in the classroom. This may be why the United States has seen significant achievement growth and much higher graduation rates for its lowest-performing students over the last twenty years but smaller gains for its top students.

Starting in 2011, former secretary of education Arne Duncan offered waivers to states that wanted the flexibility to redesign their accountability systems. In particular, states were allowed to incorporate the use of real student growth measures into their school determinations. This was a much fairer way of evaluating schools' impact on student achievement than looking only at proficiency rates, which are strongly correlated with student demographics, family circumstance, and prior achievement. And, just as significantly, well-designed growth measures can eliminate the temptation for schools to ignore their high achievers.

In 2015, Congress replaced NCLB and its waivers with the ESSA, which maintains NCLB's requirement that states assess students annually in grades 3–8 and once in high school. Under ESSA, states must now use four types of indicators to rate high schools: academic achievement (which can include student growth); graduation rates; growth toward English proficiency for English language learners; and at least one other valid, reliable indicator of school quality or student success. Furthermore, each of the academic indicators (1–3) must carry "substantial" weight and, in the aggregate, must count "much more" than the fourth.

To help states make the most of the ESSA opportunity, we have reviewed how well their present, intended, or most recently employed accountability systems serve high achievers. If a state's system doesn't do a satisfactory job of incentivizing schools to focus on high achievers, we believe that strengthens the case for changing it materially.

States may think we're being premature in evaluating their systems during this time of massive change. Please understand that our primary objective is to identify the design features of an accountability system that works for all students—which we hope will become the prevailing model now that ESEA is reauthorized and states' testing regimes are becoming stable once again.

Here we examine Texas's system for rating high school performance during the 2014–15 school year—the most recent year for which information is available. We do not examine the quality of the state's standards, tests, or sanctions for low performance.

Part I of this report, released in August 2016, examined Texas's rating systems for elementary and middle schools.<sup>1</sup>

#### How States Can Prioritize High Achievers in Their High School Accountability Systems

In our view, states can and should take four steps to ensure that the needs of high achievers are prioritized under ESSA.

- 1. For the first academic indicator required by ESSA (academic achievement), give high schools incentives for getting more students to an advanced level. Under ESSA, states will continue to track the percentage of students who attain proficiency on state tests. They should also give high schools incentives for getting students to an advanced level (such as level four on Smarter Balanced or level five on PARCC). For example, they might create an achievement index that gives schools partial credit for getting students to a basic level, full credit for getting students to a proficient level, and additional credit for getting students to an advanced level. (It's not entirely clear from the Department of Education's proposed regulations whether this will be allowed, though we don't see anything in the law prohibiting it.)
- 2. Use the flexibility provided by ESSA to rate high schools using a true growth model—that is, one that includes the progress of individual students at all achievement levels and not just those who are low-performing or below the "proficient" line. Regrettably, some states still don't consider individual student growth, don't use it at the high school level, or use a growth-to-proficiency system that continues to encourage schools to ignore the needs of students above (or far above) the proficient level. Using true growth models—such as those that estimate a school's value added or median growth percentile—is preferable.
- 3. When determining summative high school ratings, make growth—across the achievement spectrum count at least as much as achievement. The Department of Education's proposed regulations under ESSA require states to combine multiple factors into summative school ratings, probably through an index. Each of the first three indicators (achievement, graduation rate, and progress toward English proficiency) must carry "substantial" weight. In our view, states should (and, under ESSA, are free to) make growth count at least as much as achievement does. Otherwise, schools will continue to face an incentive to ignore their high performers. (States that don't yet roll their indicators up to a summative rating for the school receive a "not applicable" designation here.)

251

### **DOES TEXAS'S HIGH SCHOOL ACCOUNTABILITY SYSTEM PRIORITIZE HIGH ACHIEVERS?**

IND	ICATOR	RATINGS	NOTES
1.	Does the state rate high schools' academic achievement using a model that gives additional credit for students achieving at an advanced level?	$\leftarrow$	Texas gives additional credit for students from "economically disadvantaged groups" and "lowest performing racial/ethnic groups" who achieve at an advanced level. <sup>2</sup>
2.	Does the state rate high schools' growth using a model that includes the progress of all individual students, not just those below the "proficient" line?	$\star$	Texas uses a gain score model. <sup>3</sup> A gain score model measures the absolute improvement in students' achievement (in points) using a common scale.
3.	When calculating summative high school ratings, does the state assign at least as much weight to "growth for all students" as it does to achievement?	$\star$	At the high school level, "growth for all students" and achievement each count for 25 percent of a school's summative rating. <sup>4</sup> (See Exhibit A.)
4.	Does the state rate high schools' success in helping students earn college credit before graduating via AP, IB, and/or dual-enrollment programs?	$\bigstar$	High schools earn points for AP/IB participation and performance. <sup>5</sup>

# **EXHIBIT** $A^6$

## **TEXAS EDUCATION AGENCY** 2016 Accountability Summary AUSTIN H S (101912001) - HOUSTON ISD

**Accountability Rating Distinction Designation** Met Standard Did Not Meet Standards on Met Standards on - NONE - Student Achievement - Student Progress - Closing Performance Gaps - Postsecondary Readiness In 2016, to receive a Met Standard or Met Alternative Standard rating, districts and campuses must meet targets on three indexes: Index 1 or Index 2 and Index 3 and Index 4. Performance Index Report 100 75 50 25 62 24 39 77 Index 1 Index 2 Index 4 Index 3 Student Achievement (Target Score=60) Closing Performance Gaps (Target Score=30) Postsecondary Readiness (Target Score=60) Student Progress (Target Score=17)

#### Performance Index Summary

Points Earned	Maximum Points	Index Score
2,055	3,305	62
235	1,000	24
314	800	39
9.0		
21.6		
22.6		
23.3		77
	Earned 2,055 235 314 9.0 21.6 22.6	Earned         Points           2,055         3,305           235         1,000           314         800           9.0         21.6           22.6         22.6

*
Academic Achievement in ELA/Reading
NO DISTINCTION EARNED
Academic Achievement in Mathematics
NO DISTINCTION EARNED
Academic Achievement in Science
DISTINCTION EARNED
Academic Achievement in Social Studies
NO DISTINCTION EARNED
Top 25 Percent Student Progress
NO DISTINCTION EARNED
Top 25 Percent Closing Performance Gaps
NO DISTINCTION EARNED
Postsecondary Readiness
NO DISTINCTION EARNED

### **Campus Demographics**

Campus Type	High School
Campus Size	1,885 Students
Grade Span	09 - 12
Percent Economically Disadvantaged	88.6
Percent English Language Learners	18.6
Mobility Rate	20.0

### System Safeguards

Number and Percentage of Indicators Met

Total	29 out of 40 = 73%
Graduation Rates	3 out of 5 = 60%
Participation Rates	12 out of 12 = 100%
Performance Rates	14 out of 23 = 61%

For further information about this report, please see the Performance Reporting Division website at https://rptsvr1.tea.texas.gov/perfreport/account/2016/index.html

TEA Division of Performance Reporting

Page 1

September 2016

### 254

- Michael J. Petrilli, et al., *High Stakes for High Achievers: State Accountability in the Age of ESSA*, pages 257–263, (District of Columbia: Thomas B. Fordham Institute, 2016), https://edexcellence.net/publications/high-stakes-forhigh-achievers.
- 2. "2016 Accountability Manual for Texas Public School Districts and Campuses," Texas Education Agency, page 26, accessed July 29, 2016, http://tea.texas.gov/2016accountabilitymanual.aspx.
- 3. lbid., 24–25.
- 4. Ibid., 27.
- 5. lbid., 158.
- 6. "2014-2015 Texas School Report Card Austin HS," Texas Education Agency, page 1, accessed July 29, 2016, https://rptsvr1.tea.texas.gov/perfreport/account/2015/static/summary/campus/c101912001.pdf

# UTAH



Utah includes high-achieving students in its growth model but does little else to encourage high schools to pay attention to them.

# THE PURPOSE OF THIS ANALYSIS

The Every Student Succeeds Act (ESSA) grants states more authority over their school accountability systems than did its predecessor, No Child Left Behind (NCLB). Consequently, states now have an opportunity to design school rating systems that improve upon the NCLB model, especially when it comes to high achievers.

NCLB meant well (as did many state accountability systems that preceded it), but it had a pernicious flaw: it strongly incentivized schools to focus exclusively on low-performing students' "proficiency" and high school graduation rates, ignoring the educational needs of high achievers, who were likely to pass state reading and math tests and earn a diploma regardless of what happened in the classroom. This may be why the United States has seen significant achievement growth and much higher graduation rates for its lowest-performing students over the last twenty years but smaller gains for its top students.

Starting in 2011, former secretary of education Arne Duncan offered waivers to states that wanted the flexibility to redesign their accountability systems. In particular, states were allowed to incorporate the use of real student growth measures into their school determinations. This was a much fairer way of evaluating schools' impact on student achievement than looking only at proficiency rates, which are strongly correlated with student demographics, family circumstance, and prior achievement. And, just as significantly, well-designed growth measures can eliminate the temptation for schools to ignore their high achievers.

In 2015, Congress replaced NCLB and its waivers with the ESSA, which maintains NCLB's requirement that states assess students annually in grades 3–8 and once in high school. Under ESSA, states must now use four types of indicators to rate high schools: academic achievement (which can include student growth); graduation rates; growth toward English proficiency for English language learners; and at least one other valid, reliable indicator of school quality or student success. Furthermore, each of the academic indicators (1–3) must carry "substantial" weight and, in the aggregate, must count "much more" than the fourth.

To help states make the most of the ESSA opportunity, we have reviewed how well their present, intended, or most recently employed accountability systems serve high achievers. If a state's system doesn't do a satisfactory job of incentivizing schools to focus on high achievers, we believe that strengthens the case for changing it materially.

States may think we're being premature in evaluating their systems during this time of massive change. Please understand that our primary objective is to identify the design features of an accountability system that works for all students—which we hope will become the prevailing model now that ESEA is reauthorized and states' testing regimes are becoming stable once again.

Here we examine Utah's system for rating high school performance during the 2015–16 school year—the most recent year for which information is available. We do not examine the quality of the state's standards, tests, or sanctions for low performance.

Part I of this report, released in August 2016, examined Utah's rating systems for elementary and middle schools.<sup>1</sup>

### How States Can Prioritize High Achievers in Their High School Accountability Systems

In our view, states can and should take four steps to ensure that the needs of high achievers are prioritized under ESSA.

- 1. For the first academic indicator required by ESSA (academic achievement), give high schools incentives for getting more students to an advanced level. Under ESSA, states will continue to track the percentage of students who attain proficiency on state tests. They should also give high schools incentives for getting students to an advanced level (such as level four on Smarter Balanced or level five on PARCC). For example, they might create an achievement index that gives schools partial credit for getting students to a basic level, full credit for getting students to a proficient level, and additional credit for getting students to an advanced level. (It's not entirely clear from the Department of Education's proposed regulations whether this will be allowed, though we don't see anything in the law prohibiting it.)
- 2. Use the flexibility provided by ESSA to rate high schools using a true growth model—that is, one that includes the progress of individual students at all achievement levels and not just those who are low-performing or below the "proficient" line. Regrettably, some states still don't consider individual student growth, don't use it at the high school level, or use a growth-to-proficiency system that continues to encourage schools to ignore the needs of students above (or far above) the proficient level. Using true growth models—such as those that estimate a school's value added or median growth percentile—is preferable.
- 3. When determining summative high school ratings, make growth—across the achievement spectrum count at least as much as achievement. The Department of Education's proposed regulations under ESSA require states to combine multiple factors into summative school ratings, probably through an index. Each of the first three indicators (achievement, graduation rate, and progress toward English proficiency) must carry "substantial" weight. In our view, states should (and, under ESSA, are free to) make growth count at least as much as achievement does. Otherwise, schools will continue to face an incentive to ignore their high performers. (States that don't yet roll their indicators up to a summative rating for the school receive a "not applicable" designation here.)

4. Include an indicator that gives high schools an incentive to help able students earn college credit before they graduate. One "indicator of school quality or student success" should be the percentage of students who earn college credit via AP, IB, and/or dual-enrollment programs, which are among the best ways to challenge high performers. It's important that states focus on actual attainment of college credit or the equivalent, not just participation in these programs, lest the incentives encourage the wrong behavior by schools: shoving students into AP, IB, and/or dual enrollment even if they are not prepared to succeed, leading to frustration on their part and potentially harming the experience of their higher-achieving peers. Let us also acknowledge the questionable value of many of today's dual-enrollment programs. Students are often taught not by college professors but by high school teachers, and the "college credit" earned doesn't always transfer to bona fide colleges. States should therefore encourage more high schools to offer AP and IB courses because those come with external exams, which ensure program quality and rigor.

## **DOES UTAH'S HIGH SCHOOL ACCOUNTABILITY SYSTEM PRIORITIZE HIGH ACHIEVERS?**

IND	ICATOR	RATINGS	NOTES
1.	Does the state rate high schools' academic achievement using a model that gives additional credit for students achieving at an advanced level?		Utah does not give additional credit for students achieving at an advanced level. <sup>2</sup>
2.	Does the state rate high schools' growth using a model that includes the progress of all individual students, not just those below the "proficient" line?	$\star$	Utah uses a student growth percentile model. <sup>3</sup> A student growth percentile model compares students to peers with similar achievement in the previous school year by ranking them based on their year-to-year growth.
3.	When calculating summative high school ratings, does the state assign at least as much weight to "growth for all students" as it does to achievement?		At the high school level, achievement (in ELA and math) counts for 22 percent of a school's summative rating, while "growth for all students" counts for just 16.5 percent. (See Exhibits A and B.)
4.	Does the state rate high schools' success in helping students earn college credit before graduating via AP, IB, and/or dual-enrollment programs?		Utah does not rate high schools' success in helping students earn college credit before graduating. (See Exhibit B.)

# **EXHIBIT A^4**



How are the 2015-2016 grade ranges different?

# TIMPANOGOS HIGH (ALPINE DISTRICT School Year: 2016)

High School Grade: B Points: 507/900 56 %

# All Students Participation Rate: 98 % \* Below Proficient Participation Rate: 99 % \*

Proficiency Total: 132/300

Language Arts	42/100
Mathematics	42/100
Science	48/100

#### Growth Total: 180/300

All Students

Language Arts	31/50
Mathematics	31/50
Science	29/50

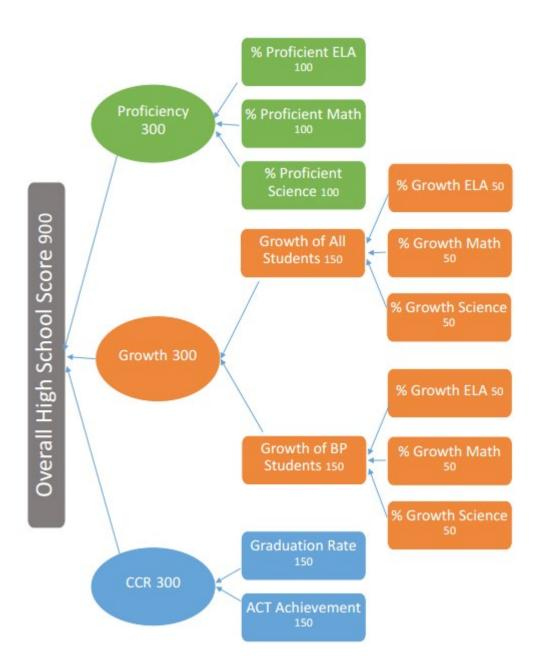
Below Proficient

ACT

Language Arts	32/50
Mathematics	29/50
Science	28/50

College & Career Readiness	Total: 195/300
Graduation	144/150

# **EXHIBIT B**<sup>5</sup>



# 260

- Michael J. Petrilli, et al., *High Stakes for High Achievers: State Accountability in the Age of ESSA*, pages 264–269, (District of Columbia: Thomas B. Fordham Institute, 2016), https://edexcellence.net/publications/high-stakes-forhigh-achievers.
- "2015 Utah Accountability Technical Manual," Utah State Office of Education, page 14, accessed July 13, 2016, http://schools.utah.gov/assessment/Accountability/TechnicalManual.aspx.
- 3. lbid., 14–15 and 31–32.
- "School Grade for Timpanogos High," Utah State Office of Education, accessed October 17, 2016, https://datagateway.schools.utah.gov/Accountability/ SchoolGrades/2016?leaNum=01&schNum=718&schoolGradeType=H.
- 5. "2015 Utah Accountability Technical Manual," page 300.

# VERMONT



Because it is based on proficiency rates, Vermont's accountability system gives high schools a strong incentive to ignore their high-achieving students.

# THE PURPOSE OF THIS ANALYSIS

The Every Student Succeeds Act (ESSA) grants states more authority over their school accountability systems than did its predecessor, No Child Left Behind (NCLB). Consequently, states now have an opportunity to design school rating systems that improve upon the NCLB model, especially when it comes to high achievers.

NCLB meant well (as did many state accountability systems that preceded it), but it had a pernicious flaw: it strongly incentivized schools to focus exclusively on low-performing students' "proficiency" and high school graduation rates, ignoring the educational needs of high achievers, who were likely to pass state reading and math tests and earn a diploma regardless of what happened in the classroom. This may be why the United States has seen significant achievement growth and much higher graduation rates for its lowest-performing students over the last twenty years but smaller gains for its top students.

Starting in 2011, former secretary of education Arne Duncan offered waivers to states that wanted the flexibility to redesign their accountability systems. In particular, states were allowed to incorporate the use of real student growth measures into their school determinations. This was a much fairer way of evaluating schools' impact on student achievement than looking only at proficiency rates, which are strongly correlated with student demographics, family circumstance, and prior achievement. And, just as significantly, well-designed growth measures can eliminate the temptation for schools to ignore their high achievers.

In 2015, Congress replaced NCLB and its waivers with the ESSA, which maintains NCLB's requirement that states assess students annually in grades 3–8 and once in high school. Under ESSA, states must now use four types of indicators to rate high schools: academic achievement (which can include student growth); graduation rates; growth toward English proficiency for English language learners; and at least one other valid, reliable indicator of school quality or student success. Furthermore, each of the academic indicators (1–3) must carry "substantial" weight and, in the aggregate, must count "much more" than the fourth.

To help states make the most of the ESSA opportunity, we have reviewed how well their present, intended, or most recently employed accountability systems serve high achievers. If a state's system doesn't do a satisfactory job of incentivizing schools to focus on high achievers, we believe that strengthens the case for changing it materially.

States may think we're being premature in evaluating their systems during this time of massive change. Please understand that our primary objective is to identify the design features of an accountability system that works for all students—which we hope will become the prevailing model now that ESEA is reauthorized and states' testing regimes are becoming stable once again.

Here we examine Vermont's system for rating high school performance during the 2015–16 school year—the most recent year for which information is available. We do not examine the quality of the state's standards, tests, or sanctions for low performance.

Part I of this report, released in August 2016, examined Vermont's rating systems for elementary and middle schools.

## How States Can Prioritize High Achievers in Their High School Accountability Systems

In our view, states can and should take four steps to ensure that the needs of high achievers are prioritized under ESSA.

- 1. For the first academic indicator required by ESSA (academic achievement), give high schools incentives for getting more students to an advanced level. Under ESSA, states will continue to track the percentage of students who attain proficiency on state tests. They should also give high schools incentives for getting students to an advanced level (such as level four on Smarter Balanced or level five on PARCC). For example, they might create an achievement index that gives schools partial credit for getting students to a basic level, full credit for getting students to a proficient level, and additional credit for getting students to an advanced level. (It's not entirely clear from the Department of Education's proposed regulations whether this will be allowed, though we don't see anything in the law prohibiting it.)
- 2. Use the flexibility provided by ESSA to rate high schools using a true growth model—that is, one that includes the progress of individual students at all achievement levels and not just those who are low-performing or below the "proficient" line. Regrettably, some states still don't consider individual student growth, don't use it at the high school level, or use a growth-to-proficiency system that continues to encourage schools to ignore the needs of students above (or far above) the proficient level. Using true growth models—such as those that estimate a school's value added or median growth percentile—is preferable.
- 3. When determining summative high school ratings, make growth—across the achievement spectrum count at least as much as achievement. The Department of Education's proposed regulations under ESSA require states to combine multiple factors into summative school ratings, probably through an index. Each of the first three indicators (achievement, graduation rate, and progress toward English proficiency) must carry "substantial" weight. In our view, states should (and, under ESSA, are free to) make growth count at least as much as achievement does. Otherwise, schools will continue to face an incentive to ignore their high performers. (States that don't yet roll their indicators up to a summative rating for the school receive a "not applicable" designation here.)

262

4. Include an indicator that gives high schools an incentive to help able students earn college credit before they graduate. One "indicator of school quality or student success" should be the percentage of students who earn college credit via AP, IB, and/or dual-enrollment programs, which are among the best ways to challenge high performers. It's important that states focus on actual attainment of college credit or the equivalent, not just participation in these programs, lest the incentives encourage the wrong behavior by schools: shoving students into AP, IB, and/or dual enrollment even if they are not prepared to succeed, leading to frustration on their part and potentially harming the experience of their higher-achieving peers. Let us also acknowledge the questionable value of many of today's dual-enrollment programs. Students are often taught not by college professors but by high school teachers, and the "college credit" earned doesn't always transfer to bona fide colleges. States should therefore encourage more high schools to offer AP and IB courses because those come with external exams, which ensure program quality and rigor.

## DOES VERMONT'S HIGH SCHOOL ACCOUNTABILITY SYSTEM PRIORITIZE HIGH ACHIEVERS?

IND	ICATOR	RATINGS	NOTES
1.	Does the state rate high schools' academic achievement using a model that gives additional credit for students achieving at an advanced level?		Vermont does not give additional credit for students achieving at an advanced level. <sup>2</sup>
2.	Does the state rate high schools' growth using a model that includes the progress of all individual students, not just those below the "proficient" line?		Vermont has yet to develop a growth model. <sup>3</sup>
3.	When calculating summative high school ratings, does the state assign at least as much weight to "growth for all students" as it does to achievement?		Growth plays no role in determining a school's summative rating. (See Exhibit A.)
4.	Does the state rate high schools' success in helping students earn college credit before graduating via AP, IB, and/or dual-enrollment programs?		Vermont does not rate high schools' success in helping students earn college credit before graduating. <sup>4</sup>

# **EXHIBIT A^5**

#### School Accountability System Based on Student Performance

2015 A dequate Yearly Progress Report

#### Bellows Free Academy High School (Fairfax) (Franklin West S.U.)

#### Did not make AYP. Title I Year 1 Corrective Action.

<u>reading</u> Na

# MATH Remains in Title I Year 1 Corrective Action

<u>ACADEMIC INDICATOR</u> Met the Graduation Rate requirements.

#### PARTICIPATION

Met all Participation requirements.

		AYP D ecisions				P articipation	
Group	Reading Index (1)	Math Index (2)	Academic Indicator (3)	Participation (4)	Total Students (8)	Percent Tested (9)	
All Students	NA	NA	YES	YES	78	99%	
Not Free/Reduced Lunch (For Reporting Only)	NA	NA			59	98%	
Free/Reduced Lunch	NA	NA	N≪40	N<40	19	100%	
Without Disability (For Reporting Only)	NA	NA			67	99%	
With Disability	NA	NA	N ≪40	N<40	11	100%	
American Indian/Alaskan Native	NA	NA	N ≪40	N<40	++	++	
Asian	NA	NA	N ≪40	N<40	++	++	
African American	NA	NA	N ≪40	N<40	++	++	
Hispanic or Latino	NA	NA	N <40	N<40	++	++	
Native Hawaiian/Pacific Islander	NA	NA	N≪40	N<40	++	++	
White	NA	NA	YES	YES	++	++	
Not English Language Learner (For Reporting Only)	NA	NA			78	99%	
English Language Learner	NA	NA	N ≪40	N<40	0		

 $1\text{-}AYP\ decision\ for\ Reading.\ NA\ for\ 2015.\ No\ decision\ is\ made\ for\ subgroups\ with\ less\ than\ 40\ students\ in\ the\ index.$ 

2-AYP decision for Mathematics. NA for 2015. No decision is made for subgroups with less than 40 students in the index. 3-Accountability decision for the Academic Indicator. Academic Indicator must be met for All Students. No decisions are made for subgroups.

4-Accountability decision for Participation. Participation rate must be at least 95% for any group in which there are 40 or more students in the testing cohort.

8-Total number of students in the Participation Rate calculation. This is the total number of students expected to be tested.

9-Percentage of students tested.



- Michael J. Petrilli, et al., *High Stakes for High Achievers: State Accountability in the Age of ESSA*, pages 270–274, (District of Columbia: Thomas B. Fordham Institute, 2016), https://edexcellence.net/publications/high-stakes-forhigh-achievers.
- "Accountability Operations Manual: Vermont Accountability System Based on Student Achievement," Vermont Department of Education, pages 5–6, accessed July 21, 2016, http://education.vermont.gov/documents/EDU-Accountability\_Operations\_Manual\_March\_2011.pdf.
- "State of Vermont Million Dollar Technology Project Report," Vermont Enterprise Project Management Office-Department of Information and Innovation, pages 34 – 37, accessed July 21, 2016, http://www.leg.state.vt.us/jfo/ reports/VT%20Million%20Dollar%20Technology%20Report%202016.pdf.
- 4. "Accountability Operations Manual: Vermont Accountability System Based on Student Achievement," page 5.
- "2015 AYP Report-Bellows Free Academy High School," Vermont Agency of Education, page 1, accessed October 10, 2016, http://education.vermont.gov/documents/data-ayp-schools-2015.

# VIRGINIA



Because it is based on proficiency and graduation rates, Virginia's accountability system for high schools gives them an incentive to ignore their high-achieving students.

# THE PURPOSE OF THIS ANALYSIS

The Every Student Succeeds Act (ESSA) grants states more authority over their school accountability systems than did its predecessor, No Child Left Behind (NCLB). Consequently, states now have an opportunity to design school rating systems that improve upon the NCLB model, especially when it comes to high achievers.

NCLB meant well (as did many state accountability systems that preceded it), but it had a pernicious flaw: it strongly incentivized schools to focus exclusively on low-performing students' "proficiency" and high school graduation rates, ignoring the educational needs of high achievers, who were likely to pass state reading and math tests and earn a diploma regardless of what happened in the classroom. This may be why the United States has seen significant achievement growth and much higher graduation rates for its lowest-performing students over the last twenty years but smaller gains for its top students.

Starting in 2011, former secretary of education Arne Duncan offered waivers to states that wanted the flexibility to redesign their accountability systems. In particular, states were allowed to incorporate the use of real student growth measures into their school determinations. This was a much fairer way of evaluating schools' impact on student achievement than looking only at proficiency rates, which are strongly correlated with student demographics, family circumstance, and prior achievement. And, just as significantly, well-designed growth measures can eliminate the temptation for schools to ignore their high achievers.

In 2015, Congress replaced NCLB and its waivers with the ESSA, which maintains NCLB's requirement that states assess students annually in grades 3–8 and once in high school. Under ESSA, states must now use four types of indicators to rate high schools: academic achievement (which can include student growth); graduation rates; growth toward English proficiency for English language learners; and at least one other valid, reliable indicator of school quality or student success. Furthermore, each of the academic indicators (1–3) must carry "substantial" weight and, in the aggregate, must count "much more" than the fourth.

To help states make the most of the ESSA opportunity, we have reviewed how well their present, intended, or most recently employed accountability systems serve high achievers. If a state's system doesn't do a satisfactory job of incentivizing schools to focus on high achievers, we believe that strengthens the case for changing it materially.

States may think we're being premature in evaluating their systems during this time of massive change. Please understand that our primary objective is to identify the design features of an accountability system that works for all students—which we hope will become the prevailing model now that ESEA is reauthorized and states' testing regimes are becoming stable once again.

Here we examine Virginia's system for rating high school performance during the 2015–16 school year—the most recent year for which information is available. We do not examine the quality of the state's standards, tests, or sanctions for low performance.

Part I of this report, released in August 2016, examined Virginia's rating systems for elementary and middle schools.<sup>1</sup>

## How States Can Prioritize High Achievers in Their High School Accountability Systems

In our view, states can and should take four steps to ensure that the needs of high achievers are prioritized under ESSA.

- 1. For the first academic indicator required by ESSA (academic achievement), give high schools incentives for getting more students to an advanced level. Under ESSA, states will continue to track the percentage of students who attain proficiency on state tests. They should also give high schools incentives for getting students to an advanced level (such as level four on Smarter Balanced or level five on PARCC). For example, they might create an achievement index that gives schools partial credit for getting students to a basic level, full credit for getting students to a proficient level, and additional credit for getting students to an advanced level. (It's not entirely clear from the Department of Education's proposed regulations whether this will be allowed, though we don't see anything in the law prohibiting it.)
- 2. Use the flexibility provided by ESSA to rate high schools using a true growth model—that is, one that includes the progress of individual students at all achievement levels and not just those who are low-performing or below the "proficient" line. Regrettably, some states still don't consider individual student growth, don't use it at the high school level, or use a growth-to-proficiency system that continues to encourage schools to ignore the needs of students above (or far above) the proficient level. Using true growth models—such as those that estimate a school's value added or median growth percentile—is preferable.
- 3. When determining summative high school ratings, make growth—across the achievement spectrum count at least as much as achievement. The Department of Education's proposed regulations under ESSA require states to combine multiple factors into summative school ratings, probably through an index. Each of the first three indicators (achievement, graduation rate, and progress toward English proficiency) must carry "substantial" weight. In our view, states should (and, under ESSA, are free to) make growth count at least as much as achievement does. Otherwise, schools will continue to face an incentive to ignore their high performers. (States that don't yet roll their indicators up to a summative rating for the school receive a "not applicable" designation here.)

4. Include an indicator that gives high schools an incentive to help able students earn college credit before they graduate. One "indicator of school quality or student success" should be the percentage of students who earn college credit via AP, IB, and/or dual-enrollment programs, which are among the best ways to challenge high performers. It's important that states focus on actual attainment of college credit or the equivalent, not just participation in these programs, lest the incentives encourage the wrong behavior by schools: shoving students into AP, IB, and/or dual enrollment even if they are not prepared to succeed, leading to frustration on their part and potentially harming the experience of their higher-achieving peers. Let us also acknowledge the questionable value of many of today's dual-enrollment programs. Students are often taught not by college professors but by high school teachers, and the "college credit" earned doesn't always transfer to bona fide colleges. States should therefore encourage more high schools to offer AP and IB courses because those come with external exams, which ensure program quality and rigor.

# DOES VIRGINIA'S HIGH SCHOOL ACCOUNTABILITY SYSTEM PRIORITIZE HIGH ACHIEVERS?

IND	ICATOR	RATINGS	NOTES
1.	Does the state rate high schools' academic achievement using a model that gives additional credit for students achieving at an advanced level?		Virginia does not give additional credit for students achieving at an advanced level. <sup>2</sup>
2.	Does the state rate high schools' growth using a model that includes the progress of all individual students, not just those below the "proficient" line?		Virginia has developed a student growth percentile model. <sup>3</sup> However, because growth doesn't count towards a school's summative rating and isn't publicly reported we give no credit for this indicator.
3.	When calculating summative high school ratings, does the state assign at least as much weight to "growth for all students" as it does to achievement?		Growth plays no role in determining summative high school ratings. <sup>4</sup>
4.	Does the state rate high schools' success in helping students earn college credit before graduating via AP, IB, and/or dual-enrollment programs?		Virginian reports AP and dual enrollment success rates at the school level, but neither counts toward a school's summative rating. (See Exhibit A.)

# **EXHIBIT A^5**

# Virginia Department of Education • www.doe.virginia.gov

# **McLean High**

1633 Davidson Rd, McLean, VA 22101

Fairfax County Public Schools

Principal: Ms. Ellen Reilly	Superintendent: Dr. Karen K Garza
(703) 714-5700	(571) 423-1010

The Commonwealth of Virginia is committed to providing a quality education for all students. The Virginia School Report Card provides transparent information about the performance of Virginia's schools. School accreditation and federal accountability ratings for a specific school year are based on student achievement on tests taken during the previous academic year.

#### State Accreditation Results for All Students

This table summarizes the data used in calculating the state accreditation status of the school and is reported for the "all students" group.

State Accreditation Results for All Students								
Subject	Accreditation	2014	- 2015	2015	- 2016		2016 - 2017	
	Benchmark	1 Year	3 Year	1 Year	3 Year	1 Year	3 Year	Met Accreditation Benchmark
English	75	97	97	96	97	98	97	YES
Mathematics	70	89	88	92	89	91	91	YES
History	70	97	96	97	97	97	97	YES
Science	70	93	95	96	94	96	95	YES
Graduation and Completion Index	85	98	98	98	98	98	98	YES
Key: YES = Met benchmark based on current year rest	ults	3YR =	Met benchm	ark based on	the 3 year a	verage resu	t	
AB = Met benchmark based on Alternative Benchr	nark	4YR =	4YR = Met benchmark based on the 4 year average result					
- = No data for group		NO-A =	NO-A = Did not meet benchmark but is within the narrow margin					
< = A group below state definition for personally ide	entifiable results	NO-I =	NO-I = Did not meet benchmark but satisfies the criteria for improvement					
* = Data not yet available		NO-W	NO-W = Did not meet benchmark or criteria for narrow margin or improvement					
N/A = Not applicable		NO = D	id not meet	benchmark				

#### School - Fall Membership

School membership (enrollment) is reported on September 30 of each school year.

Grade	2013-2014	2014-2015	2015-2016
09 - Grade 9	525	494	541
10 - Grade 10	566	520	505
11 - Grade 11	514	572	515
12 - Grade 12	487	486	542
Total Students	2,092	2,072	2,103

- = No data for group

\* = Data not yet available

#### **Advanced Program Information**

The percentage of students enrolled in advanced programs is a key indicator of school quality at the secondary level.

	Count / Percentage					
Program type	2013-2014	2014-2015	2015-2016			
Advanced Placement Test Taken Preliminary Results	946 / 45.22%	958 / 46.24%	936 / 44.51%			
Advanced Placement course enrollment	954 / 45.6%	964 / 46.53%	950 / 45.17%			
Key: < = A group below state definition f	or personally identifiable results					
- = No data for group						
* = Data not vet available						

- Michael J. Petrilli, et al., *High Stakes for High Achievers: State Accountability in the Age of ESSA*, pages 275–279, (District of Columbia: Thomas B. Fordham Institute, 2016), https://edexcellence.net/publications/high-stakes-forhigh-achievers.
- 2. "Accountability in Virginia Public Schools," Virginia Department of Education, pages 1–3, accessed July 29, 2016, http://www.pen.k12.va.us/statistics\_reports/school\_report\_card/accountability\_guide.pdf.
- "Frequently Asked Questions about Student Growth Models," Virginia Department of Education, page 1, accessed July 29, 2016, http://www.doe.virginia.gov/testing/scoring/student\_growth\_percentiles/fact\_sheet.pdf.
- 4. "Accountability in Virginia Public Schools," page 2.
- "2016 Virginia High School Report Card T.C. Williams High," Virginia Department of Education, page 3, accessed July 29, 2016, https://p1pe.doe.virginia.gov/reportcard/report.do?division=101&schoolName=498.

# WASHINGTON



Washington's accountability system rewards high schools that help students earn college credit before graduating. It should also reward schools that help students achieve at an advanced level on state tests.

# **THE PURPOSE OF THIS ANALYSIS**

The Every Student Succeeds Act (ESSA) grants states more authority over their school accountability systems than did its predecessor, No Child Left Behind (NCLB). Consequently, states now have an opportunity to design school rating systems that improve upon the NCLB model, especially when it comes to high achievers.

NCLB meant well (as did many state accountability systems that preceded it), but it had a pernicious flaw: it strongly incentivized schools to focus exclusively on low-performing students' "proficiency" and high school graduation rates, ignoring the educational needs of high achievers, who were likely to pass state reading and math tests and earn a diploma regardless of what happened in the classroom. This may be why the United States has seen significant achievement growth and much higher graduation rates for its lowest-performing students over the last twenty years but smaller gains for its top students.

Starting in 2011, former secretary of education Arne Duncan offered waivers to states that wanted the flexibility to redesign their accountability systems. In particular, states were allowed to incorporate the use of real student growth measures into their school determinations. This was a much fairer way of evaluating schools' impact on student achievement than looking only at proficiency rates, which are strongly correlated with student demographics, family circumstance, and prior achievement. And, just as significantly, well-designed growth measures can eliminate the temptation for schools to ignore their high achievers.

In 2015, Congress replaced NCLB and its waivers with the ESSA, which maintains NCLB's requirement that states assess students annually in grades 3–8 and once in high school. Under ESSA, states must now use four types of indicators to rate high schools: academic achievement (which can include student growth); graduation rates; growth toward English proficiency for English language learners; and at least one other valid, reliable indicator of school quality or student success. Furthermore, each of the academic indicators (1–3) must carry "substantial" weight and, in the aggregate, must count "much more" than the fourth.

To help states make the most of the ESSA opportunity, we have reviewed how well their present, intended, or most recently employed accountability systems serve high achievers. If a state's system doesn't do a satisfactory job of incentivizing schools to focus on high achievers, we believe that strengthens the case for changing it materially.

States may think we're being premature in evaluating their systems during this time of massive change. Please understand that our primary objective is to identify the design features of an accountability system that works for all students—which we hope will become the prevailing model now that ESEA is reauthorized and states' testing regimes are becoming stable once again.

Here we examine Washington's system for rating high school performance during the 2014–15 school year—the most recent year for which information is available. We do not examine the quality of the state's standards, tests, or sanctions for low performance.

Part I of this report, released in August 2016, examined Washington's rating systems for elementary and middle schools.

## How States Can Prioritize High Achievers in Their High School Accountability Systems

In our view, states can and should take four steps to ensure that the needs of high achievers are prioritized under ESSA.

- 1. For the first academic indicator required by ESSA (academic achievement), give high schools incentives for getting more students to an advanced level. Under ESSA, states will continue to track the percentage of students who attain proficiency on state tests. They should also give high schools incentives for getting students to an advanced level (such as level four on Smarter Balanced or level five on PARCC). For example, they might create an achievement index that gives schools partial credit for getting students to a basic level, full credit for getting students to a proficient level, and additional credit for getting students to an advanced level. (It's not entirely clear from the Department of Education's proposed regulations whether this will be allowed, though we don't see anything in the law prohibiting it.)
- 2. Use the flexibility provided by ESSA to rate high schools using a true growth model—that is, one that includes the progress of individual students at all achievement levels and not just those who are low-performing or below the "proficient" line. Regrettably, some states still don't consider individual student growth, don't use it at the high school level, or use a growth-to-proficiency system that continues to encourage schools to ignore the needs of students above (or far above) the proficient level. Using true growth models—such as those that estimate a school's value added or median growth percentile—is preferable.
- 3. When determining summative high school ratings, make growth—across the achievement spectrum count at least as much as achievement. The Department of Education's proposed regulations under ESSA require states to combine multiple factors into summative school ratings, probably through an index. Each of the first three indicators (achievement, graduation rate, and progress toward English proficiency) must carry "substantial" weight. In our view, states should (and, under ESSA, are free to) make growth count at least as much as achievement does. Otherwise, schools will continue to face an incentive to ignore their high performers. (States that don't yet roll their indicators up to a summative rating for the school receive a "not applicable" designation here.)

4. Include an indicator that gives high schools an incentive to help able students earn college credit before they graduate. One "indicator of school quality or student success" should be the percentage of students who earn college credit via AP, IB, and/or dual-enrollment programs, which are among the best ways to challenge high performers. It's important that states focus on actual attainment of college credit or the equivalent, not just participation in these programs, lest the incentives encourage the wrong behavior by schools: shoving students into AP, IB, and/or dual enrollment even if they are not prepared to succeed, leading to frustration on their part and potentially harming the experience of their higher-achieving peers. Let us also acknowledge the questionable value of many of today's dual-enrollment programs. Students are often taught not by college professors but by high school teachers, and the "college credit" earned doesn't always transfer to bona fide colleges. States should therefore encourage more high schools to offer AP and IB courses because those come with external exams, which ensure program quality and rigor.

## **DOES WASHINGTON'S HIGH SCHOOL ACCOUNTABILITY SYSTEM PRIORITIZE HIGH ACHIEVERS?**

IND	CATOR	RATINGS	NOTES
1.	Does the state rate high schools' academic achievement using a model that gives additional credit for students achieving at an advanced level?		Washington does not give additional credit for students achieving at an advanced level. <sup>2</sup>
2.	Does the state rate high schools' growth using a model that includes the progress of all individual students, not just those below the "proficient" line?	$\star$	Washington uses a student growth percentile model. <sup>3</sup> A student growth percentile model compares students to peers with similar achievement in the previous school year by ranking them based on their year-to-year growth.
3.	When calculating summative high school ratings, does the state assign at least as much weight to "growth for all students" as it does to achievement?		At the high school level, achievement counts for 32–48 percent of a school's summative rating, while "growth for all students" counts for at most 16 percent. <sup>4</sup> (See Exhibits A and B.)
4.	Does the state rate high schools' success in helping students earn college credit before graduating via AP, IB, and/or dual-enrollment programs?	$\bigstar$	Schools earn points for students who earn college credit before graduating via AP, IB, and/or dual credit programs. <sup>5</sup>

# **EXHIBIT A^6**

Washington State Board of Education - Index Rating Report 2014-2015									
School Dei	tails					TIER	INDEX RANGE		
Name	Freeman High	School				Exemplary	7.89 to 10.00		
Code	3192					Very Good 6.85 to <7.8			
Туре	Public					Good	5.75 to <6.85		
Category	High					Fair	4.26 to <5.75		
District	Freeman					Underperforming	3.63 to <4.26		
ESD	Educational S	ervice District 101				Bottom 5%	1.00 to <3.63		
		Achievement Awards							
					No awards assigned.				
School Classification									
Tier Label					Exemplary				
Composite Rating	e Index				9.13				
School		No Designation Assigned							
Designatio	on	No Description Assigned							
					Proficiency				
		ELA	Ma	ath	Science	Average	Proficiency Average		
All Studen	nts	9.00	5.00		10.00	8.00	7.75		
Targeted \$	Subgroups	9.00	6.	00		7.50			
					Growth				
		ELA			Math	Average	Growth Average		
All Studen	nts								
Targeted \$	Subgroups								
				Caree	r and College Read	iness			
Graduation Rate Dual Credit Participation			TBD	Average	Overall Average				
All Studen	ıts	10.00	7.	00	to be phased in	10.00	10.00		
Targeted \$	Subgroups		7.	00					

# **EXHIBIT \mathbf{B}^7**

Washington State Board of Education - Index Rating Report 2014-2015										
School De	tails				TIER			INDEX RANGE		
Name	Freeman High School					ĺ	Exemplary	7.89	to 10.00	
Code	3192					ĺ	Very Good	6.85	to <7.89	
Туре	Public						Good	5.75	to <6.85	
Category	High						Fair	4.26	to <5.75	
District	Freeman						Underperforming	3.63	to <4.26	
ESD	Educational Service District	101					Bottom 5%	1.00 to <3.63		
			Proficiency	/	Gro	wth	Career an	d College	Readiness	
		Rating bas	sed on Percen	t Proficient	Rating base Growth F	d on Media ercentiles	n Graduation	Dual Credit	11th Grade	
		ELA	Math	Science	ELA	Math	Rate	Participation	Assessments	
All Studen	ts	9.00	5.00	10.00			10.00	7.00		
Targeted S	Subgroup Average	9.00	6.00					7.00		
Targeted S	Subgroups					-				
American	Indian/Alaska Native									
Pacific Isl	ander/Native Hawaiian									
Black/Afri	ican American								To be	
Hispanic									phased-in	
English L	anguage Learners(ELL)									
Former E	LL									
Students	with Disabilities									
Free and	Reduced Price Lunch	9.00	6.00					7.00		
Non-Targeted Subgroups										
Asian										
White		9.00	6.00	10.00			10.00	7.00		
Two or M	ore Races									

Indicates fewer than 20 student records.

- Michael J. Petrilli, et al., *High Stakes for High Achievers: State Accountability in the Age of ESSA*, pages 280–284, (District of Columbia: Thomas B. Fordham Institute, 2016), https://edexcellence.net/publications/high-stakes-forhigh-achievers.
- "Methodology, business rules, and data components used in the April, 2016 implementation of the Washington State Achievement Index," Washington State Board of Education, pages 2–3, accessed July 18, 2016, http://www. sbe.wa.gov/documents/AchievementIndex/IndexMethodology.pdf.
- 3. Ibid.
- 4. Ibid.
- 5. Ibid.
- 6. "2014-2015 Achievement Index Freeman High School," Washington State Board of Education, accessed July 18, 2016, https://eds.ospi.k12.wa.us/WAI/IndexReport/dropdown.
- 7. Ibid.

# WEST VIRGINIA



West Virginia's accountability system rewards high schools that help students earn college credit before graduating. Assigning more weight to student growth would improve the system.

# THE PURPOSE OF THIS ANALYSIS

The Every Student Succeeds Act (ESSA) grants states more authority over their school accountability systems than did its predecessor, No Child Left Behind (NCLB). Consequently, states now have an opportunity to design school rating systems that improve upon the NCLB model, especially when it comes to high achievers.

NCLB meant well (as did many state accountability systems that preceded it), but it had a pernicious flaw: it strongly incentivized schools to focus exclusively on low-performing students' "proficiency" and high school graduation rates, ignoring the educational needs of high achievers, who were likely to pass state reading and math tests and earn a diploma regardless of what happened in the classroom. This may be why the United States has seen significant achievement growth and much higher graduation rates for its lowest-performing students over the last twenty years but smaller gains for its top students.

Starting in 2011, former secretary of education Arne Duncan offered waivers to states that wanted the flexibility to redesign their accountability systems. In particular, states were allowed to incorporate the use of real student growth measures into their school determinations. This was a much fairer way of evaluating schools' impact on student achievement than looking only at proficiency rates, which are strongly correlated with student demographics, family circumstance, and prior achievement. And, just as significantly, well-designed growth measures can eliminate the temptation for schools to ignore their high achievers.

In 2015, Congress replaced NCLB and its waivers with the ESSA, which maintains NCLB's requirement that states assess students annually in grades 3–8 and once in high school. Under ESSA, states must now use four types of indicators to rate high schools: academic achievement (which can include student growth); graduation rates; growth toward English proficiency for English language learners; and at least one other valid, reliable indicator of school quality or student success. Furthermore, each of the academic indicators (1–3) must carry "substantial" weight and, in the aggregate, must count "much more" than the fourth.

To help states make the most of the ESSA opportunity, we have reviewed how well their present, intended, or most recently employed accountability systems serve high achievers. If a state's system doesn't do a satisfactory job of incentivizing schools to focus on high achievers, we believe that strengthens the case for changing it materially.

States may think we're being premature in evaluating their systems during this time of massive change. Please understand that our primary objective is to identify the design features of an accountability system that works for all students—which we hope will become the prevailing model now that ESEA is reauthorized and states' testing regimes are becoming stable once again.

Here we examine West Virginia's plan for rating high school performance under ESSA. We do not examine the quality of the state's standards, tests, or sanctions for low performance.

Part I of this report, released in August 2016, examined West Virginia's rating systems for elementary and middle schools.<sup>1</sup>

## How States Can Prioritize High Achievers in Their High School Accountability Systems

In our view, states can and should take four steps to ensure that the needs of high achievers are prioritized under ESSA.

- 1. For the first academic indicator required by ESSA (academic achievement), give high schools incentives for getting more students to an advanced level. Under ESSA, states will continue to track the percentage of students who attain proficiency on state tests. They should also give high schools incentives for getting students to an advanced level (such as level four on Smarter Balanced or level five on PARCC). For example, they might create an achievement index that gives schools partial credit for getting students to a basic level, full credit for getting students to a proficient level, and additional credit for getting students to an advanced level. (It's not entirely clear from the Department of Education's proposed regulations whether this will be allowed, though we don't see anything in the law prohibiting it.)
- 2. Use the flexibility provided by ESSA to rate high schools using a true growth model—that is, one that includes the progress of individual students at all achievement levels and not just those who are low-performing or below the "proficient" line. Regrettably, some states still don't consider individual student growth, don't use it at the high school level, or use a growth-to-proficiency system that continues to encourage schools to ignore the needs of students above (or far above) the proficient level. Using true growth models—such as those that estimate a school's value added or median growth percentile—is preferable.
- 3. When determining summative high school ratings, make growth-across the achievement spectrumcount at least as much as achievement. The Department of Education's proposed regulations under ESSA require states to combine multiple factors into summative school ratings, probably through an index. Each of the first three indicators (achievement, graduation rate, and progress toward English proficiency) must carry "substantial" weight. In our view, states should (and, under ESSA, are free to) make growth count at least as much as achievement does. Otherwise, schools will continue to face an incentive to ignore their high performers. (States that don't yet roll their indicators up to a summative rating for the school receive a "not applicable" designation here.)

4. Include an indicator that gives high schools an incentive to help able students earn college credit before they graduate. One "indicator of school quality or student success" should be the percentage of students who earn college credit via AP, IB, and/or dual-enrollment programs, which are among the best ways to challenge high performers. It's important that states focus on actual attainment of college credit or the equivalent, not just participation in these programs, lest the incentives encourage the wrong behavior by schools: shoving students into AP, IB, and/or dual enrollment even if they are not prepared to succeed, leading to frustration on their part and potentially harming the experience of their higher-achieving peers. Let us also acknowledge the questionable value of many of today's dual-enrollment programs. Students are often taught not by college professors but by high school teachers, and the "college credit" earned doesn't always transfer to bona fide colleges. States should therefore encourage more high schools to offer AP and IB courses because those come with external exams, which ensure program quality and rigor.

## **DOES WEST VIRGINIA'S HIGH SCHOOL ACCOUNTABILITY SYSTEM PRIORITIZE HIGH ACHIEVERS?**

IND	ICATOR	RATINGS	NOTES
1.	Does the state rate high schools' academic achievement using a model that gives additional credit for students achieving at an advanced level?		West Virginia will not give additional credit for students achieving at an advanced level. <sup>2</sup>
2.	Does the state rate high schools' growth using a model that includes the progress of all individual students, not just those below the "proficient" line?	$\star$	West Virginia will use a student growth percentile model. <sup>3</sup> A student growth percentile model compares students to peers with similar achievement in the previous school year by ranking them based on their year-to-year growth.
3.	When calculating summative high school ratings, does the state assign at least as much weight to "growth for all students" as it does to achievement?		At the high school level, achievement will count for 33 percent of summative school ratings, while "growth for all students" counts for 27 percent. <sup>4</sup> (See Exhibit A.)
4.	Does the state rate high schools' success in helping students earn college credit before graduating via AP, IB, and/or dual-enrollment programs?	$\star$	West Virginia will rate high schools' success in helping students earn college credit before graduating. <sup>5</sup>

# **EXHIBIT A^6**

	Po	int allocatio	ns
Accountability measure	Elementary schools	Middle schools	High schools
Student proficiency in math	175	175	250
Student proficiency in ELA	175	175	250
Grade 3 reading performance	50		
Grade 8 math concepts and procedures performance		50	
Observed growth in math	100	100	100
Observed growth in ELA	100	100	100
Adequate growth in math	100	100	100
Adequate growth in ELA	100	100	100
Improvement of low-performing students <sup>1</sup> in math	100	100	100
Improvement of low-performing students in ELA	100	100	100
At-risk subgroup reduction	100	100	50
Attendance	100	100	50
College- and career-ready indicators			150
Graduation rate			150
Total	1,200	1,200	1,500
<sup>1</sup> Accelerated improvement of the lowest-performing	g 25 percent of st	udents	

# Table 3. WVAS measures and point allocations for elementary, middle, and high schools.

### 281

- Michael J. Petrilli, et al., *High Stakes for High Achievers: State Accountability in the Age of ESSA*, pages 285–290, (District of Columbia: Thomas B. Fordham Institute, 2016), https://edexcellence.net/publications/high-stakes-forhigh-achievers.
- "West Virginia's School Accountability System," West Virginia Board of Education, page 4, accessed November 16, 2016, http://static.k12.wv.us/a-f/a-f\_accountabilitysystem.pdf.
- 3. lbid., pages 10–12.
- 4. lbid., page 4.
- 5. Ibid., page 16.
- 6. Ibid., page 4.

# WISCONSIN



Wisconsin's accountability system rewards schools where students achieve at an advanced level. But without a growth measure for high schools it is difficult to know when they deserve credit for students' success.

# **THE PURPOSE OF THIS ANALYSIS**

The Every Student Succeeds Act (ESSA) grants states more authority over their school accountability systems than did its predecessor, No Child Left Behind (NCLB). Consequently, states now have an opportunity to design school rating systems that improve upon the NCLB model, especially when it comes to high achievers.

NCLB meant well (as did many state accountability systems that preceded it), but it had a pernicious flaw: it strongly incentivized schools to focus exclusively on low-performing students' "proficiency" and high school graduation rates, ignoring the educational needs of high achievers, who were likely to pass state reading and math tests and earn a diploma regardless of what happened in the classroom. This may be why the United States has seen significant achievement growth and much higher graduation rates for its lowest-performing students over the last twenty years but smaller gains for its top students.

Starting in 2011, former secretary of education Arne Duncan offered waivers to states that wanted the flexibility to redesign their accountability systems. In particular, states were allowed to incorporate the use of real student growth measures into their school determinations. This was a much fairer way of evaluating schools' impact on student achievement than looking only at proficiency rates, which are strongly correlated with student demographics, family circumstance, and prior achievement. And, just as significantly, well-designed growth measures can eliminate the temptation for schools to ignore their high achievers.

In 2015, Congress replaced NCLB and its waivers with the ESSA, which maintains NCLB's requirement that states assess students annually in grades 3–8 and once in high school. Under ESSA, states must now use four types of indicators to rate high schools: academic achievement (which can include student growth); graduation rates; growth toward English proficiency for English language learners; and at least one other valid, reliable indicator of school quality or student success. Furthermore, each of the academic indicators (1–3) must carry "substantial" weight and, in the aggregate, must count "much more" than the fourth.

To help states make the most of the ESSA opportunity, we have reviewed how well their present, intended, or most recently employed accountability systems serve high achievers. If a state's system doesn't do a satisfactory job of incentivizing schools to focus on high achievers, we believe that strengthens the case for changing it materially.

States may think we're being premature in evaluating their systems during this time of massive change. Please understand that our primary objective is to identify the design features of an accountability system that works for all students—which we hope will become the prevailing model now that ESEA is reauthorized and states' testing regimes are becoming stable once again.

Here we examine Wisconsin's system for rating high school performance during the 2013–14 school year—the most recent year for which information is available. We do not examine the quality of the state's standards, tests, or sanctions for low performance.

Part I of this report, released in August 2016, examined Wisconsin's rating systems for elementary and middle schools.

## How States Can Prioritize High Achievers in Their High School Accountability Systems

In our view, states can and should take four steps to ensure that the needs of high achievers are prioritized under ESSA.

- 1. For the first academic indicator required by ESSA (academic achievement), give high schools incentives for getting more students to an advanced level. Under ESSA, states will continue to track the percentage of students who attain proficiency on state tests. They should also give high schools incentives for getting students to an advanced level (such as level four on Smarter Balanced or level five on PARCC). For example, they might create an achievement index that gives schools partial credit for getting students to a basic level, full credit for getting students to a proficient level, and additional credit for getting students to an advanced level. (It's not entirely clear from the Department of Education's proposed regulations whether this will be allowed, though we don't see anything in the law prohibiting it.)
- 2. Use the flexibility provided by ESSA to rate high schools using a true growth model—that is, one that includes the progress of individual students at all achievement levels and not just those who are low-performing or below the "proficient" line. Regrettably, some states still don't consider individual student growth, don't use it at the high school level, or use a growth-to-proficiency system that continues to encourage schools to ignore the needs of students above (or far above) the proficient level. Using true growth models—such as those that estimate a school's value added or median growth percentile—is preferable.
- 3. When determining summative high school ratings, make growth—across the achievement spectrum count at least as much as achievement. The Department of Education's proposed regulations under ESSA require states to combine multiple factors into summative school ratings, probably through an index. Each of the first three indicators (achievement, graduation rate, and progress toward English proficiency) must carry "substantial" weight. In our view, states should (and, under ESSA, are free to) make growth count at least as much as achievement does. Otherwise, schools will continue to face an incentive to ignore their high performers. (States that don't yet roll their indicators up to a summative rating for the school receive a "not applicable" designation here.)

4. Include an indicator that gives high schools an incentive to help able students earn college credit before they graduate. One "indicator of school quality or student success" should be the percentage of students who earn college credit via AP, IB, and/or dual-enrollment programs, which are among the best ways to challenge high performers. It's important that states focus on actual attainment of college credit or the equivalent, not just participation in these programs, lest the incentives encourage the wrong behavior by schools: shoving students into AP, IB, and/or dual enrollment even if they are not prepared to succeed, leading to frustration on their part and potentially harming the experience of their higher-achieving peers. Let us also acknowledge the questionable value of many of today's dual-enrollment programs. Students are often taught not by college professors but by high school teachers, and the "college credit" earned doesn't always transfer to bona fide colleges. States should therefore encourage more high schools to offer AP and IB courses because those come with external exams, which ensure program quality and rigor.

# DOES WISCONSIN'S HIGH SCHOOL ACCOUNTABILITY SYSTEM PRIORITIZE HIGH ACHIEVERS?

IND	ICATOR	RATINGS	NOTES
1.	Does the state rate high schools' academic achievement using a model that gives additional credit for students achieving at an advanced level?	$\star$	Wisconsin gives additional credit for students achieving at an advanced level. <sup>2</sup>
2.	Does the state rate high schools' growth using a model that includes the progress of all individual students, not just those below the "proficient" line?		Wisconsin does not estimate growth at the high school level. (See Exhibit A.)
3.	When calculating summative high school ratings, does the state assign at least as much weight to "growth for all students" as it does to achievement?		Wisconsin does not estimate growth at the high school level. (See Exhibit A.)
4.	Does the state rate high schools' success in helping students earn college credit before graduating via AP, IB, and/or dual-enrollment programs?		Wisconsin does not rate high schools' success in helping students earn college credit before graduating. <sup>3</sup>

# **EXHIBIT A^4**

		FINAL - PUBLIC REPORT - FOR PUBLIC RELEASE		
DI IDI IC		Lincoln Hi   Alma Center		
INSTRUCTION	Sc	hool Report Card   2013-14   Summ	arv	
			ury	
Overall Accountat	oility	Priority Areas	School Max Score Score	9-12 9-12 State Max
Score and Ratir	ng	Student Achievement	65.7/100	69.1/100
~	0	Reading Achievement	32.8/50	33.3/50
		Mathematics Achievement	33.0/50	35.8/50
	1	Student Growth	NA/NA	NA/NA
79.5%		Reading Growth	NA/NA	NA/NA
		Mathematics Growth	NA/NA	NA/NA
		Closing Gaps	89.5/100	67.5/100
Exceeds Expecta	ations	Reading Achievement Gaps	48.9/50	17.5/25
<ul> <li>A start free decision of a background and all starts and a background and all starts and a background and a backgr</li></ul>	Texe - 19-references preservation registers	Mathematics Achievement Gaps	40.6/50	17.0/25
		Graduation Rate Gaps	NA/NA	33.0/50
Overall Accountability Ratings	Score	On-Track and Postsecondary Readiness	85.1/100	83.5/100
Significantly Exceeds	83-100	Graduation Rate (when available)	77.3/80	71.9/80
Expectations		Attendance Rate (when graduation not available)	NA/NA	NA/NA
Exceeds	73-82.9	3rd Grade Reading Achievement	NA/NA	NA/NA
Expectations		8th Grade Mathematics Achievement	NA/NA	NA/NA
Meets	63-72.9	ACT Participation and Performance	7.8/20	11.6/20
Expectations				
Meets Few	53-62.9	Student Engagement Indicators	Total Dec	ductions: 0
Expectations		Test Participation Lowest Group Rate (goal ≥95%)	Goal met:	no deduction
Fails to Meet	0-52.9	Absenteeism Rate (goal <13%)		no deduction
Expectations		Dropout Rate (goal <6%)	Goal met:	no deduction
School Informat	ion	Wisconsin Student Assessment System Percer	nt Proficient ar	nd Advanced
Grades	9-12	Includes Wisconsin Knowledge and Concepts Examination (WKCE) and Wisconsin Disabilities (WAA-SwD). WKCE college and career readiness benchmarks based of		
School Type Pub	lic High School	State proficiency rate is for all tested grad		of Educational Progress.
Enrollment	196	100% -		s
Race/Ethnicity				
American Indian		75%	4	
or Alaska Native	1.5%	48.3% 45.7% 46.8% 47.0% 35 37 37 37 37 37	45.8% 48.2% 41.5 36	48.8% 41.7 36
Asian or Pacific Islander Black not Hispanic	0.0% 1.0%		6.4%	5.7%
Hispanic	10.2%	5.5.6% %%	4.4%	
White not Hispanic	87.2%			
Student Groups				
Students with Disabilities	15.3%	0%		
Economically Disadvantaged	56.6%	2009-10 2010-11 2011-12		013-14
Limited English Proficient	1.5%	School: Reading State: Reading School: Ma	thematics State	e: Mathematics

**Notes:** Overall Accountability Score is an average of Priority Area Scores, minus Student Engagement Indicator deductions. The average is weighted differently for schools that cannot be measured with all Priority Area Scores, to ensure that the Overall Accountability Score can be compared fairly for all schools. Accountability Ratings do not apply to Priority Area Scores. Details can be found at <a href="http://reportcards.dpi.wi.gov/">http://reportcards.dpi.wi.gov/</a>.

# Wisconsin Department of Public Instruction | dpi.wi.gov

Report cards for different types of schools or districts should not be directly compared.

285

Page

1

- Michael J. Petrilli, et al., *High Stakes for High Achievers: State Accountability in the Age of ESSA*, pages 291–297, (District of Columbia: Thomas B. Fordham Institute, 2016), https://edexcellence.net/publications/high-stakes-forhigh-achievers.
- "School Report Card Technical Guide," Wisconsin Department of Public Instruction, page 11, accessed July 2016, 2016, http://dpi.wi.gov/sites/default/files/imce/accountability/pdf/Report%20Card%20Technical%20Guide%20
   2015-16.pdf.
- 3. Ibid., 47.
- 4. "Wisconsin School Report Card 2013-2014 Lincoln High," Virginia Department of Education, page 1, accessed July 29, 2016, https://apps2.dpi.wi.gov/reportcards/

# WYOMING



Wyoming's high school accountability system puts a strong emphasis on growth. Rewarding schools that help more students achieve at an advanced level would improve the system.

# THE PURPOSE OF THIS ANALYSIS

The Every Student Succeeds Act (ESSA) grants states more authority over their school accountability systems than did its predecessor, No Child Left Behind (NCLB). Consequently, states now have an opportunity to design school rating systems that improve upon the NCLB model, especially when it comes to high achievers.

NCLB meant well (as did many state accountability systems that preceded it), but it had a pernicious flaw: it strongly incentivized schools to focus exclusively on low-performing students' "proficiency" and high school graduation rates, ignoring the educational needs of high achievers, who were likely to pass state reading and math tests and earn a diploma regardless of what happened in the classroom. This may be why the United States has seen significant achievement growth and much higher graduation rates for its lowest-performing students over the last twenty years but smaller gains for its top students.

Starting in 2011, former secretary of education Arne Duncan offered waivers to states that wanted the flexibility to redesign their accountability systems. In particular, states were allowed to incorporate the use of real student growth measures into their school determinations. This was a much fairer way of evaluating schools' impact on student achievement than looking only at proficiency rates, which are strongly correlated with student demographics, family circumstance, and prior achievement. And, just as significantly, well-designed growth measures can eliminate the temptation for schools to ignore their high achievers.

In 2015, Congress replaced NCLB and its waivers with the ESSA, which maintains NCLB's requirement that states assess students annually in grades 3–8 and once in high school. Under ESSA, states must now use four types of indicators to rate high schools: academic achievement (which can include student growth); graduation rates; growth toward English proficiency for English language learners; and at least one other valid, reliable indicator of school quality or student success. Furthermore, each of the academic indicators (1–3) must carry "substantial" weight and, in the aggregate, must count "much more" than the fourth.

To help states make the most of the ESSA opportunity, we have reviewed how well their present, intended, or most recently employed accountability systems serve high achievers. If a state's system doesn't do a satisfactory job of incentivizing schools to focus on high achievers, we believe that strengthens the case for changing it materially.

States may think we're being premature in evaluating their systems during this time of massive change. Please understand that our primary objective is to identify the design features of an accountability system that works for all students—which we hope will become the prevailing model now that ESEA is reauthorized and states' testing regimes are becoming stable once again.

Here we examine Wyoming's system for rating high school performance during the 2015–16 school year—the most recent year for which information is available. We do not examine the quality of the state's standards, tests, or sanctions for low performance.

Part I of this report, released in August 2016, examined Wyoming's rating systems for elementary and middle schools.

## How States Can Prioritize High Achievers in Their High School Accountability Systems

In our view, states can and should take four steps to ensure that the needs of high achievers are prioritized under ESSA.

- 1. For the first academic indicator required by ESSA (academic achievement), give high schools incentives for getting more students to an advanced level. Under ESSA, states will continue to track the percentage of students who attain proficiency on state tests. They should also give high schools incentives for getting students to an advanced level (such as level four on Smarter Balanced or level five on PARCC). For example, they might create an achievement index that gives schools partial credit for getting students to a basic level, full credit for getting students to a proficient level, and additional credit for getting students to an advanced level. (It's not entirely clear from the Department of Education's proposed regulations whether this will be allowed, though we don't see anything in the law prohibiting it.)
- 2. Use the flexibility provided by ESSA to rate high schools using a true growth model—that is, one that includes the progress of individual students at all achievement levels and not just those who are low-performing or below the "proficient" line. Regrettably, some states still don't consider individual student growth, don't use it at the high school level, or use a growth-to-proficiency system that continues to encourage schools to ignore the needs of students above (or far above) the proficient level. Using true growth models—such as those that estimate a school's value added or median growth percentile—is preferable.
- 3. When determining summative high school ratings, make growth—across the achievement spectrum count at least as much as achievement. The Department of Education's proposed regulations under ESSA require states to combine multiple factors into summative school ratings, probably through an index. Each of the first three indicators (achievement, graduation rate, and progress toward English proficiency) must carry "substantial" weight. In our view, states should (and, under ESSA, are free to) make growth count at least as much as achievement does. Otherwise, schools will continue to face an incentive to ignore their high performers. (States that don't yet roll their indicators up to a summative rating for the school receive a "not applicable" designation here.)

4. Include an indicator that gives high schools an incentive to help able students earn college credit before they graduate. One "indicator of school quality or student success" should be the percentage of students who earn college credit via AP, IB, and/or dual-enrollment programs, which are among the best ways to challenge high performers. It's important that states focus on actual attainment of college credit or the equivalent, not just participation in these programs, lest the incentives encourage the wrong behavior by schools: shoving students into AP, IB, and/or dual enrollment even if they are not prepared to succeed, leading to frustration on their part and potentially harming the experience of their higher-achieving peers. Let us also acknowledge the questionable value of many of today's dual-enrollment programs. Students are often taught not by college professors but by high school teachers, and the "college credit" earned doesn't always transfer to bona fide colleges. States should therefore encourage more high schools to offer AP and IB courses because those come with external exams, which ensure program quality and rigor.

## **DOES WYOMING'S HIGH SCHOOL ACCOUNTABILITY SYSTEM PRIORITIZE HIGH ACHIEVERS?**

INDICATOR		RATINGS	NOTES	
1.	Does the state rate high schools' academic achievement using a model that gives additional credit for students achieving at an advanced level?		Wyoming does not give additional credit for students achieving at an advanced level. <sup>2</sup>	
2.	Does the state rate high schools' growth using a model that includes the progress of all individual students, not just those below the "proficient" line?	$\star$	Wyoming uses a student growth percentile model. <sup>3</sup> A student growth percentile model compares students to peers with similar achievement in the previous school year by ranking them based on their year-to-year growth.	
3.	When calculating summative high school ratings, does the state assign at least as much weight to "growth for all students" as it does to achievement?	$\bigstar$	"Growth for all students" and achievement each count for one-third of a school's "academic performance rating." (See Exhibit A.)	
4.	Does the state rate high schools' success in helping students earn college credit before graduating via AP, IB, and/or dual-enrollment programs?		Wyoming does not rate high schools' success in helping students earn college credit before graduating. <sup>4</sup> (See Exhibit A.)	

# **EXHIBIT A^5**

		2015-16	ligh School Pe	erformance Report	
District Name:	Natrona #	¥1		Schools in Wyoming may fall within one of four performan	
School Name:	Kelly Walsh High School		chool	based on their pattern of performance on three indicators Achievement, Overall Readiness, and Equity.	
Grades Served:				The FOUR performance levels are: • EXCEEDING EXPECTATIONS	
Enrollment: <b>1786</b>			MEETING EXPECTATIONS     PARTIALLY MEETING EXPECTATION     NOT MEETING EXPECTATIONS		
PARTIALLY	MEETING E	XPECTATI	ONS		
Click this link for mo	ore informa	tion about	the Wyoming	School Accountability Implementation Handb	
Accountabili	ty in Educa	tion Act (V	VAEA).		
				st have 10 students with evidence on the indicator. included to meet this minimum student count.	
			lled at the sch (ear is Octobe	licator Performance ool for a full academic year were included. r 1st through the midpoint of the state sment window.	
Indicator	Category	Count of Students		Description	
				C PERFORMANCE	
quity	Meeting Targets	200	and math comb	edian student growth percentile (MGP) in reading pined for a subgroup of grade eleven students who g and math test scores in the prior year.	
Achievement	Meeting Targets	argets abo		the percent of student test scores proficient or a 11 on ACT subject area tests of mathematics, e, and English/writing.	
Growth	Meeting Targets	751	and math comb	dian student growth percentile (MGP) in reading bined for all students during grades ten and eleven n subject area tests of the Aspire, EXPLORE, T.	
			OVERA	LL READINESS	
Braduation Rate	Below Targets	472		e is a measure of the extended rate (i.e.,four year plus five, six and seven year graduates).	
Additional Readiness Meeting Targets		364	highest ACT co reported on the index based on ACT (weight =	dinessHathaway index based on unweighted GPA, imposite score, and the success curriculum level transcript(weight = 40%). Tested readiness is an composite scores on the EXPLORE, PLAN, and 30%).Percent of grade 9 students earning 1/4th of ded for graduation (weight = 30%).	
Participation Rate	Met		threshold is 90°	n rate requirement is 95%. The participation rate %. When a school's participation rate is below the t at or above the threshold, the school is docked	

# 291

- Michael J. Petrilli, et al., *High Stakes for High Achievers: State Accountability in the Age of ESSA*, pages 298–304, (District of Columbia: Thomas B. Fordham Institute, 2016), https://edexcellence.net/publications/high-stakes-forhigh-achievers.
- "2015 Wyoming School Performance Rating Model Implementation Handbook," Wyoming Department of Education, pages 6–7, accessed July 25, 2016, http://edu.wyoming.gov/downloads/accountability/2015/ implementation-handbook.pdf.
- 3. lbid., 30.
- 4. lbid., 9–10.
- 5. "2015-16 High School Performance Report- Kelly Walsh High School," Wyoming Department of Education, accessed October 10, 2016, https://portals.edu.wyoming.gov/Reports/Public/wde-reports-2012/public-reports/ waea/2016-public-high-school-performance.