Five Charts To Understand Black Registered Apprentices in the United States



March 20, 2023
Alex Camardelle, Ph.D.



INTRODUCTION

The United States recently celebrated 85 years of the National Apprenticeship Act, which established the first national system of registered apprenticeship programs. Since the act's passing, millions of workers have obtained apprenticeship training in critical industries, including manufacturing, electrical services, construction, and more.

Like most education and training pathways, the innovative expansion of apprenticeship programs over the past years came with exclusionary policies and practices that blocked Black workers from the benefits of apprenticeship.² The long history of racial discrimination among apprenticeship sponsors and employers only began to receive public policy attention in the 1960s and 1970s.³ For instance, the federal government did not set forth minimum nondiscrimination standards in apprenticeships until the Civil Rights Act of 1964.⁴

To achieve racially equitable outcomes in apprenticeship programs, policymakers must understand the structural barriers Black apprentices face. This issue brief analyzes data reported in the Registered Apprenticeship Partners Information Database System (RAPIDS) from the U.S. Department of Labor to highlight these structural barriers.

Registered apprenticeship programs are paid training programs that aim to connect workers to well-paying jobs. Some of the most common industries associated with apprenticeships include construction, electrical services, plumbing, and even health care occupations. Registered apprenticeships are administered by the U.S. Department of Labor.

Apprenticeship has gained a renewed reputation as a promising training strategy. The National Office of Apprenticeship prides itself on racial equity efforts under the Biden-Harris administration. In 2022, the U.S. Department of Labor issued grants intended to modernize apprenticeships and increase the representation of workers of color in registered programs. To increase the number of apprentices of color, the program encouraged new partnerships with apprenticeship programs that directly work with underserved communities. Additionally, the \$1 trillion Bipartisan Infrastructure Investment and Jobs Act passed by Congress in 2021 includes new grant programs that target apprenticeship programs that serve historically underserved workers.

To achieve racially equitable outcomes in apprenticeship programs, policymakers must understand the structural barriers Black apprentices face. This issue brief analyzes data reported in the Registered Apprenticeship Partners Information Database System (RAPIDS)⁷ from the U.S. Department of Labor to highlight these structural barriers.

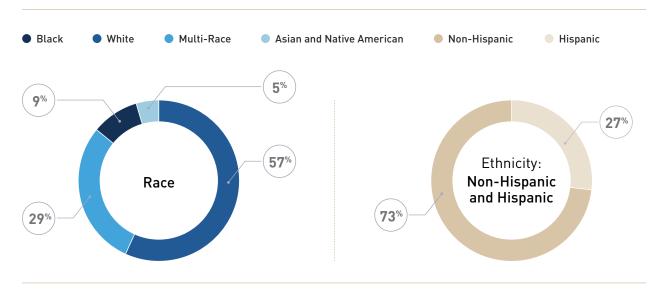


STRUCTURAL BARRIERS FACING BLACK APPRENTICES

Black apprentices are underrepresented in apprenticeship programs

Black workers are underrepresented in registered apprenticeship programs. In 1960, just 3.3 percent of all apprentices were Black.8 More than six decades later, only nine percent of registered apprentices are Black despite Black workers making up 12.3 percent of the national labor force.

Percentages of active registered apprentices by race and ethnicity, FY 2021



This chart excludes data from respondents who did not report race in RAPIDS. In FY 2021, program sponsors and employers failed to report the race and/ or ethnicity of over 100,000 active registered apprentices.

Source: Joint Center for Political and Economic Studies analysis of RAPIDS data, U.S. Department of Labor.

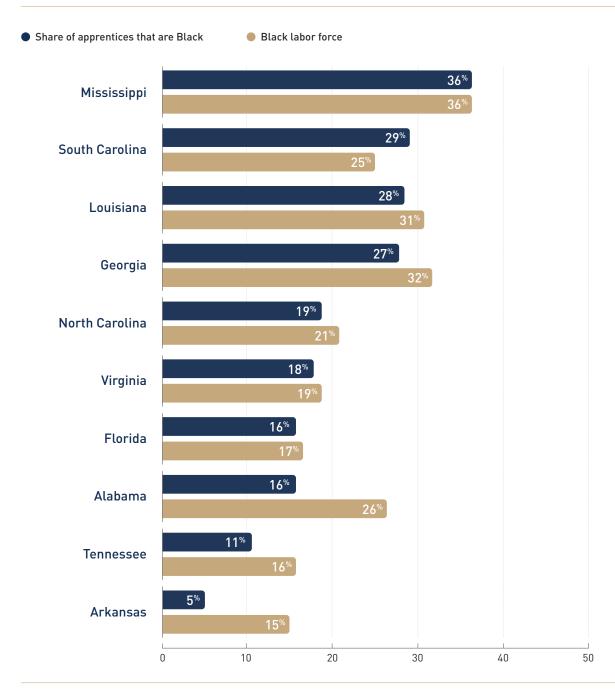




Black apprentices are concentrated in the South

Like Black workers generally, Black apprentices are concentrated in the American South. Nearly 60 percent of the Black labor force lives in the South. 9 In some southern states, such as Mississippi and South Carolina, the share of Black apprentices is either on par with or exceeds the share of the state's Black labor force.

Black apprentices as a share of all active apprentices in southern states compared to the states's Black labor force







Working conditions in the South lead to poor outcomes for apprentices in the region. State policies in the South are inextricably linked to racism.

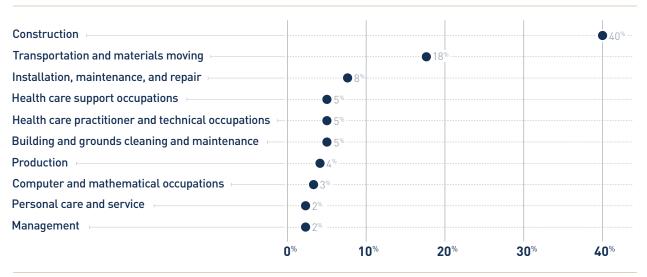
For instance, southern states legislatures are more likely than legislatures in other regions to use preemption to prohibit local governments from setting strong labor standards that could support economic stability for apprentices. 10 Moreover, apprentices in the South earn only 64 cents for every dollar that apprentices in the Western half of the country make upon exit from an apprenticeship program.¹¹

Working conditions in the South lead to poor outcomes for apprentices in the region.

Most Black apprentices work in construction but face exclusion from high-paying roles

Construction is the top occupation for Black registered apprentices. About 40 percent of all Black apprentices are in the construction trades. The construction industry has a long history of overt racial discrimination against Black workers, but anti-discrimination policies have opened the door for more Black workers to enter this industry since the mid-20th century.

Most Black apprentices are in construction



Source: Joint Center analysis of RAPIDS data, U.S. Department of Labor.

The high representation of Black apprentices in construction does not eliminate concerns about ongoing racial exclusion and harassment on the worksite given the history of racism in the industry.¹²



Black men report that they do not receive the informal mentoring on the job site that white men receive and are more likely to be blamed when mistakes are made.¹³ These issues are pronounced for Black women who sit at the intersection of racist and sexist harassment in the construction trades. 14


White workers are the most likely to be hired in higher-wage jobs, such as construction managers and supervisors. Just five percent of construction supervisors are Black, while 90 percent are white.

Lastly, employers continue to leave Black journeymen in lower-wage jobs in the industry, while white workers are the most likely to be hired in higher-wage jobs, such as construction managers and supervisors. Just five percent of construction supervisors are Black, while 90 percent are white. 15

Black registered apprentices are least likely to complete programs

Registered apprenticeships could serve as a path to high-paying careers for Black apprentices, but many Black apprentices are not completing their programs. In FY 2021, Black workers had the lowest completion rate (41 percent) when compared to Hispanic (47 percent), white (48 percent), Native American (48 percent), and Asian and Pacific Islander (49 percent) apprentices.

Completion rates, FY 2021



Completion rate (%) of apprenticeship cohort who completes within one year of expected completion date. Source: Joint Center analysis of RAPIDS data, U.S. Department of Labor.

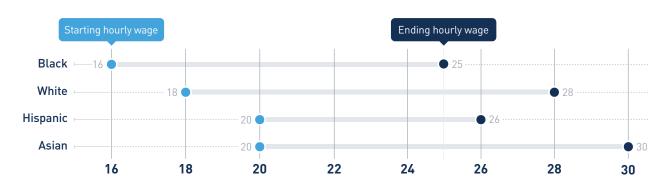
According to the limited research available, barriers to completion in apprenticeships are similar to barriers in other career pathways or training opportunities. For instance, lack of supportive services — such as childcare, transportation, and housing assistance — can lower completion rates for underrepresented groups once they are in a program.¹⁶



Black apprentices have the lowest earnings

Registered apprenticeships can be a great pathway to increase earnings for Black workers. Earnings gains are well-documented¹⁷, and the "earn-while-you-learn" potential of apprenticeships ensures that participants avoid student debt. 18 Black registered apprentices experience an average \$9 per hour earnings gain from the time they start their apprenticeship program to when they finish. However, Black registered apprentices still begin and end their apprenticeship earning the least when compared to white, Hispanic, and Asian apprentices despite across-the-board earnings gains.

Average starting and ending wages for registered apprentices, by race and ethnicity, FY 2021



Starting and ending hourly wages were provided as an average of wages for each racial category. Source: Joint Center analysis of RAPIDS data, U.S. Department of Labor.





CONCLUSION

As policymakers make commitments to expand apprenticeship opportunities, they must consider the inequities illuminated in this brief. Additionally, policymakers should pursue the following:

Establish permanent funding for increasing equity in apprenticeships

Congress should dedicate funding to help states and localities develop new programs to increase the representation of Black workers in traditional and nontraditional apprenticeship occupations. Congress should ensure that this funding is tied to increasing the participation and promotion of Black apprentices and closing the earnings gaps between Black and white apprentices. Organizations that receive public grants and contract funding to expand registered apprenticeship must demonstrate the capacity to meaningfully center equity in their programs even as they strive to meet industry demand.

Eliminate barriers to entry for people with low incomes

Many registered apprenticeships impose barriers to entry for people with low incomes through high costs for tools, equipment, books, supplies, and uniforms, as well as scheduling inflexibility for parents or commuters. Scheduling barriers are especially problematic for individuals on probation and parole or community supervision. Apprenticeships must provide wraparound services and robust supports to cover the costs of childcare, transportation, housing assistance, and more, which will help apprentices complete their programs.

Encourage college credit for apprenticeship training

Apprenticeship programs and colleges should coordinate to allow apprentices to apply apprenticeship hours to degree programs. For those students who do not complete their apprenticeship programs, college credit would expand opportunities for credential attainment. College degrees provide apprentices access to opportunities to move ahead in their careers, such as assuming management responsibilities. Apprenticeship sponsors commonly provide discounts on tuition, scholarships, and other forms of subsidy. These arrangements, together with the built-in "earn-while-you-learn" feature of apprenticeships, could make postsecondary education more affordable and accessible to apprentices.

Develop a national system to track unregistered apprenticeship outcomes

All publicly available data on U.S. apprentices and apprenticeship programs is based on registered apprenticeships through the U.S. Department of Labor. Many nonregistered apprenticeships exist, but no centralized data source tracks them. It is an unknown and unaccountable domain of training that falls outside the scope of nondiscrimination and equity objectives currently required for registration.





ACKNOWLEDGMENTS

This brief was made possible by the support of the Lumina Foundation. The statements made and views expressed are solely the responsibility of the author. We thank Dr. Daniel Kuehn, Will Scott, and Jamar Cagle for their expert input including an external review of early versions of the issue brief.

A special thanks to my colleagues Jessica Fulton and Justin Nalley for their review. Additional thanks to editors Chandra Hayslett, Victoria Johnson, Kendall Easley, Danielle Henry, and Kendra Bozarth, and Vlad Archin, who designed the issue brief.

The Joint Center for Political and Economic Studies, founded in 1970, is a 501(c)(3) nonprofit organization based in Washington, DC. The Joint Center provides compelling and actionable policy solutions to eradicate persistent and evolving barriers to the full freedom of Black people in America. We are the trusted forum for leading experts and scholars to participate in major public policy debates and promote ideas that advance Black communities. We use evidence-based research, analysis, convenings, and strategic communications to support Black communities and a network of allies.

Media Contact

press@jointcenter.org © Copyright 2023 All rights reserved.

Joint Center for Political and Economic Studies

633 Pennsylvania Ave., NW Washington, DC 20004 info@jointcenter.org | www.jointcenter.org @JointCenter



REFERENCES

- 1. Ladd, John. "Celebrating 85 Years of the National Apprenticeship Act." U.S. Department of Labor (2022). "The purpose of the act was 'to formulate and promote the furtherance of labor standards necessary to safeguard the welfare of apprentices.'"; The National Apprenticeship Act is also known as the Fitzgerald Act of 1937.
- **2.** Hill, Herbert. "Racial Discrimination in the Nation's Apprenticeship Training Programs." *Phylon* (1960–) 23, no. 3 (1962): 215–24, 10,2307/273799.
- **3.** Glover, Robert W., and Cihan Bilginsoy. "Registered apprenticeship training in the US construction industry." Education+ Training 47, no. 4/5 (2005): 337-349. "Integration of racial/ethnic minorities and women into skilled workforce and apprenticeship, especially in higher-wage trades, became a public policy issue in the 1960s and 1970s."; Marshall, F. Ray and Vernon M. Briggs. *The Negro and Apprenticeship*. Baltimore: Johns Hopkins Press, 1967.
- 4. Title VII of the Civil Rights Act of 1964 states that "it shall be an unlawful employment practice for any employer, labor organization, or joint labor-management committee controlling apprenticeship or other training or retraining, including on-the-job training programs to discriminate against any individual because of his race, color, religion, sex, or national origin in admission to, or employment in, any program established to provide apprenticeship or other training."
- 5. U.S. Department of Labor. "US Department of Labor awards \$121m in Apprenticeship Building America grants to expand, diversify, modernize registered apprenticeship programs." "The Apprenticeship Building America grants will develop new pathways to good-quality jobs and provide America's workers with opportunities to access and succeed in those pathways; and the intentional focus on equity partnerships and pre-apprenticeship activities will create opportunities for underrepresented and underserved communities."
- **6.** Evans, Megan. "The Bipartisan Infrastructure Law: What state advocates need to know to influence implementation of transportation dollars to meet community skills needs." National Skills Coalition (2022). "Eligible costs include state or community-based programs that target apprenticeship and training programs to women, people of color, and other populations of workers who have historically been excluded from infrastructure industries."
- 7. The data used in this analysis was obtained from the U.S. Department of Labor's RAPIDS database that is limited to apprentices and programs that are registered in the 42 states covered by RAPIDS data.
- **8.** Strauss, George, and Sidney Ingerman. "Public policy and discrimination in apprenticeship." *Hastings LJ* 16 (1964): 285. "According to the 1960 census, only 3.3 per cent of all apprentices are Negro, while in the two largest and often considered the most progressive states in the Union, California and New York, the percentage falls to 1.9 and 2.0 respectively."
- 9. Joint Center analysis of Occupational Employment Statistics data, Bureau of Labor Statistics, 2020.
- **10.** Blair, Hunter, David Cooper, Julia Wolfe, and Jaimie Worker. "Preempting progress: State interference in local policymaking prevents people of color, women, and low-income workers from making ends meet in the South." Economic Policy Institute, 2020.
- 11. Zessoules, Daniella and Olugbenga Ajilore. "Wage Gaps and Outcomes in Apprenticeship Programs: The Effects of Gender, Race, and Region." Washington: Center for American Progress (2018). "Those completing apprenticeship programs in the West earn more than apprentices in all other regions, with median exit hourly wages at \$33.24. Those in the South, on the other hand, earn median exit hourly wages of \$21.31. In other words, those completing a program in the South face a wage penalty, earning 64 cents for every dollar those in the West make."



- 12. Paap, Kris. "How Good Men of the Union Justify Inequality." *Labor Studies Journal* 33, no. 4 (2008): 371–92. 10.1177/0160449x08322773. "Although the construction industry does offer many well-paying, desirable occupations, it is not an industry seen as being accessible to all. On the contrary, this industry is generally regarded as hostile to women and has often created union and industry rules to exclude women, people of color, and immigrants."
- **13.** Ibid.
- 14. Hunte, Roberta. "Black women and race and gender tensions in the trades." *Peace Review* 28, no. 4 (2016): 436-443; Bridges, Donna, Elizabeth Wulff, Larissa Bamberry, Branka Krivokapic-Skoko, and Stacey Jenkins. "Negotiating gender in the male-dominated skilled trades: A systematic literature review." *Construction Management and Economics* 38, no. 10 (2020): 894-916.
- 15. U.S. Bureau of Labor Statistics. "Employed persons by detailed occupation, sex, race, and Hispanic or Latino ethnicity"
- 16. Sattar, Samina, Jacqueline Kauff, Daniel Kuehn, Veronica Sotelo Munoz, Amanda Reiter, and Kristin Wolff. "State Experiences Expanding Registered Apprenticeship: Findings from a Federal Grant Program." Mathematica Policy Research, 2020. "Generally, states reported a needfor supportive services that address the barriers target groups may face, including transportation, child care, and the cost of work-related tools."
- 17. Reed, Debbie, Albert Yung-Hsu Liu, Rebecca Kleinman, Annalisa Mastri, Davin Reed, Samina Sattar, and Jessica Ziegler. "An effectiveness assessment and cost-benefit analysis of registered apprenticeship in 10 states." Mathematica Policy Research, 2012.
- 18. Chediak, Alex. Beating the College Debt Trap: Getting a Degree Without Going Broke. Zondervan, 2015.

